

# HR ANALYTICS DASHBOARD

Education

(All)

Employee Count

1,470

Attrition Count

237

Attrition Rate

16.12%

Active Employees

1,233

Avg. Age

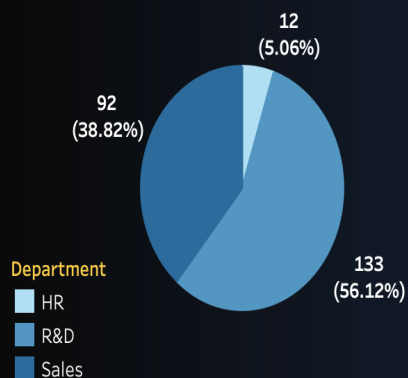
37

Attrition by Gender

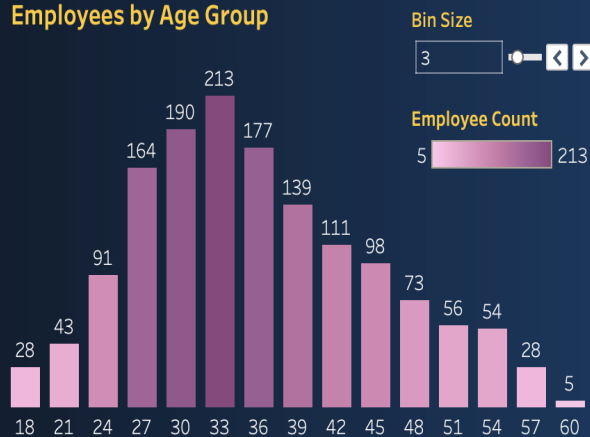
Female 87

Male 150

## Department wise Attrition



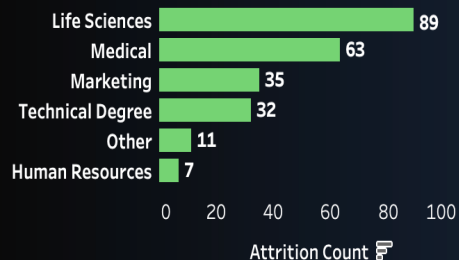
## Employees by Age Group



## Job Satisfaction

Job Role	Job Satisfaction				Grand To..
	1	2	3	4	
Healthcare Rep..	26	19	43	43	131
Human Resour..	10	16	13	13	52
Laboratory Tec..	56	48	75	80	259
Manager	21	21	27	33	102
Manufacturing ..	26	32	49	38	145
Research Direc..	15	16	27	22	80
Research Scien..	54	53	90	95	292
Sales Executive	69	54	91	112	326
Sales Represen..	12	21	27	23	83
Grand Total	289	280	442	459	1,470

## Education Field wise Attrition



## Attrition Rate by gender for age groups

