

Overall Employees

1401

Sum of Employee Count

Attrition Count

226

Sum of Attrition Count

Attrition Count

16.13%

Attrition Ratio

Active Employees

1175

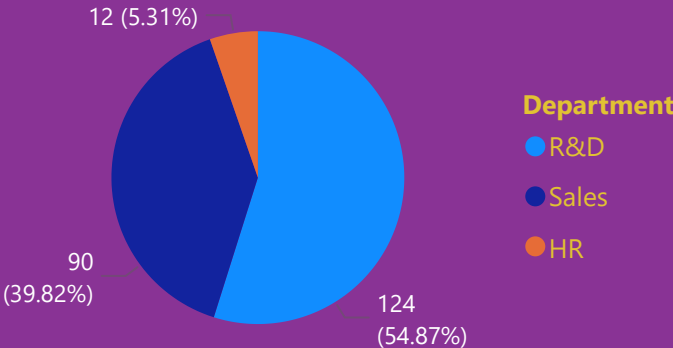
Active Employees

Active Employees

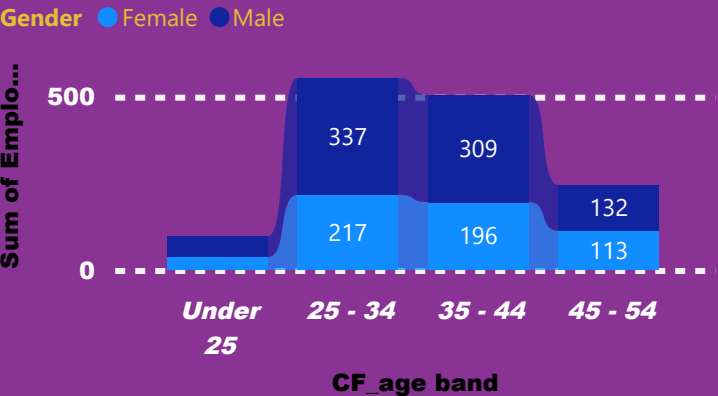
36

Average of Age

Department wise Attrition



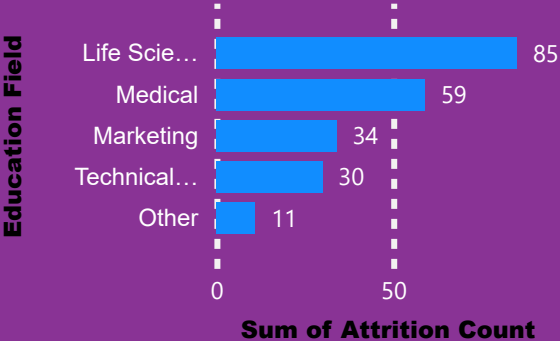
No. of Employee by Age Group



Job Satisfaction Rating

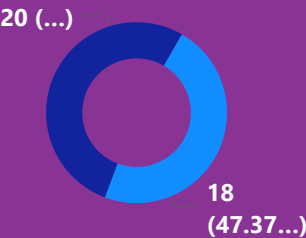
Job Role	1	2	3	4	Total
Healthcare Representative	26	16	39	39	120
Human Resources	10	16	12	13	51
Laboratory Technician	55	48	74	77	254
Manager	16	17	25	27	85
Manufacturing Director	25	30	49	35	139
Research Director	13	14	26	21	74
Total	273	266	426	436	1401

Education Field wise Attrition

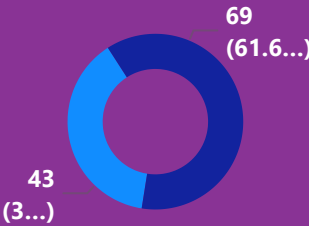


Attrition Rate by Gender for Different Age Groups


Under 25



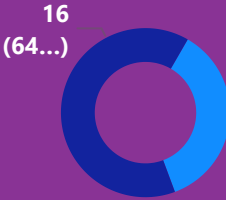
25 - 34



35 - 44



45 - 54



All Groups

