

ROAD ACCIDENT ANALYSIS

Total CY Casualties

196K

-11.89%

Total CY Accidents

144K

-11.70%

CY Fatal Casualties

3K

-33.29%

CY Serious Casualties

27K

-16.18%

CY Slight Casualties

166K

-10.65%

Agricultural

399

Bike

15579

Bus

6573

Car

155804

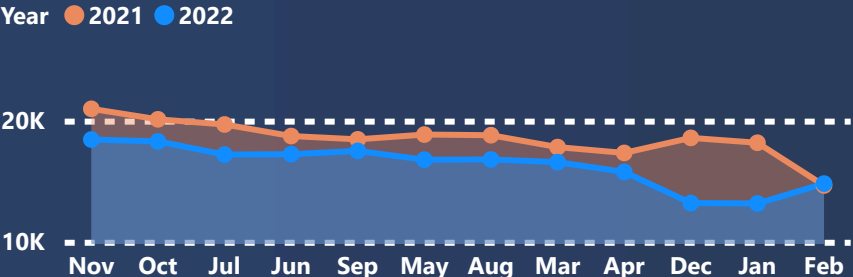
Others

1477

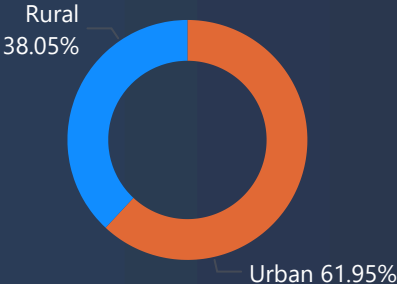
Van

15905

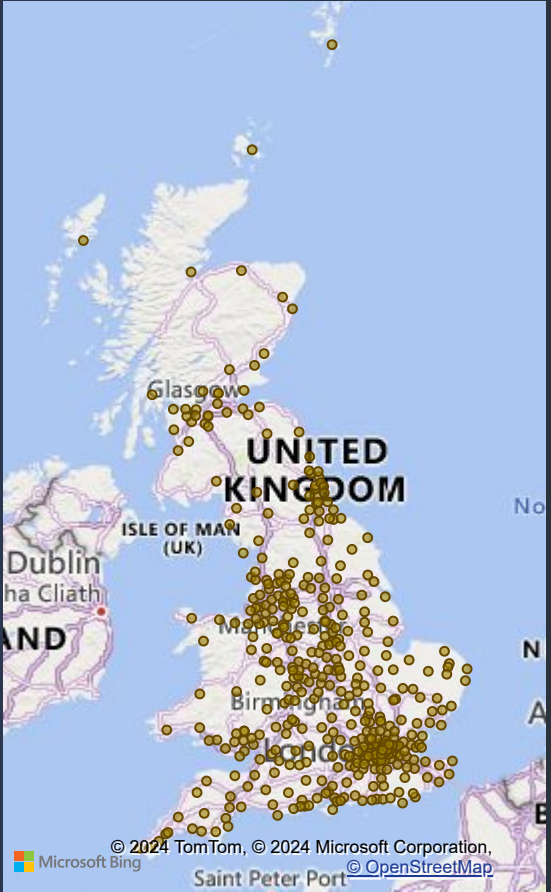
CY Casualties VS PY Casualties Monthly Trends



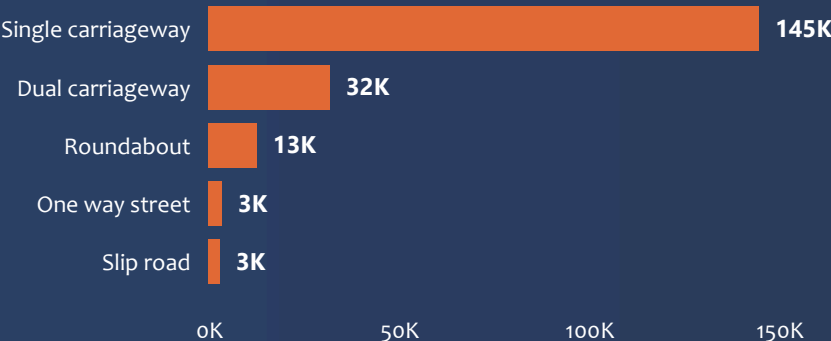
Casualties by Urban/Rural



Casualties by Location



Casualties by Road_Type



Casualties by Light Condition

