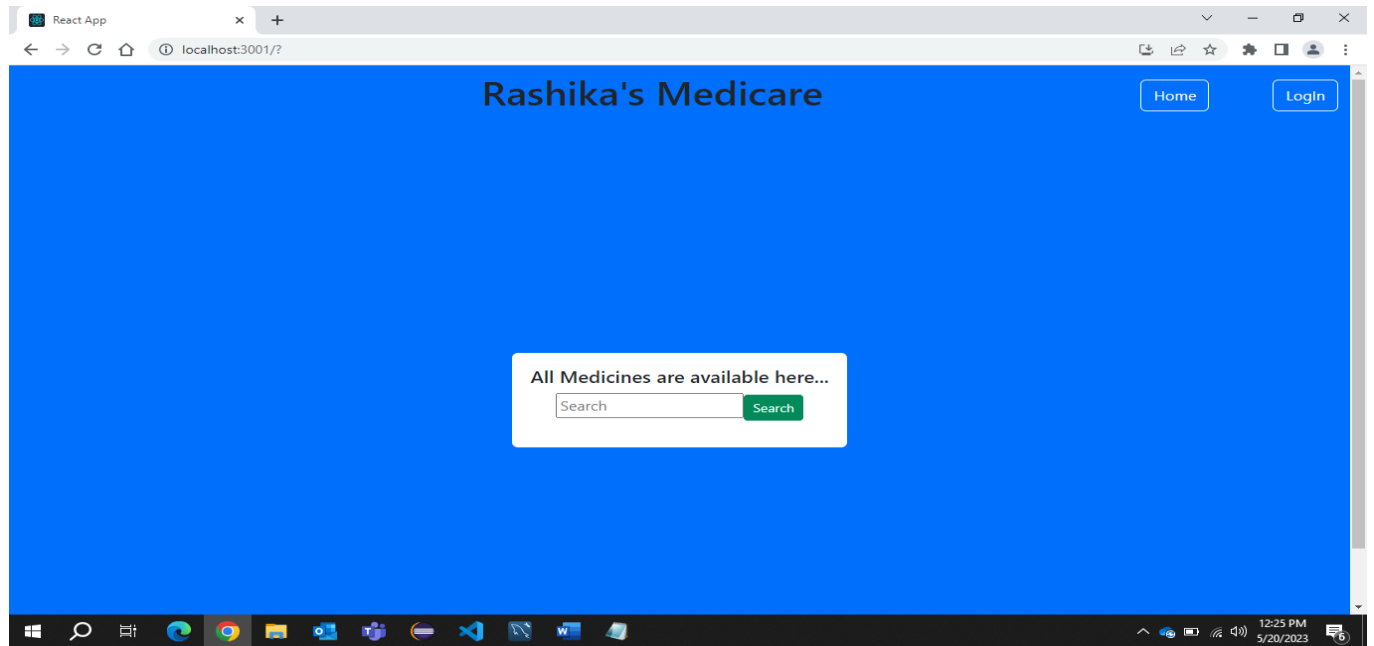
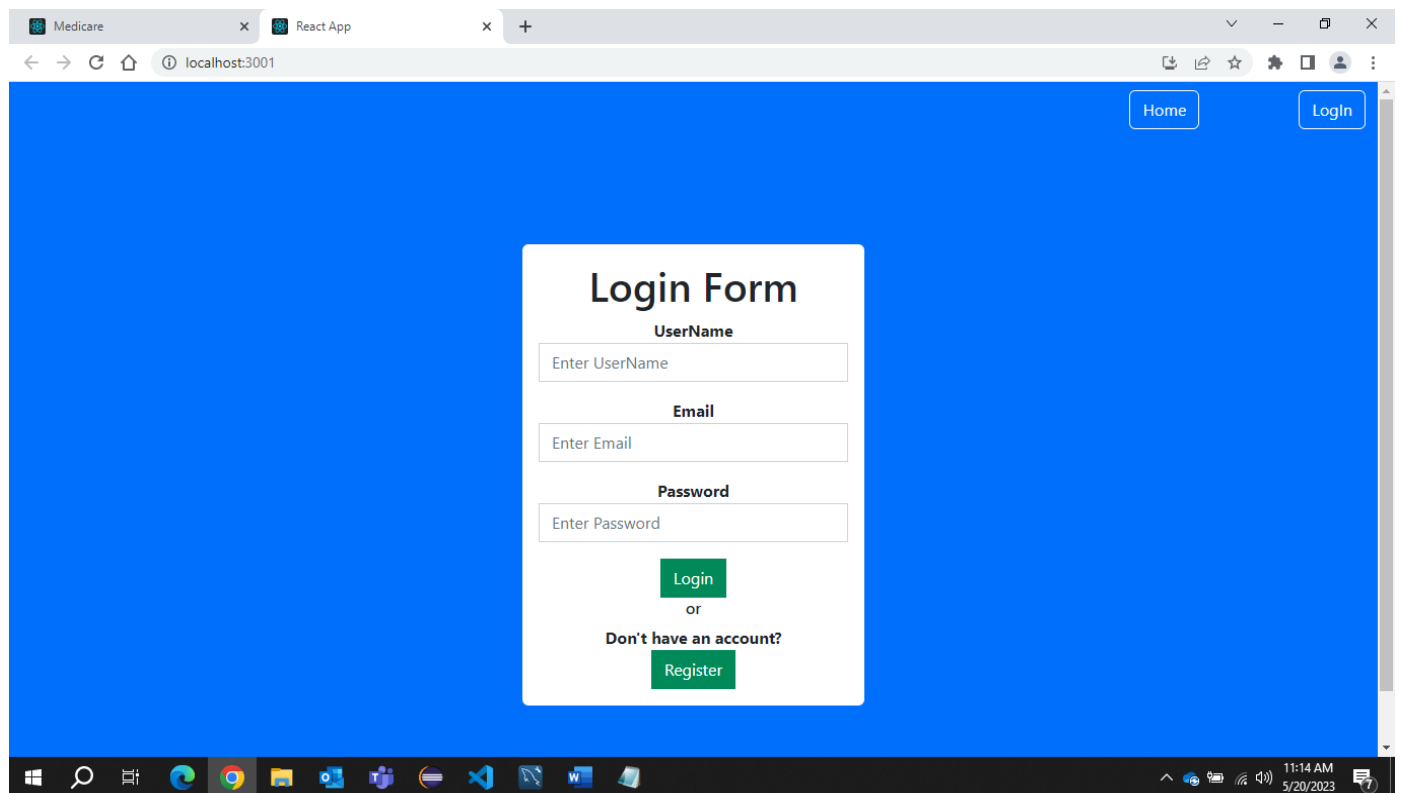


# Output Screenshots

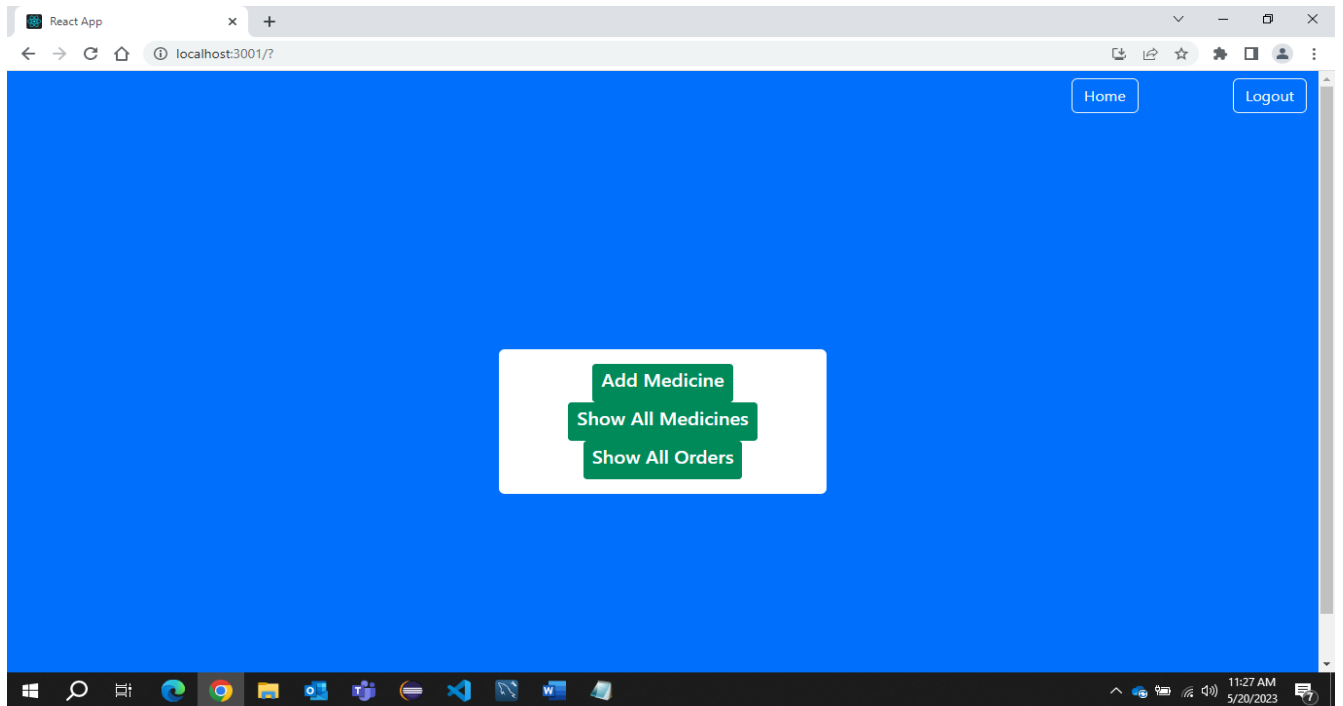
## Home Page:



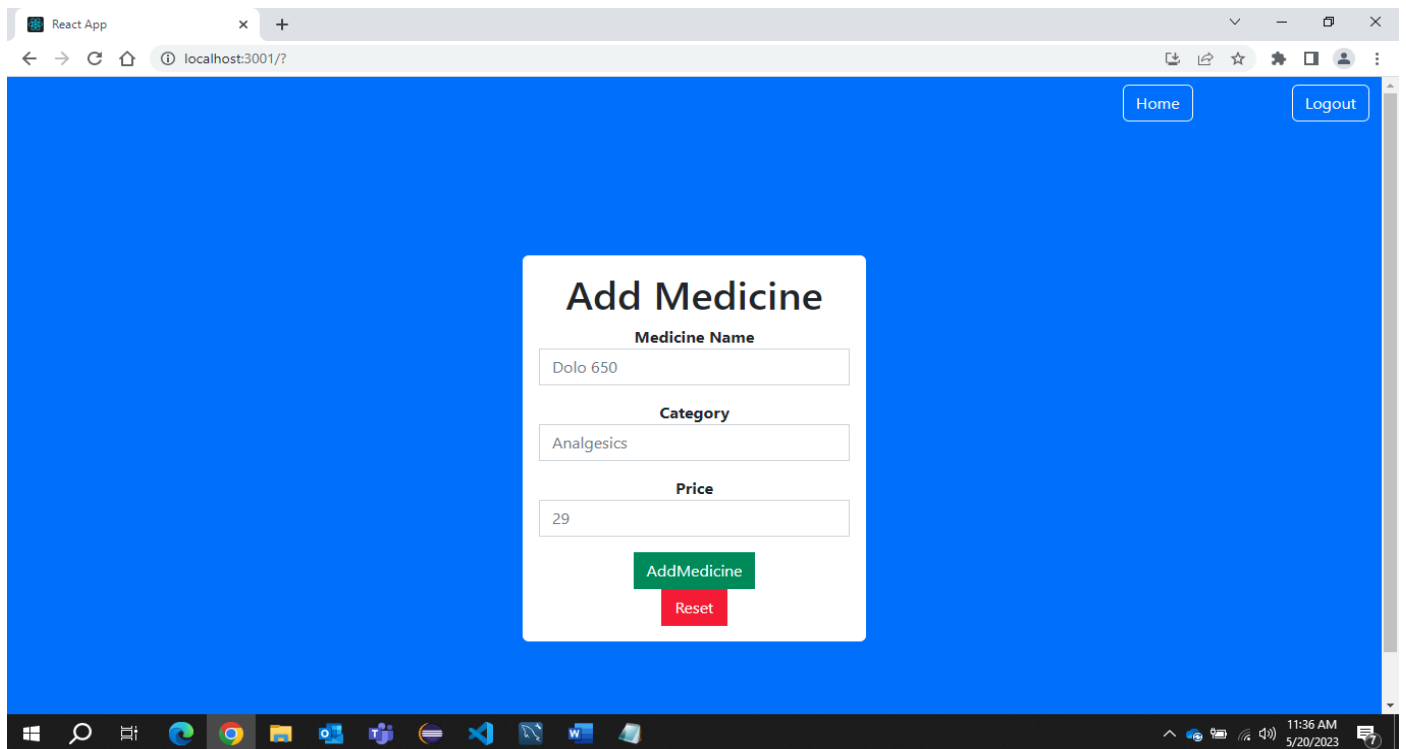
## Admin LogIn Portal:

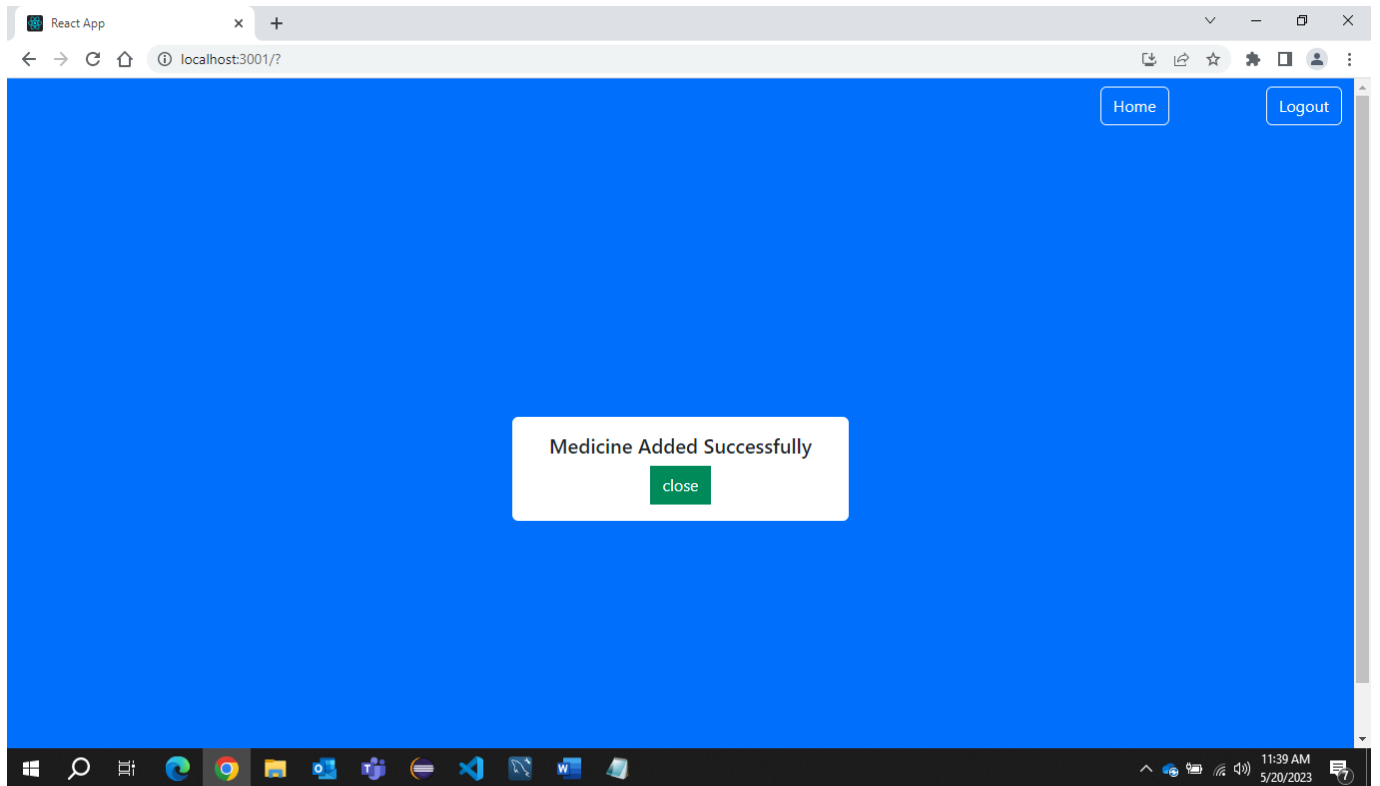


## Admin Dashboard:



## On clicking Add Medicine:





**Click on Show All Medicines:**

Medicare

How To Create a Login Form

Create Simple Website with React

React App

localhost:3001

AllMedicines

Filter By

Sort By

Search

Search

Home

Logout

ID	Medicine Name	Category	Price	Action	
1	Dolo 650	Analgesics	29	Update	Delete
2	Azithral 500	Anti Infectives	117	Update	Delete
3	Aciloc 150	Gastro Intestinal	40	Update	Delete
4	Crocina Advance 650	Analgesics	34	Update	Delete
5	Hepthral	Gastro Intestinal	946	Update	Delete
6	Cardivas 3.125	Anti Hypertensives	43	Update	Delete
7	Rapilif-D 8	Urology	390	Update	Delete
8	Captopril	Anti Hypertensives	89	Update	Delete
9	Darifenacin	Urology	490	Update	Delete

10:51 AM

5/20/2023

## Click on Sort By:

The screenshot shows a web browser window with the URL `localhost:3001`. The application has a blue header with the text "AllMedicines". Below the header, there is a navigation bar with a "Filter By" dropdown menu, a "Price:Low to High" dropdown menu, a search input field with a "Search" button, and "Home" and "Logout" buttons. The main content area displays a table of medicines. The table has five columns: "ID", "Medicine Name", "Category", "Price", and "Action". The "Action" column contains "Update" and "Delete" buttons for each medicine. The medicines are sorted by price in ascending order.

ID	Medicine Name	Category	Price	Action
1	Dolo 650	Analgesics	29	<button>Update</button> <button>Delete</button>
2	Azithral 500	Anti Infectives	117	<button>Update</button> <button>Delete</button>
3	Aciloc 150	Gastro Intestinal	40	<button>Update</button> <button>Delete</button>
4	Crocin Advance 650	Analgesics	34	<button>Update</button> <button>Delete</button>
5	Hepthral	Gastro Intestinal	946	<button>Update</button> <button>Delete</button>
6	Cardivas 3.125	Anti Hypertensives	43	<button>Update</button> <button>Delete</button>
7	Rapilif-D 8	Urology	390	<button>Update</button> <button>Delete</button>
8	Captopril	Anti Hypertensives	89	<button>Update</button> <button>Delete</button>
9	Darifenacin	Urology	490	<button>Update</button> <button>Delete</button>

## On clicking Sort By Price: Low to High:

The screenshot shows the same web application after clicking the "Sort By" dropdown menu. The dropdown menu is now open, showing "Price:Low to High" as the selected option. The table of medicines is still displayed, but the order of the rows has changed to reflect the sorting. The medicines are now sorted by price in ascending order.

ID	Medicine Name	Category	Price	Action
1	Dolo 650	Analgesics	29	<button>Update</button> <button>Delete</button>
4	Crocin Advance 650	Analgesics	34	<button>Update</button> <button>Delete</button>
3	Aciloc 150	Gastro Intestinal	40	<button>Update</button> <button>Delete</button>
6	Cardivas 3.125	Anti Hypertensives	43	<button>Update</button> <button>Delete</button>
8	Captopril	Anti Hypertensives	89	<button>Update</button> <button>Delete</button>
2	Azithral 500	Anti Infectives	117	<button>Update</button> <button>Delete</button>
7	Rapilif-D 8	Urology	390	<button>Update</button> <button>Delete</button>
9	Darifenacin	Urology	490	<button>Update</button> <button>Delete</button>
5	Hepthral	Gastro Intestinal	946	<button>Update</button> <button>Delete</button>

## Click On Filter By:

The screenshot shows a web browser window with the URL `localhost:3001/?`. The application header is blue with the text "Rashika's Medicare" and buttons for "Home" and "Logout". Below the header, there is a navigation bar with the text "AllMedicines", a dropdown menu set to "Analgesics", a search input field, a green "Search" button, and a "Sort By" dropdown menu. The main content area displays a table with 10 rows of medicine data. Each row has columns for ID, Medicine Name, Category, Price, and Action. The Action column contains "Update" and "Delete" buttons for each medicine.

ID	Medicine Name	Category	Price	Action
1	Dolo 650	Analgesics	29	<button>Update</button> <button>Delete</button>
4	Crocin Advance 650	Analgesics	34	<button>Update</button> <button>Delete</button>
3	Aciloc 150	Gastro Intestinal	40	<button>Update</button> <button>Delete</button>
6	Cardivas 3.125	Anti Hypertensives	43	<button>Update</button> <button>Delete</button>
8	Captopril	Anti Hypertensives	89	<button>Update</button> <button>Delete</button>
2	Azithral 500	Anti Infectives	117	<button>Update</button> <button>Delete</button>
7	Rapilif-D 8	Urology	390	<button>Update</button> <button>Delete</button>
9	Darifenacin	Urology	490	<button>Update</button> <button>Delete</button>
5	Hepthral	Gastro Intestinal	946	<button>Update</button> <button>Delete</button>

## On Clicking Filter By:Analgesics:

The screenshot shows the same web browser window, but the application state has changed. The "Sort By" dropdown menu is now set to "Price:Low to High". The table now only displays 2 rows of medicine data, filtered by the selected category and sort order.

ID	Medicine Name	Category	Price	Action
1	Dolo 650	Analgesics	29	<button>Update</button> <button>Delete</button>
2	Azithral 500	Anti Infectives	117	<button>Update</button> <button>Delete</button>

## On clicking Update on selected medicines and updating price:

AllMedicines

Filter By

Sort By

Search

Search

Home

Logout

ID	Medicine Name	Category	Price	Action	
1	Dolo 650	Analgesics	29	Update	Delete
2	Azithral 500	Anti Infectives	117	Update	Delete
3	Aciloc 150	Gastro Intestinal	40	Update	Delete
4	Crocina Advance 650	Analgesics	34	Update	Delete
5	Hepthral	Gastro Intestinal	946	Update	Delete
6	Cardivas 3.125	Anti Hypertensives	43	Update	Delete
7	Rapilif-D 8	Urology	390	Update	Delete
8	Captopril	Anti Hypertensives	89	Update	Delete
9	Darifenacin	Urology	490	Update	Delete

React App

localhost:3001/?

Home

Logout

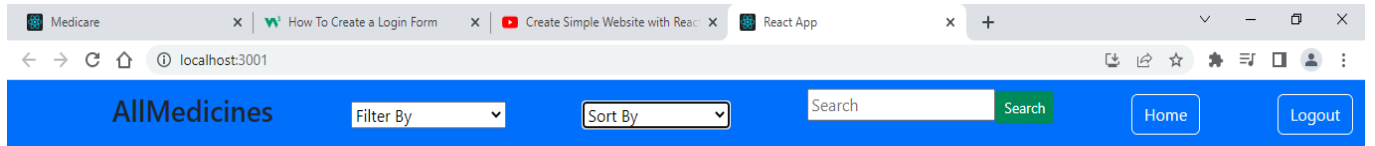
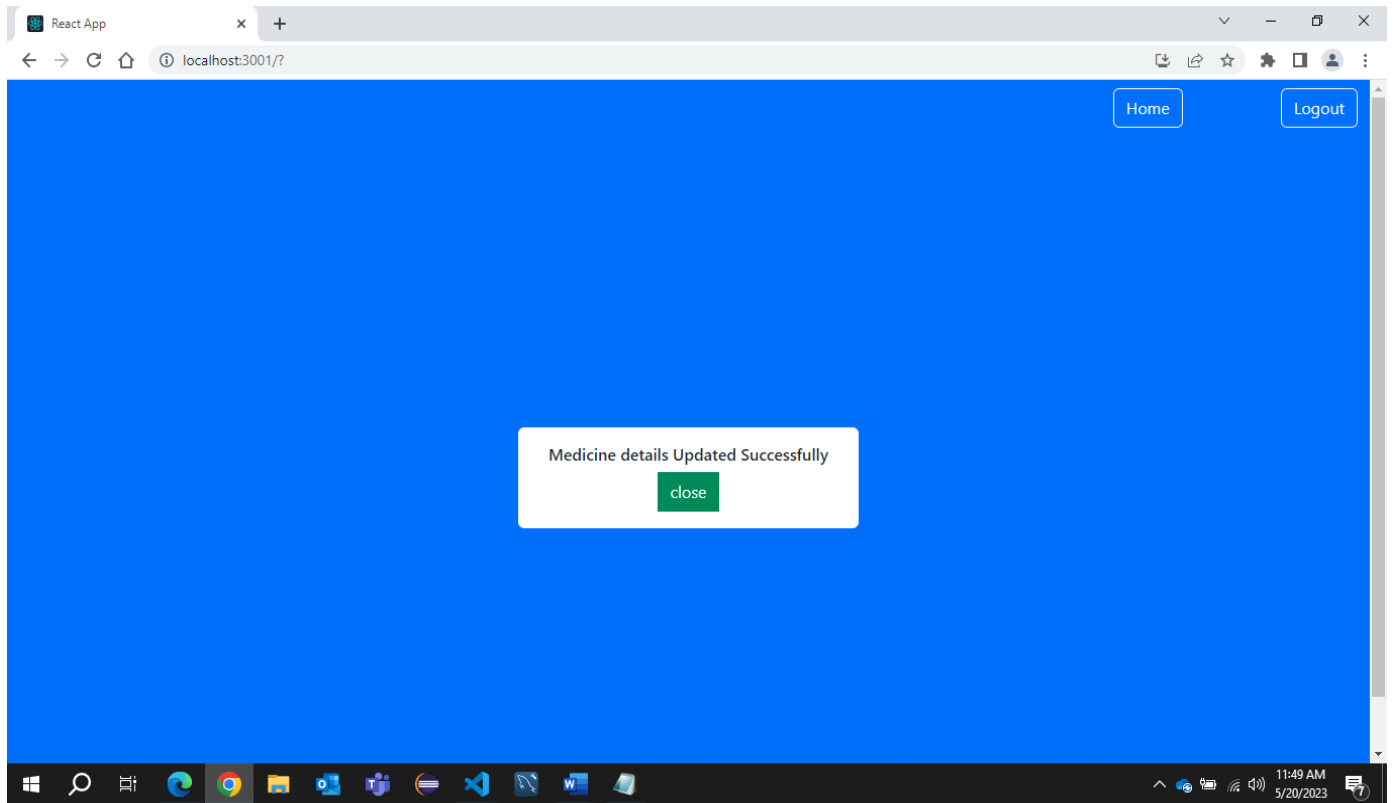
### Update Medicine

**Medicine Name**  
Paracetamol

**Category**  
Analgesics

**Price**  
29

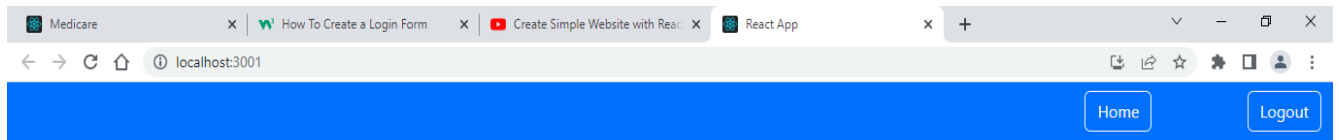
UpdateMedicine



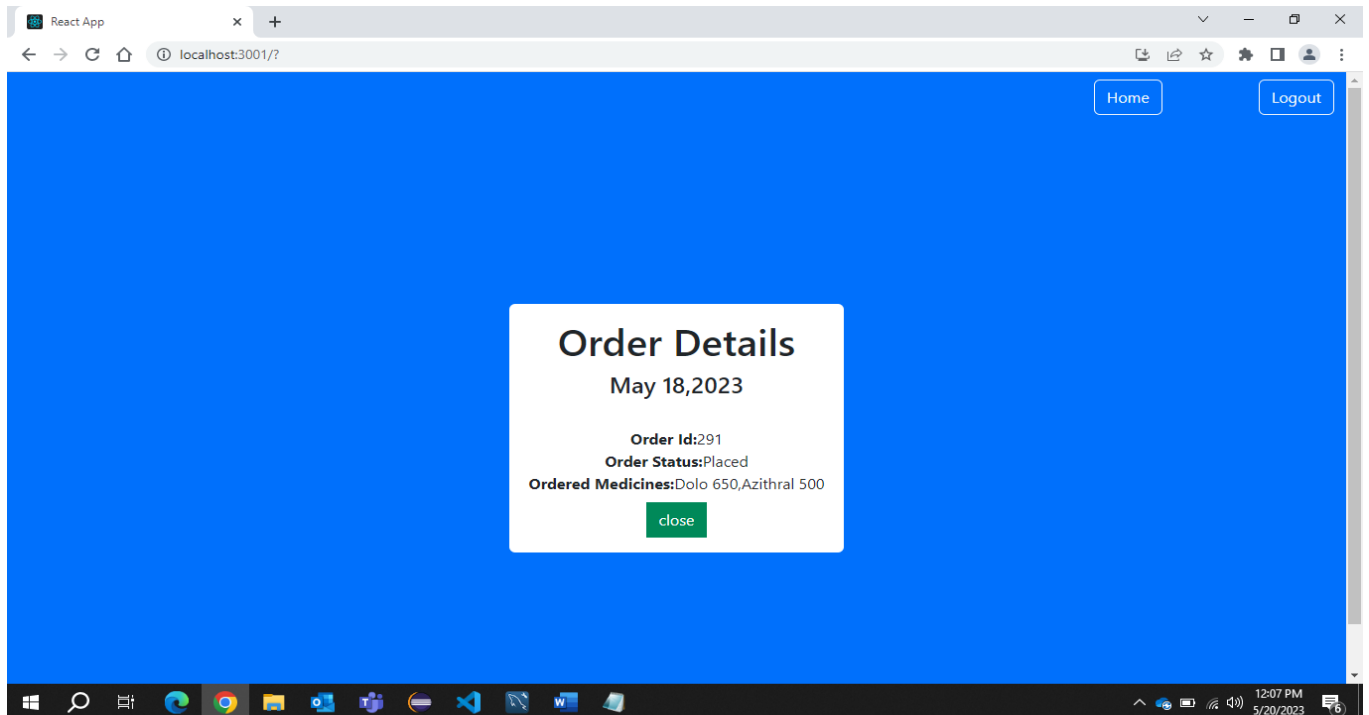
ID	Medicine Name	Category	Price	Action	
1	Paracetamol	Analgesics	29	Update	Delete
2	Azithral 500	Anti Infectives	117	Update	Delete
3	Aciloc 150	Gastro Intestinal	40	Update	Delete
4	Crocin Advance 650	Analgesics	34	Update	Delete
5	Hepthral	Gastro Intestinal	946	Update	Delete
6	Cardivas 3.125	Anti Hypertensives	43	Update	Delete
7	Rapilif-D 8	Urology	390	Update	Delete
8	Captopril	Anti Hypertensives	89	Update	Delete
9	Darifenacin	Urology	490	Update	Delete



## Click On Show All Orders:

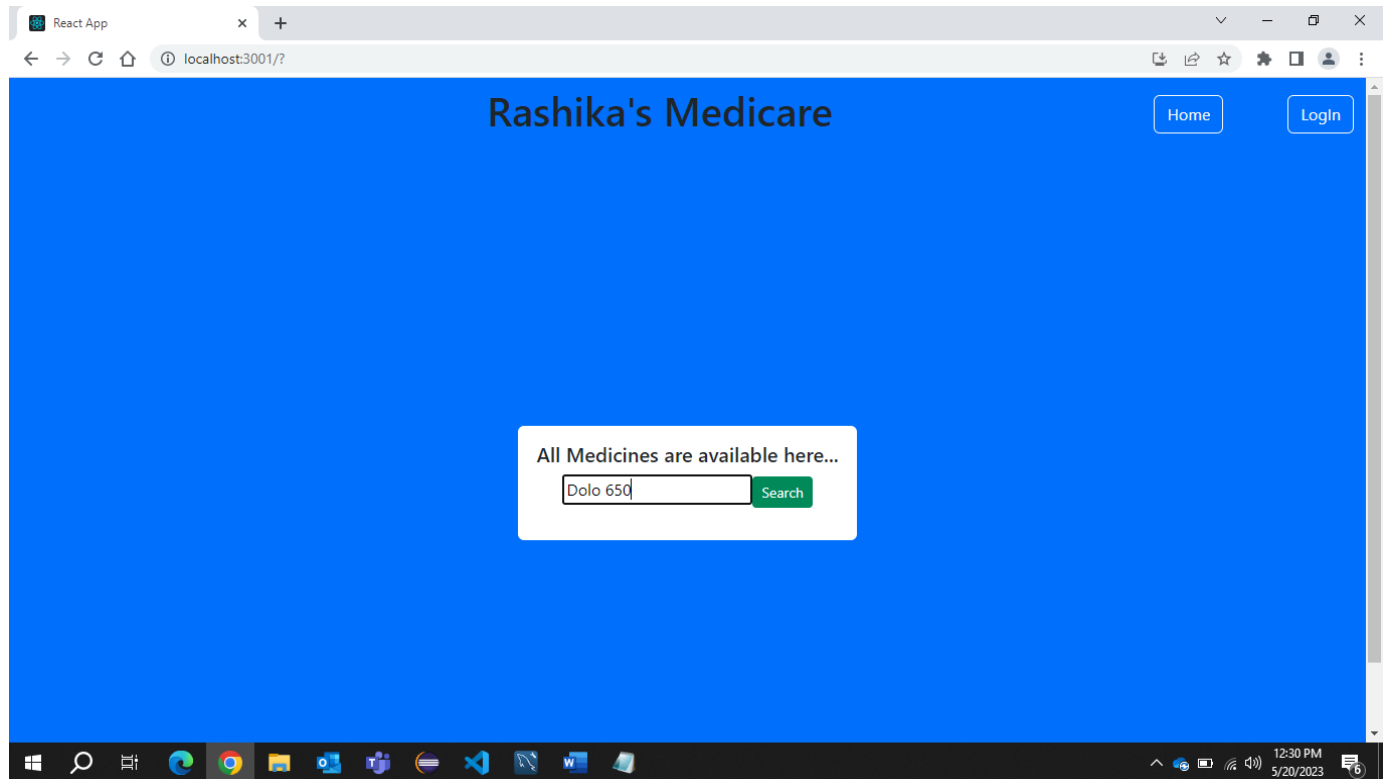


## Click on Show Order:

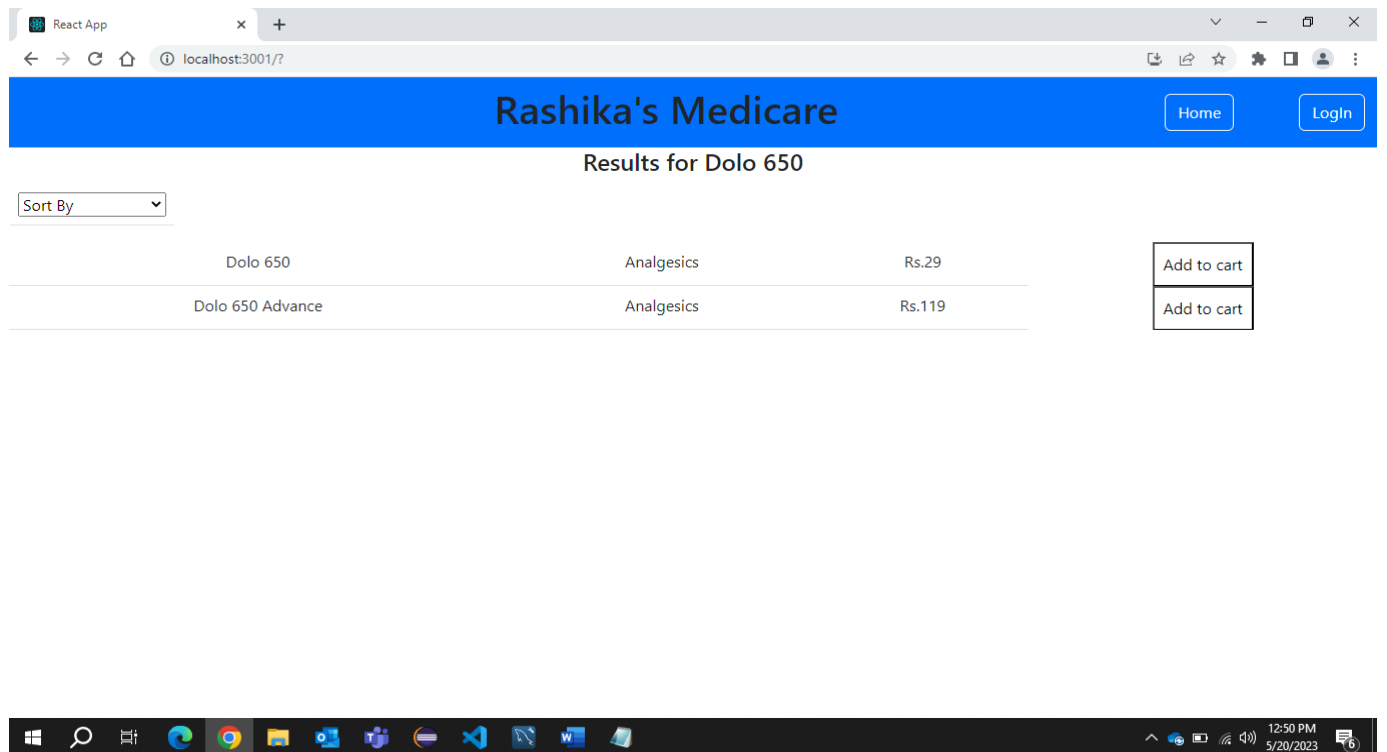




Click On Home, You can search medicines here



Click on Search:



## On clicking Sort By price low to high:

The screenshot shows a web browser window with the title 'React App' and the address bar displaying 'localhost:3001/'. The page has a blue header with the text 'Rashika's Medicare' and two buttons: 'Home' and 'Login'. Below the header, the text 'Results for Dolo 650' is displayed. A dropdown menu shows 'Price:Low to High'. Below this, there is a table with two rows of product information. To the right of the table, there are two 'Add to cart' buttons.

Product Name	Category	Price
Dolo 650	Analgesics	Rs.29
Dolo 650 Advance	Analgesics	Rs.119

## Registration Portal:

The screenshot shows a web browser window with the title 'React App' and the address bar displaying 'localhost:3001/'. The page has a blue header with the text 'Rashika's Medicare' and two buttons: 'Home' and 'Login'. Below the header, there is a registration form with the title 'Registration Form'. The form contains five input fields: 'First Name', 'Last Name', 'Contact Number', 'Email', and 'Password'. Below the input fields, there is a green 'Register' button. Below the 'Register' button, there is the text 'or' and a link 'Already have an account? Login'.

**Registration Form**

**First Name**  
Enter FirstName

**Last Name**  
Enter LastName

**Contact Number**  
Enter UserName

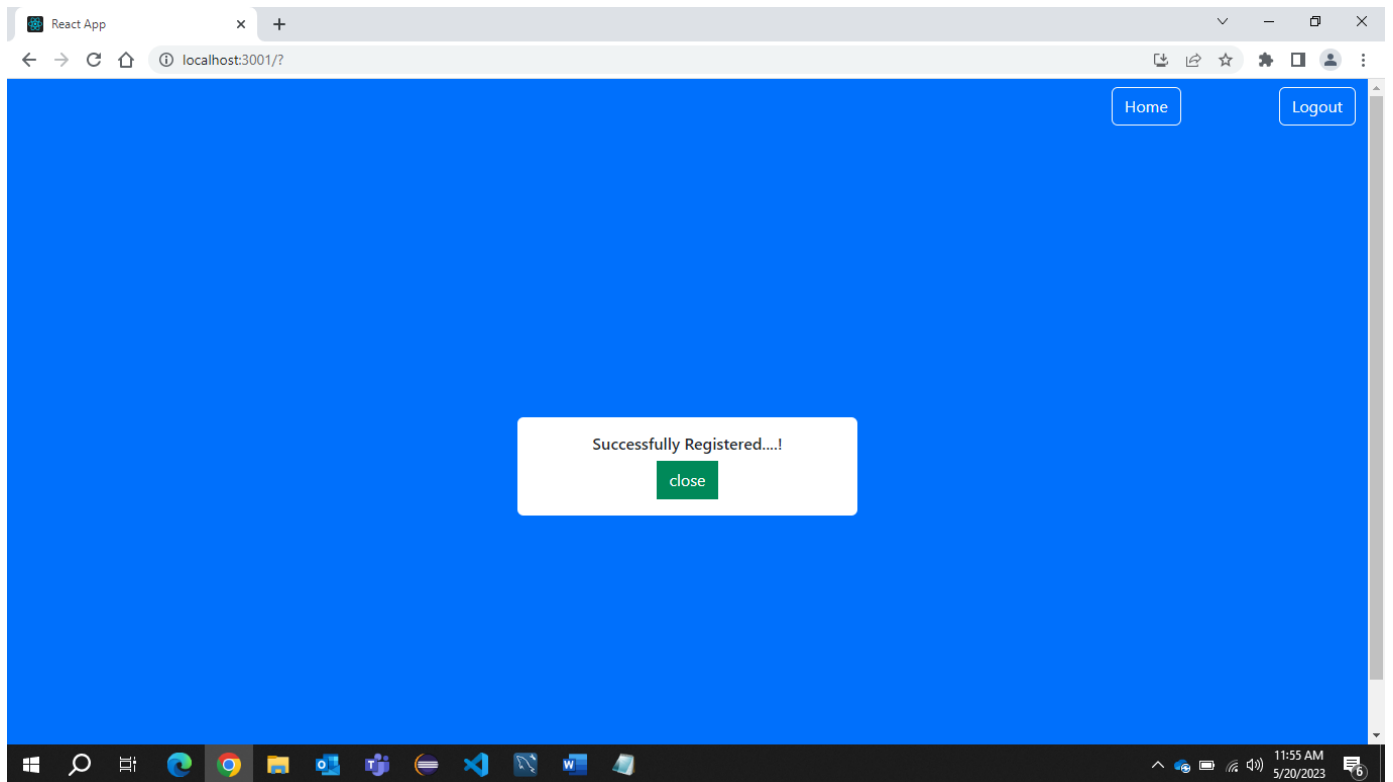
**Email**  
Enter Email

**Password**  
Enter Password

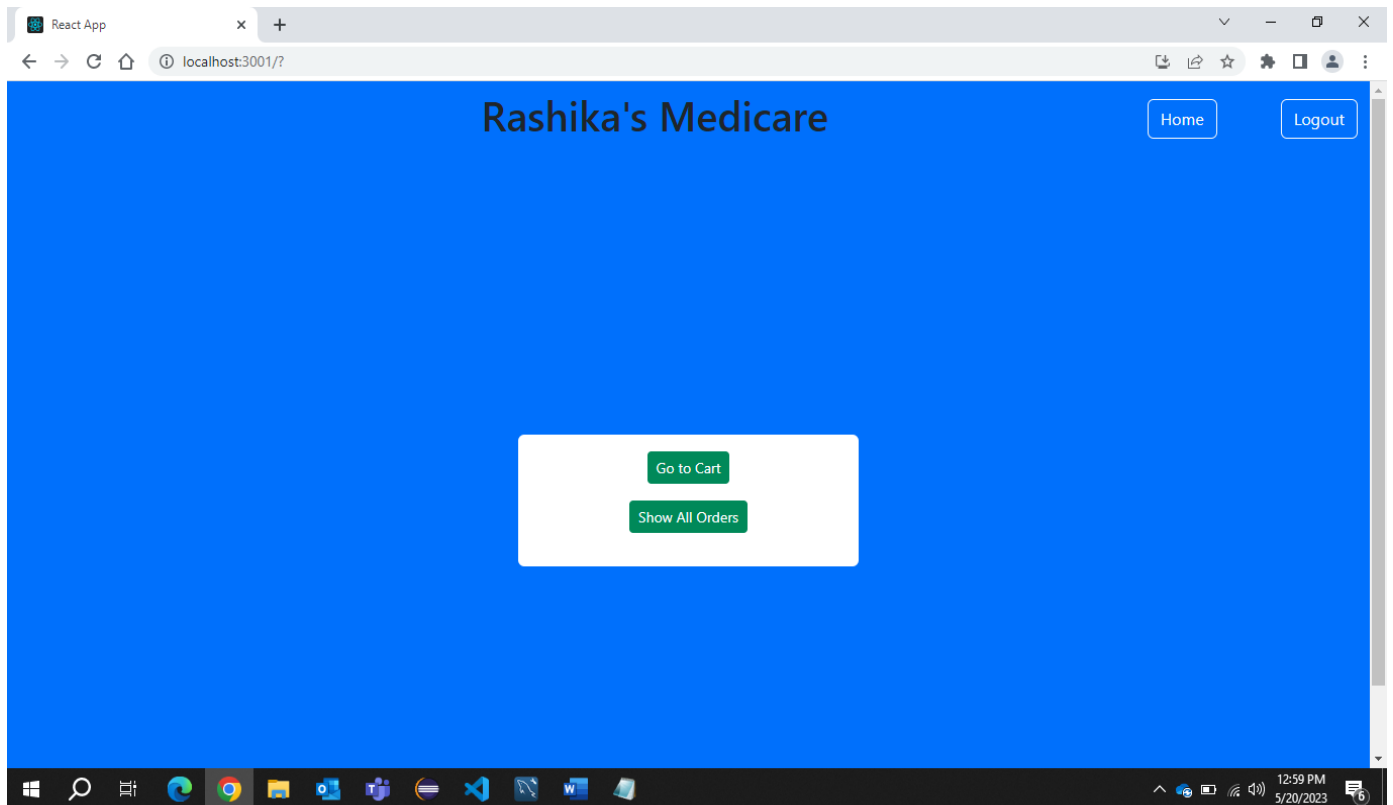
**Register**

or

Already have an account? [Login](#)



## User Dashboard:



## Click On Go to cart:

React App x +

localhost:3001/?

# Rashika's Medicare

Home Login

Results for Dolo 650

Price:Low to High ▾

Dolo 650	Analgesics	Rs.29	Add to cart
Dolo 650 Advance	Analgesics	Rs.119	Add to cart

Windows taskbar: 12:52 PM 5/20/2023

## Clicking on add to card:

React App x +

localhost:3001/?

# Rashika's Medicare

Home Logout

Medicine Name	Category	Price	Action
Dolo 650	Analgesics	29	Delete
Dolo 650 Advance	Analgesics	119	Delete

Proceed to Pay

Windows taskbar: 1:11 PM 5/20/2023

Click on Proceed to pay:

The screenshot shows a web browser window with the title 'React App' and the address bar displaying 'localhost:3001/'. The page has a blue background with the text 'Rashika's Medicare' at the top center. In the top right corner, there are two buttons: 'Home' and 'Logout'. In the center of the page, there is a white box titled 'Order details'. Inside this box, there are three input fields: 'UserName' with the value 'Rashika', 'Shipping Address' with the value 'Uppugadda Street,Vemulawada', and 'Contact Number' with the value '9876543210'. Below these fields is a green button labeled 'Pay Now'. The Windows taskbar is visible at the bottom of the screen, showing various application icons and the system clock indicating 1:21 PM on 5/20/2023.

Rashika's Medicare

Home Logout

Order details

UserName

Rashika

Shipping Address

Uppugadda Street,Vemulawada

Contact Number

9876543210

Pay Now

Click On Pay Now:

The screenshot shows the same web browser window as before, but the 'Order details' form has been updated. The 'Card Name' field now contains 'Rashika', the 'Card Number' field contains '5678901328943', and the 'CVV Number' field contains four asterisks '\*\*\*\*'. Below these fields, there are two buttons: a green 'Make Payment' button and a red 'close' button. The rest of the page, including the 'Rashika's Medicare' header and the 'Home' and 'Logout' buttons, remains the same. The Windows taskbar at the bottom shows the system clock indicating 1:26 PM on 5/20/2023.

Rashika's Medicare

Home Logout

Order details

Card Name

Rashika

Card Number

5678901328943

CVV Number

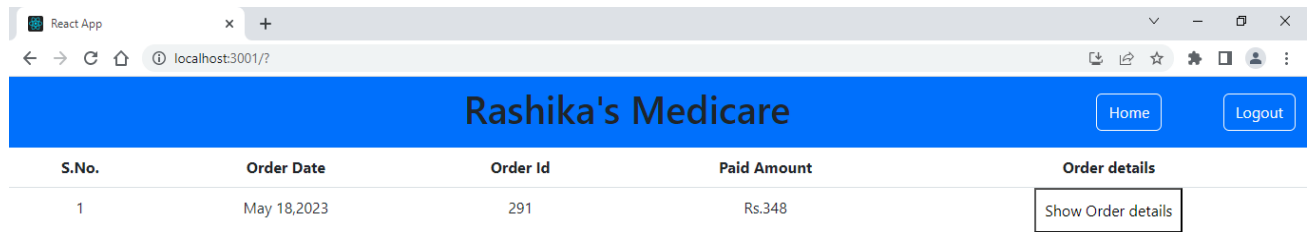
\*\*\*\*

Make Payment

close

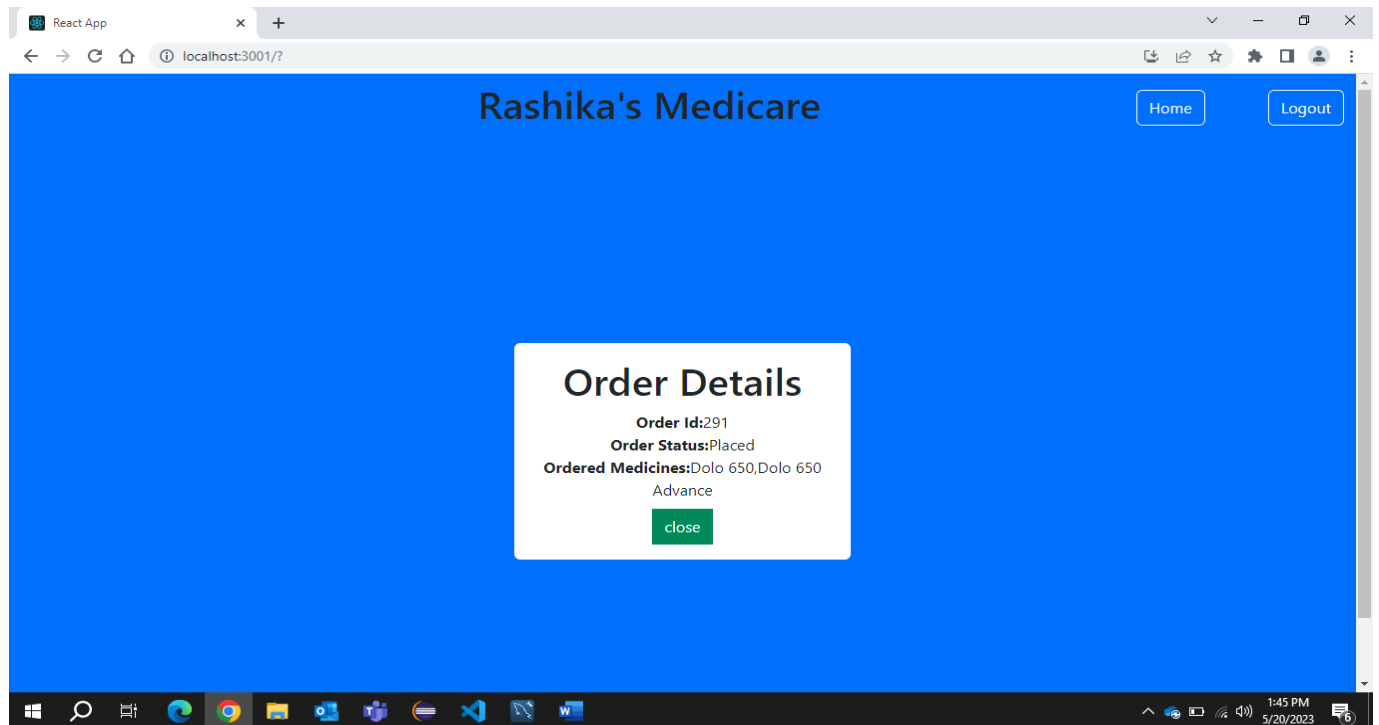
**Click on Make Payment**

**Goto Home and Click on Show All Orders:**



S.No.	Order Date	Order Id	Paid Amount	Order details
1	May 18, 2023	291	Rs.348	Show Order details

**Click on Show Order details:**



**Rashika's Medicare**

Home Logout

### Order Details

Order Id: 291

Order Status: Placed

Ordered Medicines: Dolo 650, Dolo 650 Advance

close

