



68.33K

No of Transactions

40.22K

No of Customers

336K

Total Quantity

Clear all slicers

year



- ☐ 2017  
☐ 2018

Store\_ID

- ☐ Store 1  
☐ Store 10  
☐ Store 11  
☐ Store 12  
☐ Store 13  
☐ Store 14  
☐ Store 15

Weekday



- ☐ Wednesday  
☐ Tuesday  
☐ Thursday  
☐ Sunday  
☐ Saturday  
☐ Monday  
☐ Friday

3.84M

Sum of Dep1Amount

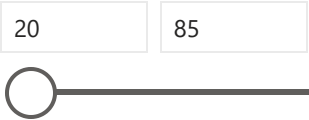
668.42K

Total Discount

11.51M

Total Sales

Age



Gender

- ☐ F  
☐ M

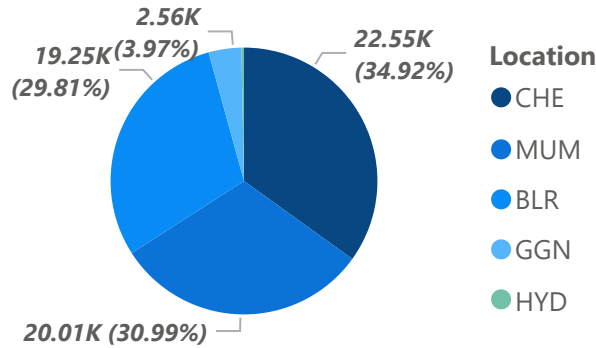
4.17M

Sum of Dep2Amount

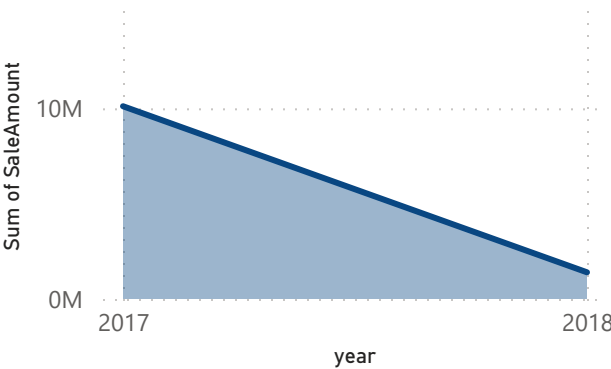
Sum of SaleAmount by Month



Sum of SalePercent by Location




Sum of SaleAmount by year



2.17M

Sum of Dep3Amount

Sum of SalePercent by Store\_ID



2.09M

Sum of Dep4Amount