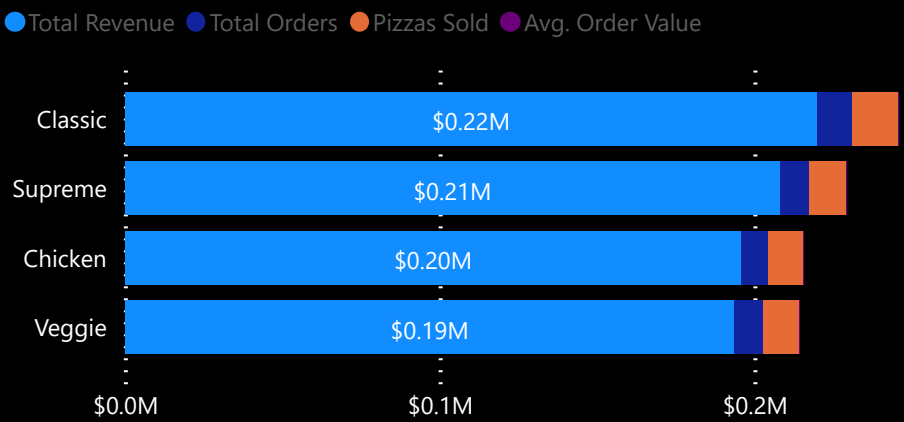


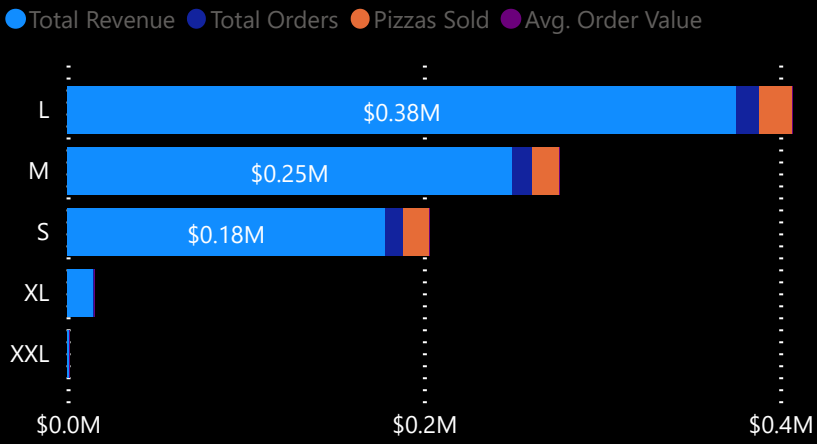


Total Revenue	Total Orders	Pizzas Sold	Avg. Order Value	Avg. Pizzas Sold
\$817.86K	21,350	49,574	\$38.3072...	2

Total Revenue, Total Orders, Pizzas Sold and Avg. Order Value by category



Total Revenue, Total Orders, Pizzas Sold and Avg. Order Value by size



Performance Metrics

- ☐ Total Revenue
- ☐ Total Orders
- ☐ Pizzas Sold

Category

Select all

Classic

Chicken

Supreme

Month Name

All

WeekDayName

All

Top Revenue Pizza

The Thai Chicken
Pizza

Least Revenue Pizza

The Brie Carre
Pizza

Top Ordered Pizza

The Classic Deluxe
Pizza

Least Ordered Pizza

The Brie Carre
Pizza

name	Total Revenue	Total Orders
The Classic Deluxe Pizza	\$38,180.5	2,329
The Hawaiian Pizza	\$32,273.25	2,280
The Pepperoni Pizza	\$30,161.75	2,278
The Barbecue Chicken Pizza	\$42,768	2,273
The Thai Chicken Pizza	\$43,434.25	2,225
The California Chicken Pizza	\$41,409.5	2,197
The Southwest Chicken Pizza	\$34,705.75	1,825
The Spicy Italian Pizza	\$34,831.25	1,822
The Sicilian Pizza	\$30,940.5	1,820
The Big Meat Pizza	\$22,968	1,811
The Four Cheese Pizza	\$32,265.700000000006	1,809
Total	\$8,17,860.0500000002	21,350



Total Revenue
\$817.86K

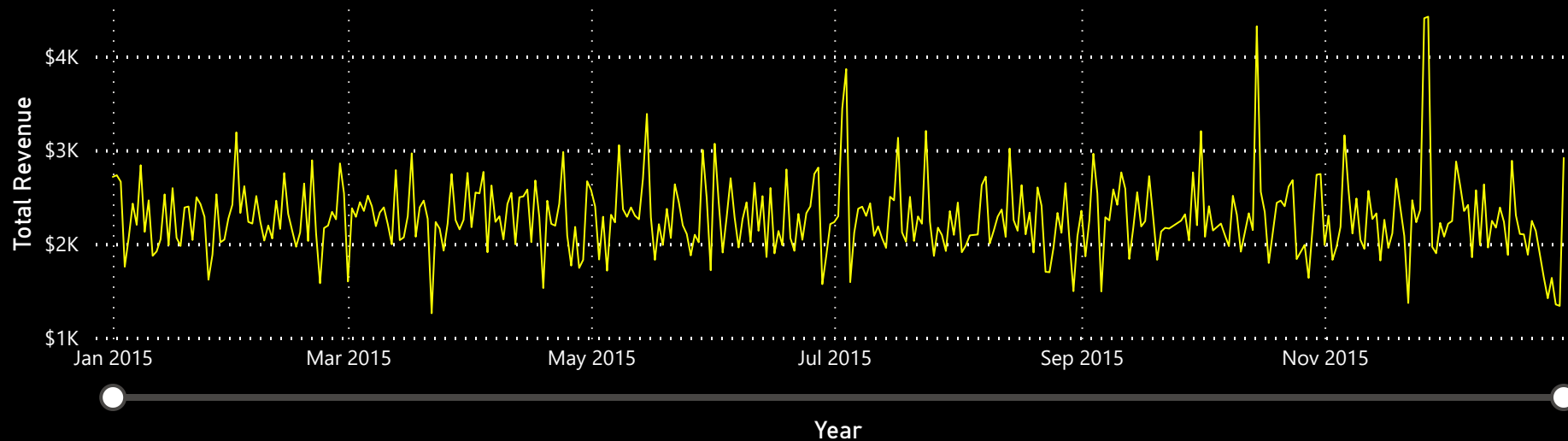
Total Orders
21,350

Pizzas Sold
49,574

Avg. Order Value
\$38.307...

Avg. Pizzas Sold
2

Total Revenue by Year, Quarter, Month and Day



Total Revenue and Previous Month Revenue by Month Name

\$64.70115K!
Goal: 70.40K (-8.09%)

Total Orders and Previous Month Orders by Month Name

1,680!
Goal: 1792 (-6.25%)

WeekDayName	9	10	11	12	13	14	15
Monday		\$50.25	\$7,767	\$18,596.1	\$13,292.2	\$7,614.79999999998	\$6,866.5
Tuesday	\$83		\$7,147.049999999999	\$18,364.84999999999	\$16,889	\$8,084.65	\$6,921.5
Wednesday		\$76.65	\$8,686.5	\$17,359.09999999999	\$15,478.75	\$8,382.3	\$7,671.5
Thursday		\$86.5	\$7,731.649999999999	\$19,042.2	\$18,807.09999999999	\$9,423.09999999999	\$7,591.5
Friday			\$6,449.299999999999	\$18,227.05	\$17,144.55	\$8,583.44999999997	\$7,181.5
Saturday		\$52.75	\$3,335.55	\$10,299.8	\$13,001.15	\$8,646.39999999998	\$8,671.5
Sunday		\$37.5	\$3,818.75	\$9,988.799999999997	\$11,452.95	\$8,466.69999999997	\$8,071.5
Total	\$83	\$303.65	\$44,935.8	\$1,11,877.9	\$1,06,065.7	\$59,201.39999999999	\$52,991.5

The Classic Deluxe Pizza

Pepperoni, Mushrooms, Red Onions, Red Peppers, Bacon

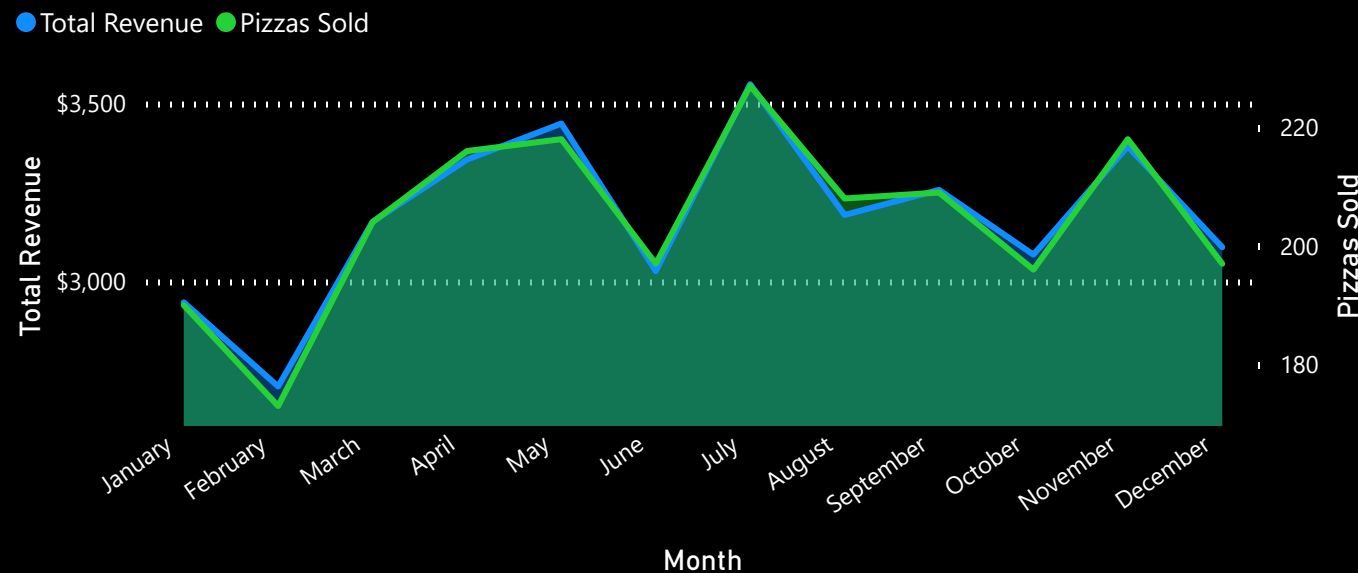
Total Revenue and Previous Month Revenue



Total Orders and Previous Month Orders



Total Revenue and Pizzas Sold by Month



Total Revenue by size

