

Credit Card Customer Report

Revenue
57M

Total Interest
8M

Total Income
588M

CSS
3.19

Week_Start_Date

All

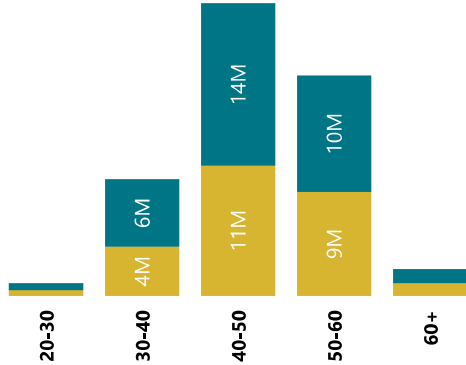
Q4

Q3

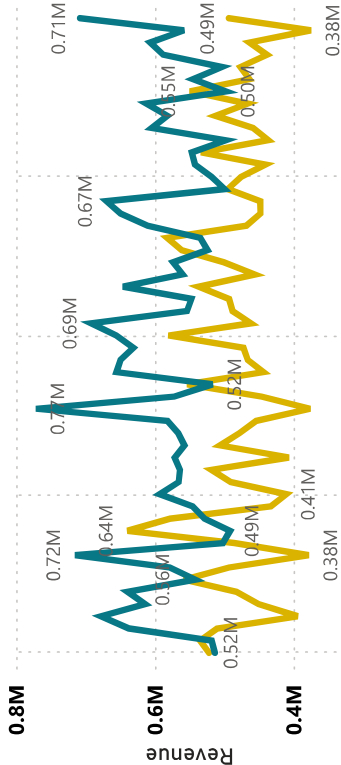
Q2

Q1

Revenue by Age Group

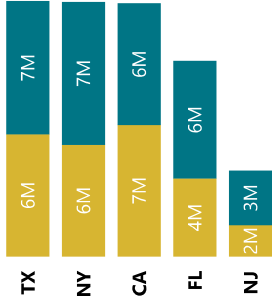


Revenue by Gender

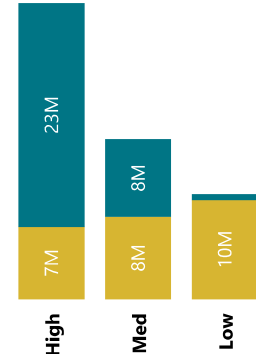


Customer_Job	Revenue	Sum of Income	Sum of Interest_Earned
Blue-collar	7040606	73516911	9,67,751.42
Businessman	17697472	190350431	25,84,604.01
Govt	8335534	90834727	11,82,230.84
Retirees	4617448	49619308	6,41,692.22
Selfemployed	8542826	77659931	11,41,510.40
White-collar	10283124	105618475	14,64,690.92
Total	56517011	587599783	79,82,479.81

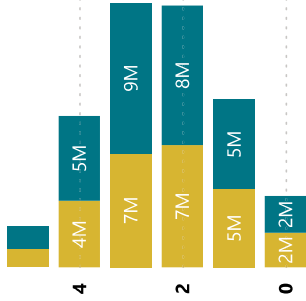
Top 5 States



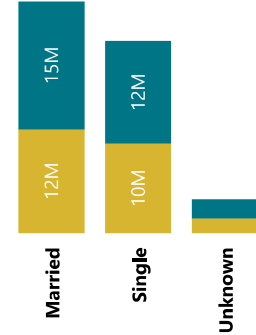
Revenue by Income



Dependent Count



Marrital Stauts



Education Level

