




UBER




Home




Vehicle Type



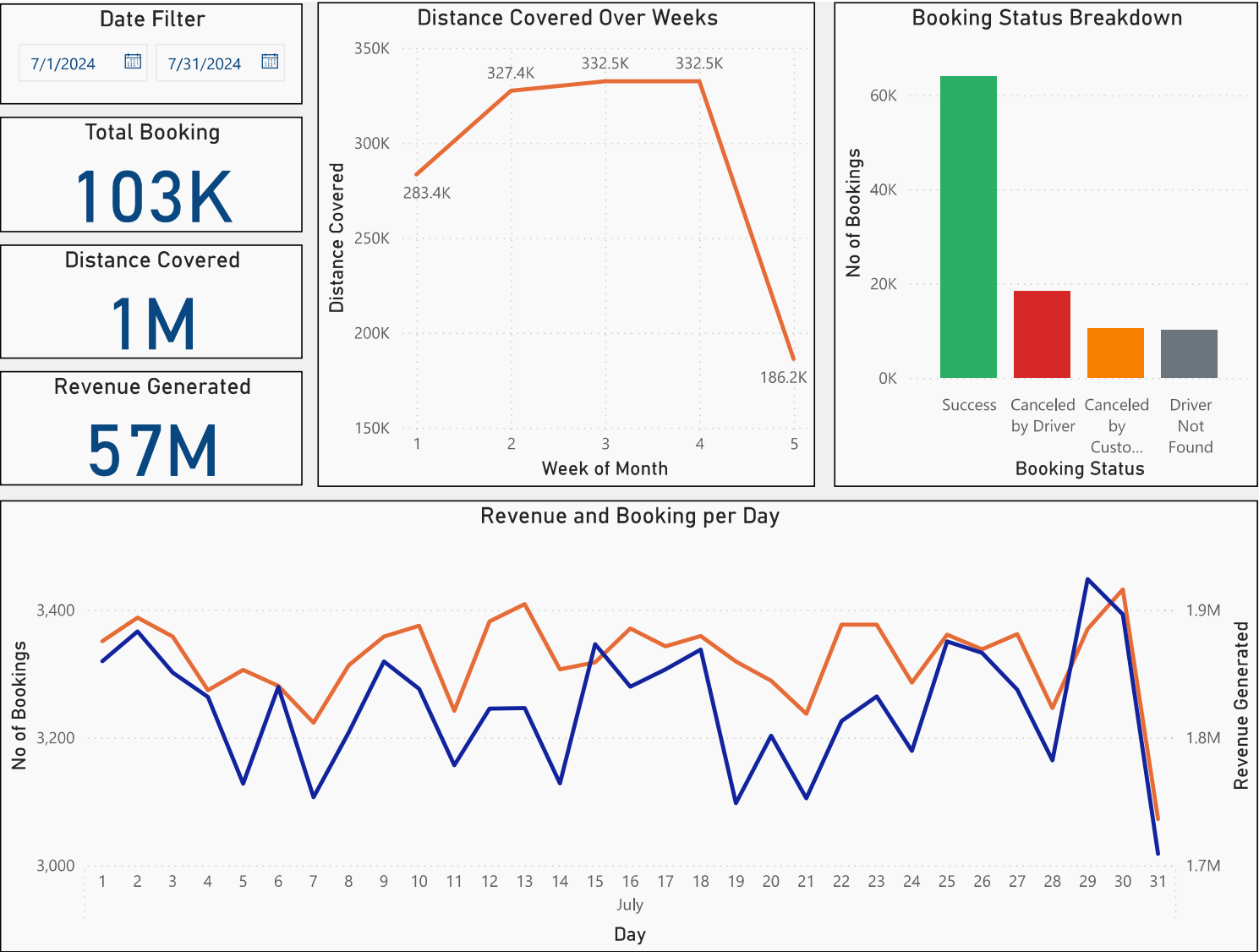
Revenue





Cancellation



Ratings





Date Filter


7/1/2024




7/31/2024




Vehicle Type	Total Booking Value	Success Booking Value	Avg. Distance Travelled	Total Distance Travelled
 Premier	8.30M	5.22M	25.01	235K
 Prime SUV	7.93M	4.88M	24.88	224K
 Comfort	8.05M	5.02M	25.03	227K
 Mini	7.99M	4.89M	24.98	226K
 Auto	8.09M	5.05M	10.04	92K
 Bike	7.99M	4.97M	24.93	228K
 E-Bike	8.18M	5.05M	25.15	231K




UBER




Home




Vehicle Type



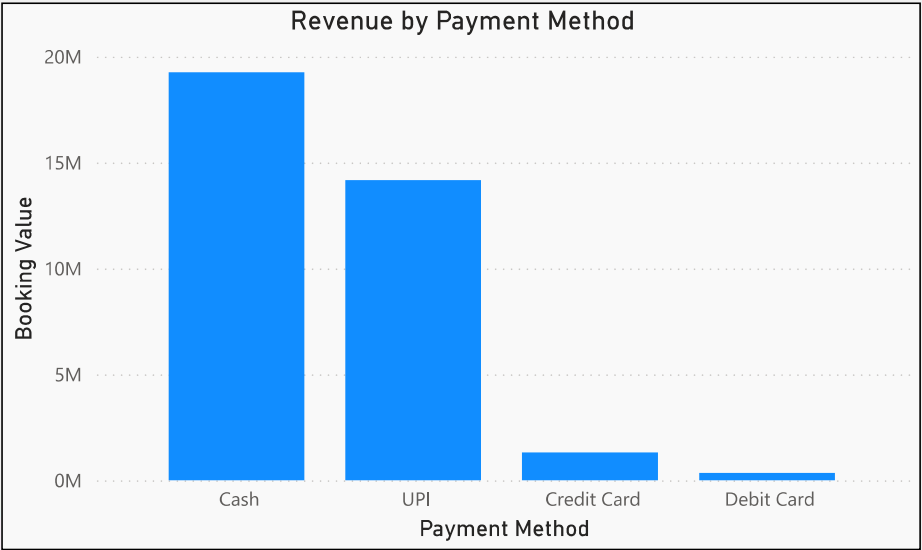
Revenue



Cancellation



Ratings



Date Filter

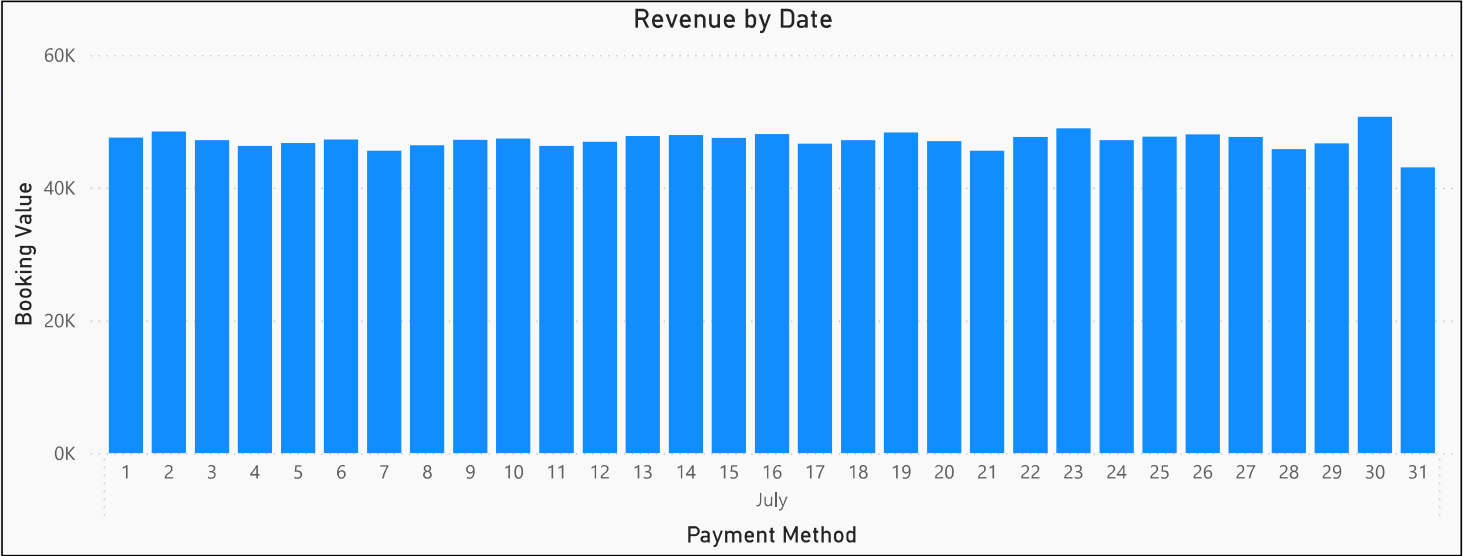
Date


7/1/2024

7/31/2024


Top 5 Customers

Customer_ID	Sum of Booking_Value
CID308763	6281
CID353074	6110
CID734557	6177
CID785112	8025
CID836942	6019
Total	32612







UBER




Home




Vehicle Type



Revenue



Cancellation



Ratings

Date Filter

Date

7/1/2024

7/31/2024

Total Booking

103K

Succesfull Bookings

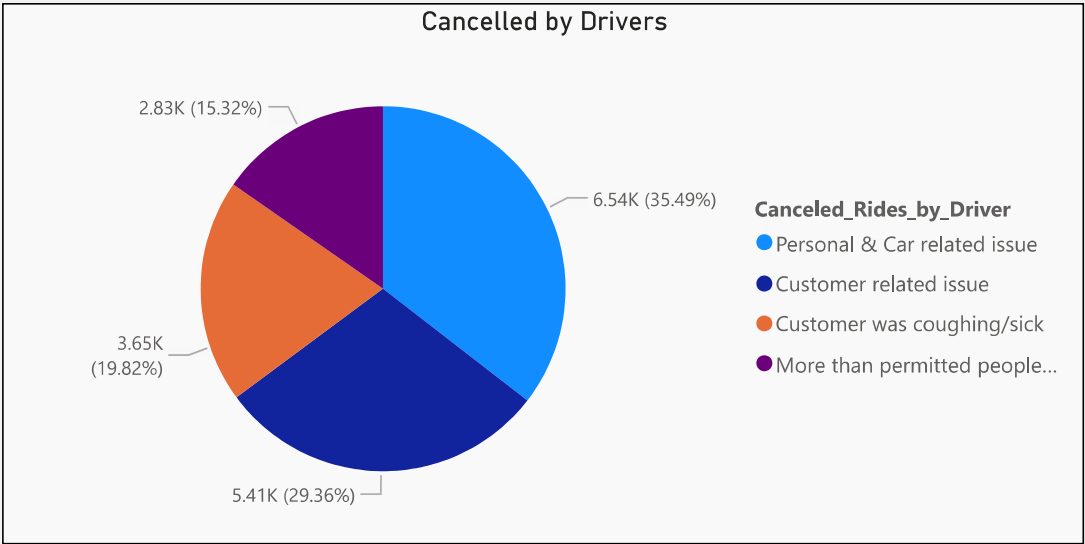
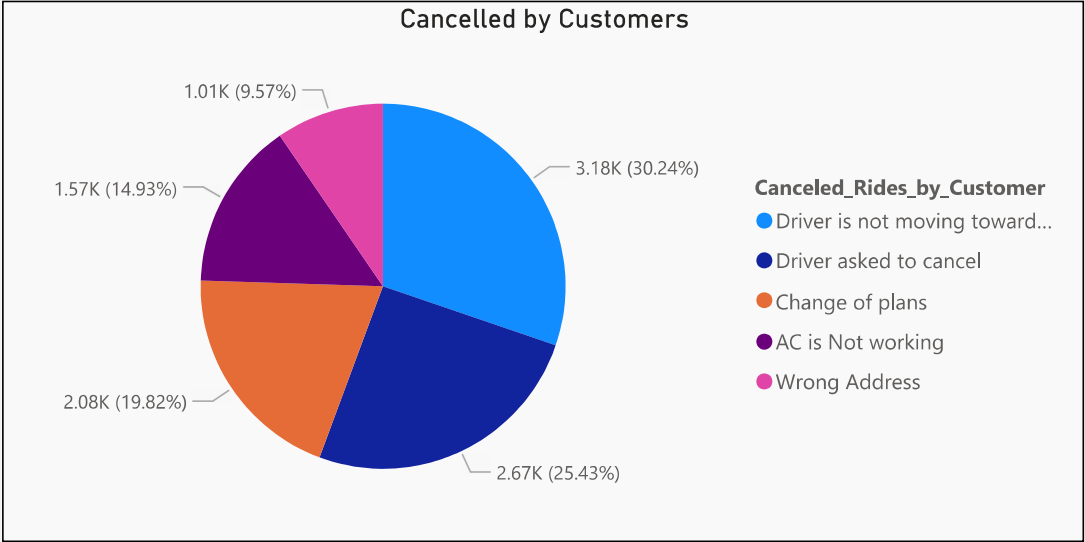
63.97K

Unsuccessful Bookings

28.93K

Unsuccessful Percentage

27.72





Home



Vehicle Type



Revenue



Cancellation



Ratings

Date Filter

Date

7/1/2024



7/31/2024



Driver Ratings

Premier	Prime SUV	Comfort	Mini	Auto	Bike	E-Bike
3.99	4.01	4.00	3.99	4.00	3.98	4.01

Customer Ratings

Premier	Prime SUV	Comfort	Mini	Auto	Bike	E-Bike
4.00	4.00	4.01	4.00	4.00	3.99	3.99

