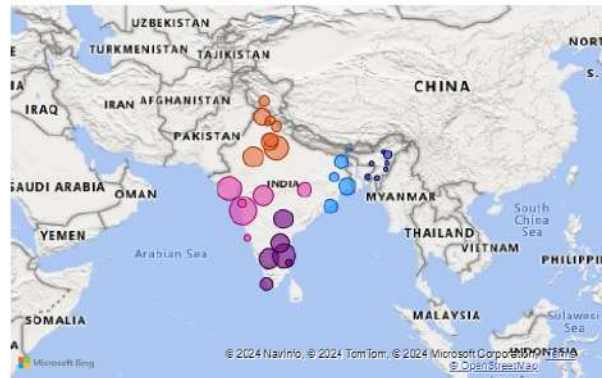


ANALYSIS OF COMMERCIAL ELECTRICITY IN INDIAN STATES

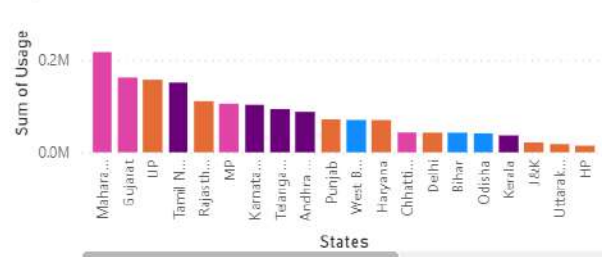
Average of latitude, Average of longitude and Sum of Usage by States and Regions

Regions ● ER ● NER ● NR ● SR ● WR



Sum of Usage by States and Regions

Regions ● ER ● NER ● NR ● SR ● WR



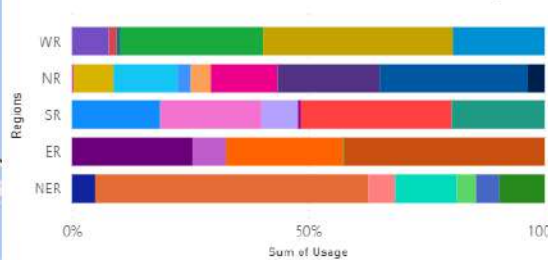
Dates

02-01-2019

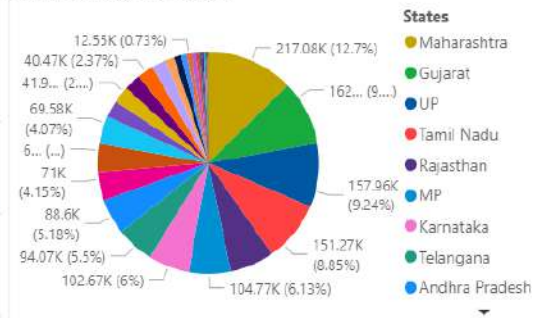
05-12-2020

Sum of Usage by Regions and States

States ● Andhra Pradesh ● Arunachal Pradesh ● Assam ● Bihar ● Chandigarh



Sum of Usage by States



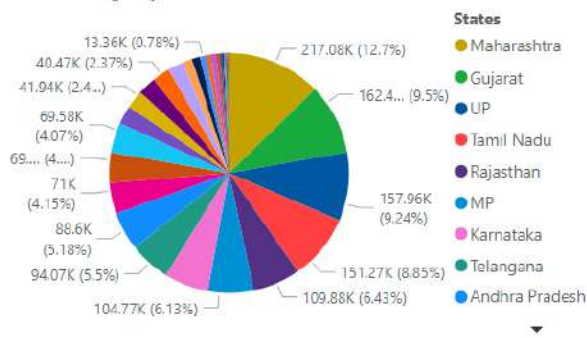
States

- ☐ Andhra Pradesh
- ☐ Arunachal Pradesh
- ☐ Assam
- ☐ Bihar
- ☐ Chandigarh
- ☐ Chhattisgarh
- ☐ Delhi
- ☐ DNH
- ☐ Goa
- ☐ Gujarat
- ☐ Haryana
- ☐ HP
- ☐ J&K
- ☐ Jharkhand
- ☐ Karnataka
- ☐ Kerala
- ☐ Maharashtra
- ☐ Manipur
- ☐ Meghalaya
- ☐ Mizoram
- ☐ MP
- ☐ Nagaland

Sum of Usage by Regions

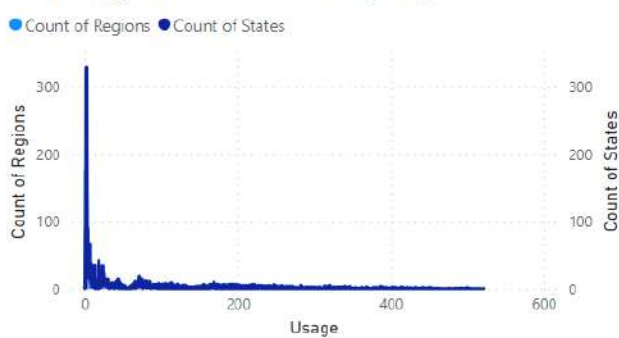


Sum of Usage by States

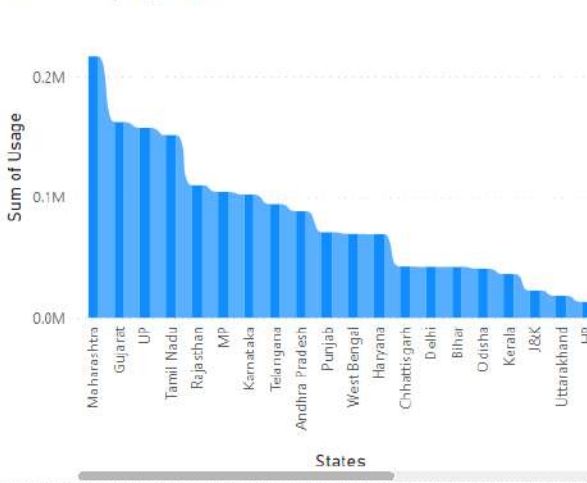


- States
- ☐ Andhra Pradesh
 - ☐ Arunachal Pradesh
 - ☐ Assam
 - ☐ Bihar
 - ☐ Chandigarh
 - ☐ Chhattisgarh
 - ☐ Delhi
 - ☐ DNH
 - ☐ Goa
 - ☐ Gujarat
 - ☐ Haryana
 - ☐ HP
 - ☐ J&K
 - ☐ Jharkhand
 - ☐ Karnataka
 - ☐ Kerala
 - ☐ Maharashtra
 - ☐ Manipur
 - ☐ Meghalaya
 - ☐ Mizoram
 - ☐ MP
 - ☐ Nagaland
 - ☐ Odisha
 - ☐ Pondy

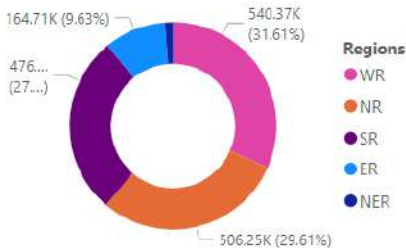
Count of Regions and Count of States by Usage



Sum of Usage by States

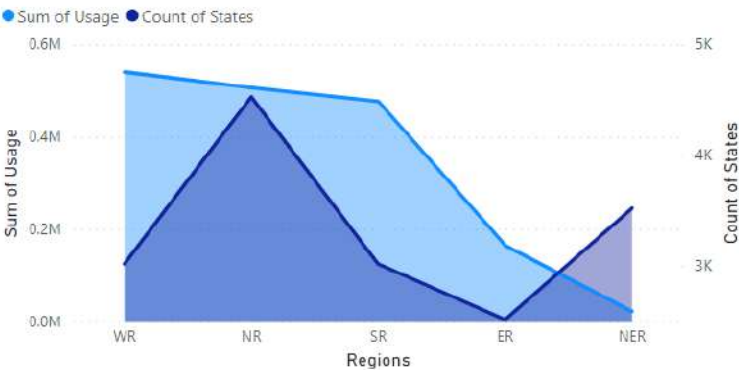


Sum of Usage by Regions



States	ER	NER	NR
Andhra Pradesh			
Arunachal Pradesh		1,060.90	
Assam		12,554.90	
Bihar	41,829.20		
Chandigarh			2,083.90
Chhattisgarh			
Delhi			41,940.90
DNH			
Goa			
Gujarat			
Haryana			69,581.90
HP			13,361.90
J&K			22,261.90
Jharkhand	11,992.80		
Karnataka			
Kerala			
Total	1,64,714.50	21,710.40	5,06,254.90

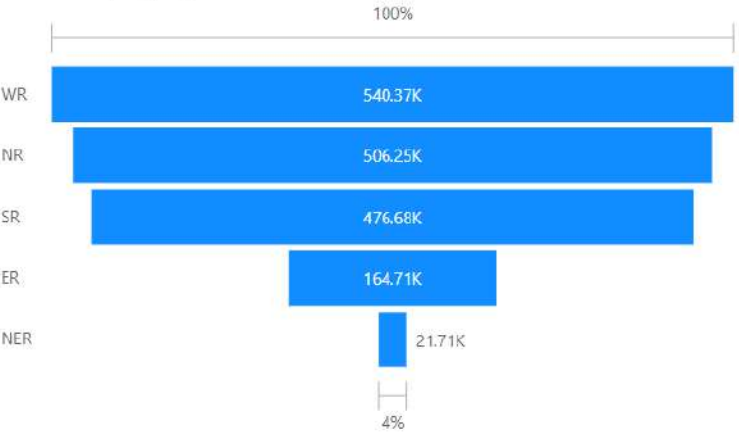
Sum of Usage and Count of States by Regions



0.02M
Count of States

1.71M
Sum of Usage

Sum of Usage by Regions



- States
- ☐ Andhra Pradesh
 - ☐ Arunachal Pradesh
 - ☐ Assam
 - ☐ Bihar
 - ☐ Chandigarh
 - ☐ Chhattisgarh
 - ☐ Delhi
 - ☐ DNH
 - ☐ Goa
 - ☐ Gujarat
 - ☐ Haryana
 - ☐ HP