

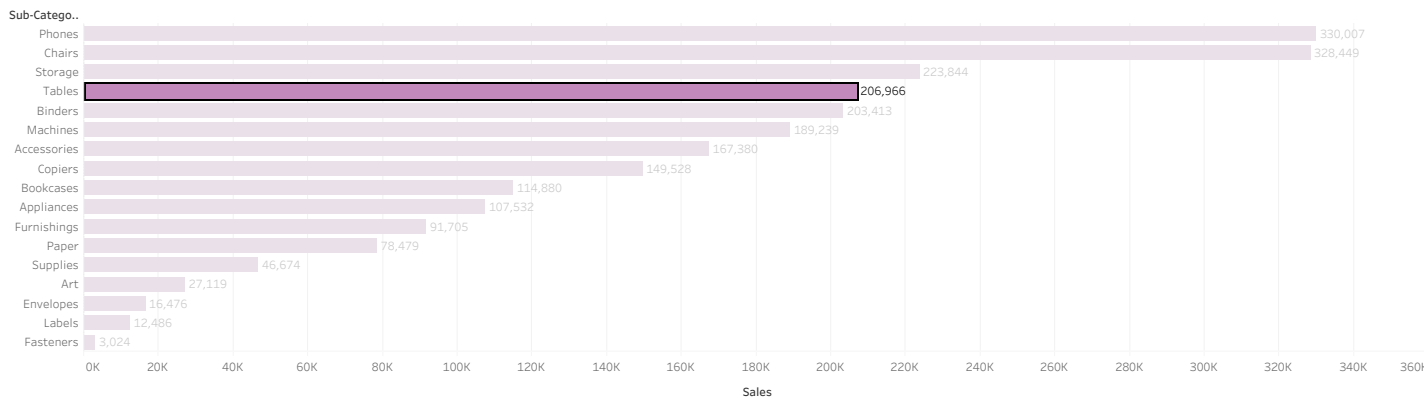
Sales and Profit Over time and area

Tables has the 4th Highest Sales

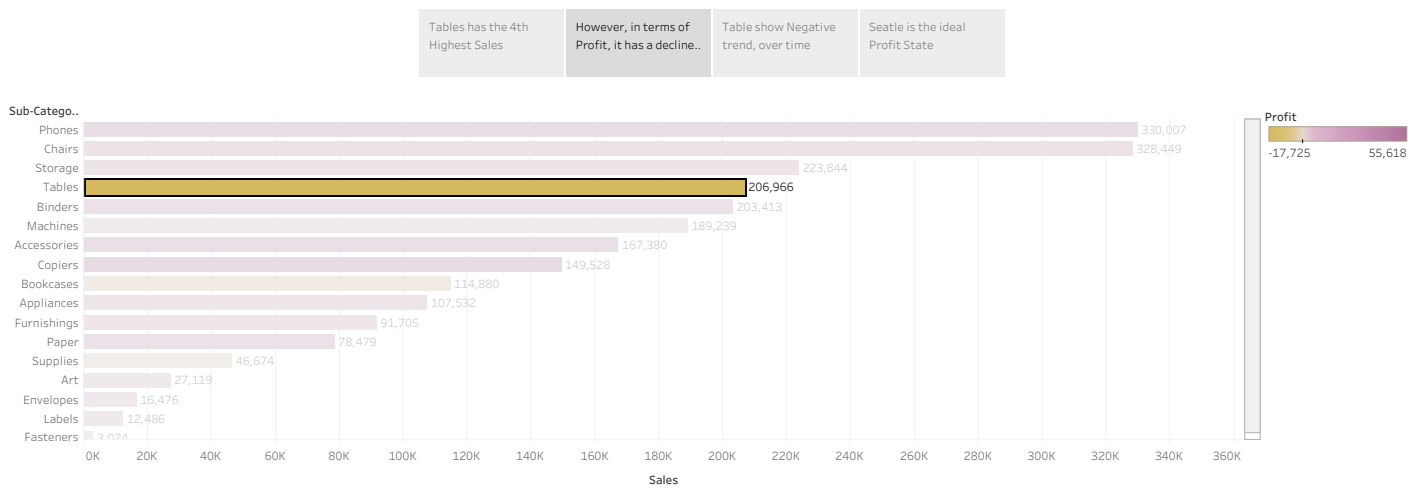
However, in terms of Profit, it has a decline...

Table show Negative trend, over time

Seattle is the ideal Profit State



Sales and Profit Over time and area



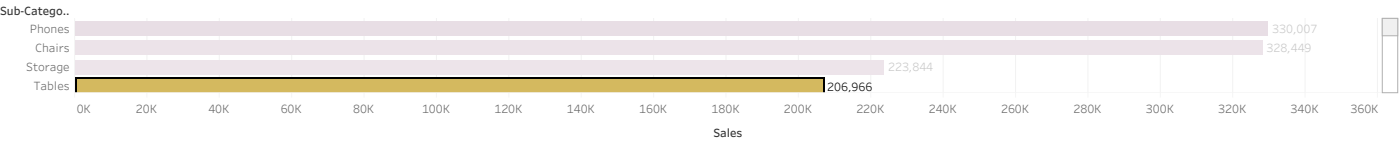
0K 20K 40K 60K 80K 100K 120K 140K 160K 180K 200K 220K 240K 260K 280K 300K 320K 340K 360K

Sales

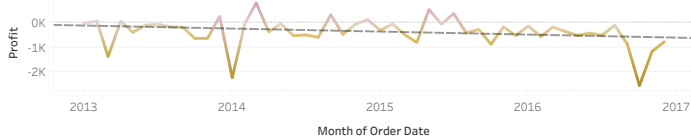
Sales and Profit Over time and area

Tables has the 4th Highest Sales	However, in terms of Profit, it has a decline...	Table show Negative trend, over time	Seatle is the ideal Profit State
----------------------------------	--	--------------------------------------	----------------------------------

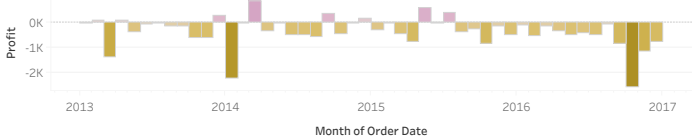
Sales and Profit across Cat



Profit Trend



Profit Bar Chart



Sales and Profit Over time and area

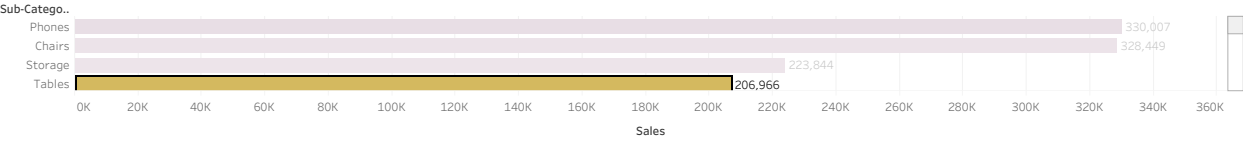
Tables has the 4th Highest Sales

However, in terms of Profit, it has a decline...

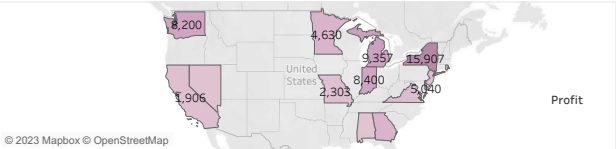
Table show Negative trend, over time

Seattle is the ideal Profit State

Sales and Profit across Cat



Profit Across States



Profit across City

