

Credit Card Transaction Report

Total_Revenue

55M

Total
Transaction
Amount

45M

Total Interest

8M

Total
Transaction

656K

Total Revenue by Weeks

Week-1

Week-10

Week-11

| Card_Category | Sum of Revenue | Sum of Interest_Earned | Sum of Total_Trans_Amt |
|---------------|----------------|------------------------|------------------------|
| Platinum | 11,35,608 | 1,61,629.05 | 9,53,314 |
| Gold | 24,54,072 | 3,73,784.16 | 20,24,078 |
| Silver | 55,86,332 | 8,12,081.28 | 45,86,746 |
| Blue | 4,61,39,398 | 64,95,887.74 | 3,69,57,875 |
| Total | 5,53,15,410 | 78,43,382.23 | 4,45,22,013 |

Total Transactions by Gender

M

332K

F

323K

Average of Total Amount by Card_Category

Platinum

14.23K

Gold

10.77K

Silver

7.18K

Blue

Q2

2.54K

Q3

2.54K

Q1

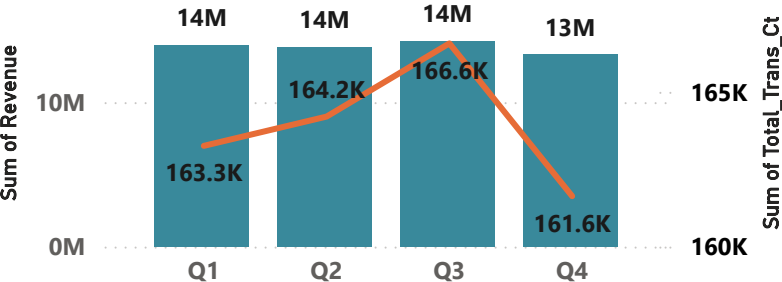
2.53K

Q4

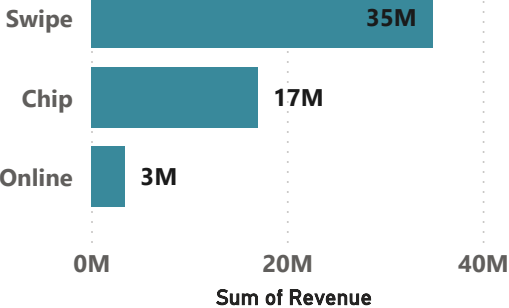
2.50K

Revenue and Total_Trans_Ct by Qtr

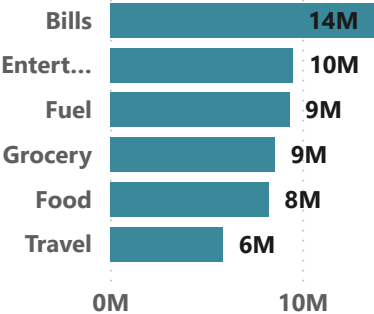
Sum of Revenue Sum of Total_Trans_Ct



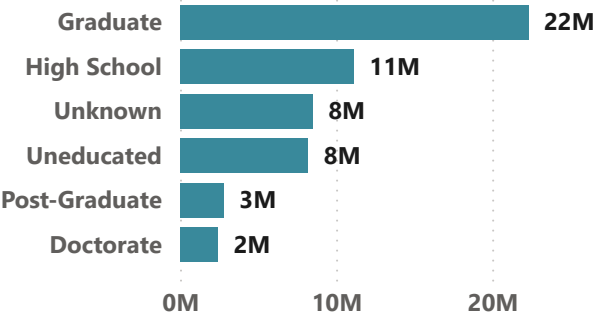
Revenue by Used Chip



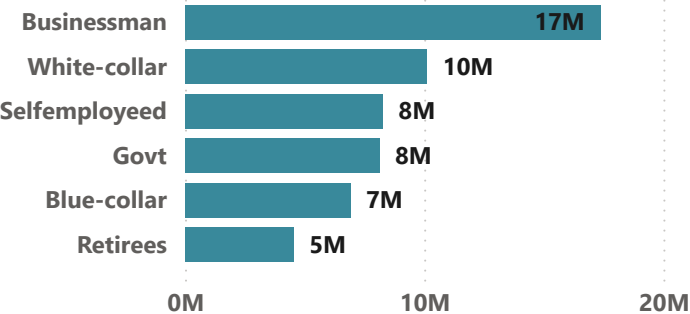
Revenue by Exp Type



Revenue by Education Level



Revenue by Job



Revenue by Card Type

