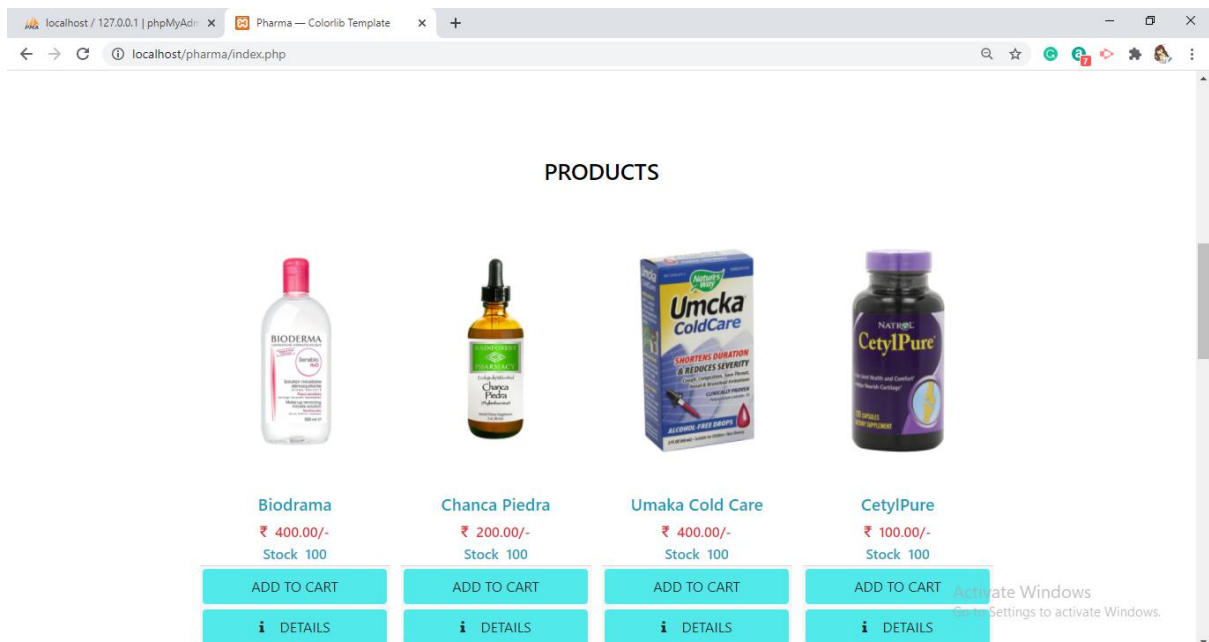


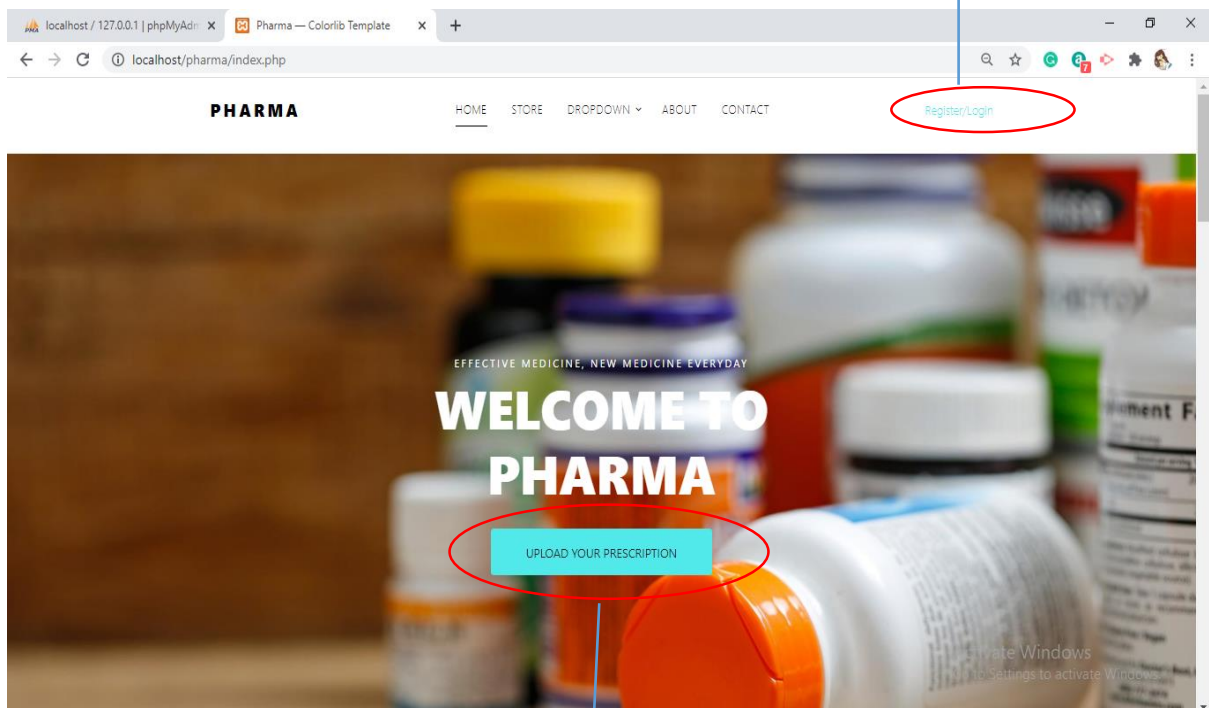
PHARMACY MANAGEMENT SYSTEM

HEMANT RAMESH RATHOD

Index page: It is home page in this module user can see different different product for ordering something.



click here for link register and login page



Click here for upload doctor's prescription for order a medicine

LOGIN/REGISTER PAGE: *In this page user can register for create a pharma account for order medicine.*

localhost / 127.0.0.1 | phpMyAdmin x Pharma — Colorlib Template x +

localhost/pharma/loginregister.php

PHARMA HOME STORE DROPDOWN ABOUT CONTACT Register/Login

Register here

Name:

Password:

Passwords must contain at least six characters, including uppercase, lowercase letters and numbers.

show

Confirm Password:

show

Email:

Contact:

REGISTER

Login here

Email:

Password:

LOGIN

Activate Windows
Go to Settings to activate Windows.

TESTIMONIALS

PRESCRIPTION UPLOAD: *Here user can upload doctor's prescription*

localhost / 127.0.0.1 | phpMyAdmin x Pharma — Colorlib Template x +

localhost/pharma/upload_prescription.php

PHARMA HOME STORE DROPDOWN ABOUT CONTACT

Home / Contact

upload_prescription

PRESCRIPTION: * Choose File bg-01.jpg

UPLOAD



Activate Windows
Go to Settings to activate Windows.

Here user can upload prescription

Billing Page: In this page user have to fill the details for order medicine eg.name,email,contact,address etc.

Here user can increase product quantity

SHOPING CART: It is shopping cart page

Image	Product	Price	Quantity	Total	Remove
	CetylPure	100.00	1	100.00	

CONTINUE SHOPPING

CART TOTALS

Subtotal	100.00
Total	100.00

PROCEED TO CHECKOUT

For click this button user will redirect to checkout page