

Credit Card Customer Report

Revenue
55M

Interest
8M

Income
576M

CSS
32K

week_start_date

All

Q4

735,638M

Q3

734,041M

Q2

712,538M

Q1

710,338M

M

30M

F

25M

Silver

740,41M

Blue

738,93M

Gold

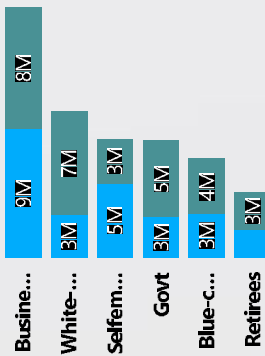
768,22M

Platinum

723,88M

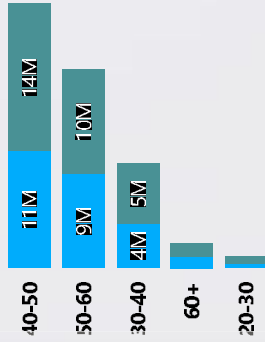
Revenue by Customer Job

gender ● F ● M



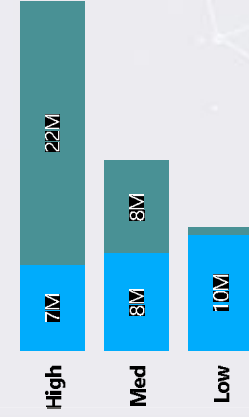
Revenue by Age Group

gender ● F ● M



Revenue by Income

gender ● F ● M

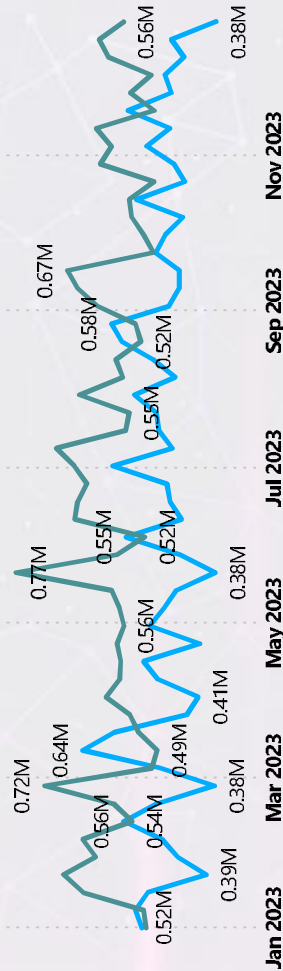


Customer_Job Revenue Interest Income

Customer_Job	Revenue	Interest	Income
Blue-collar	69,04,279	9,52,801	7,22,62,158
Businessman	1,73,87,832	25,39,390	18,69,59,919
Govt	81,11,701	11,60,016	8,87,73,989
Retirees	45,35,184	6,30,359	4,86,75,030
Selfemployed	82,61,758	11,19,742	7,53,13,288
White-collar	1,01,14,656	14,41,074	10,39,30,055
Total	5,53,15,410	78,43,382	57,59,14,439

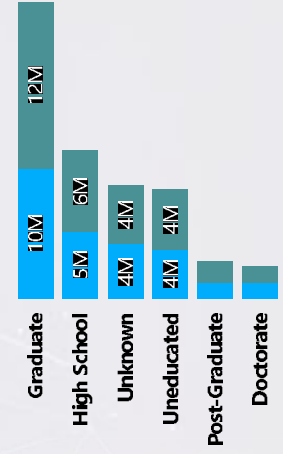
Sum of Revenue by Year, Month, Day and gender

gender ● F ● M



Revenue by Education Level

gender ● F ● M



Revenue by Education Level

gender ● F ● M

