

Total Transactions

672.5K

Nett Sales

321.2B

Nett Profit

91.2B

Branch Rate

4.4

Transaction Rate

4.0

Total Customer

264.6K

Total Branch

1.7K

Provinsi

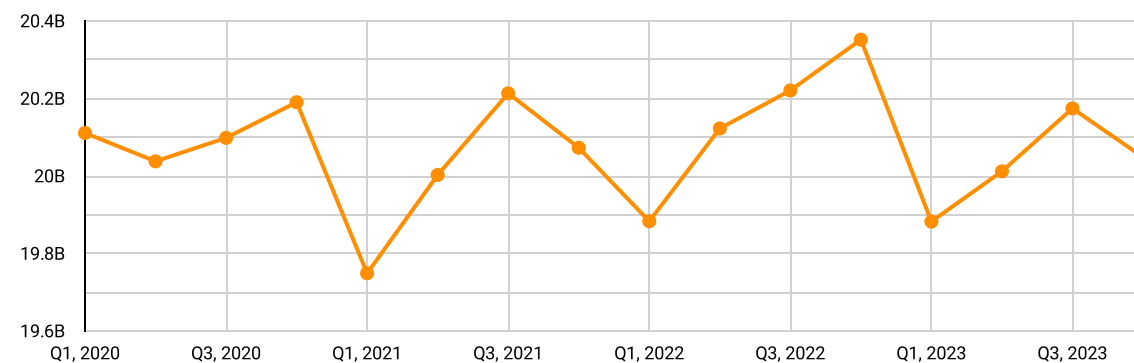
City

Branch

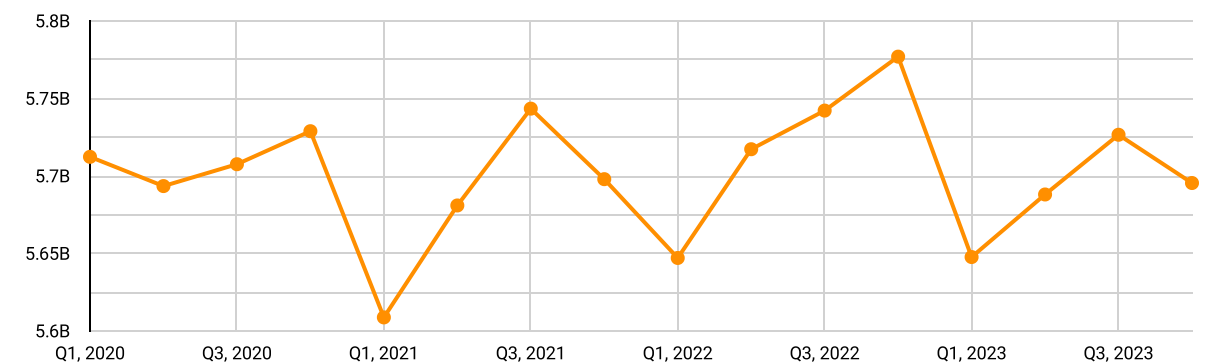
Month

Year

Trend of Sales per Quarter



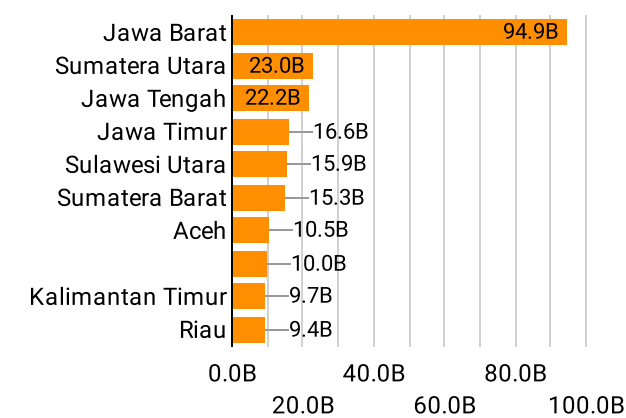
Trend of Profit per Quarter



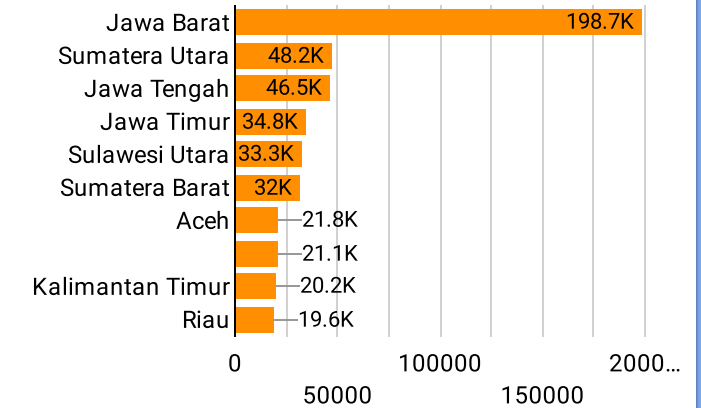
Top 5 Highest Rating Branches, but Low Transaction Rating

	Branch name	City	Branch rate	Transaction rate
1.	Kimia Farma - Klinik-A...	Pematangsiantar	4.83	3.99
2.	Kimia Farma - Klinik & ...	Jambi	4.77	4
3.	Kimia Farma - Klinik-A...	Batam	4.73	4
4.	Kimia Farma - Apotek	Sorong	4.73	3.99
5.	Kimia Farma - Klinik-A...	Cikampek	4.72	4.02

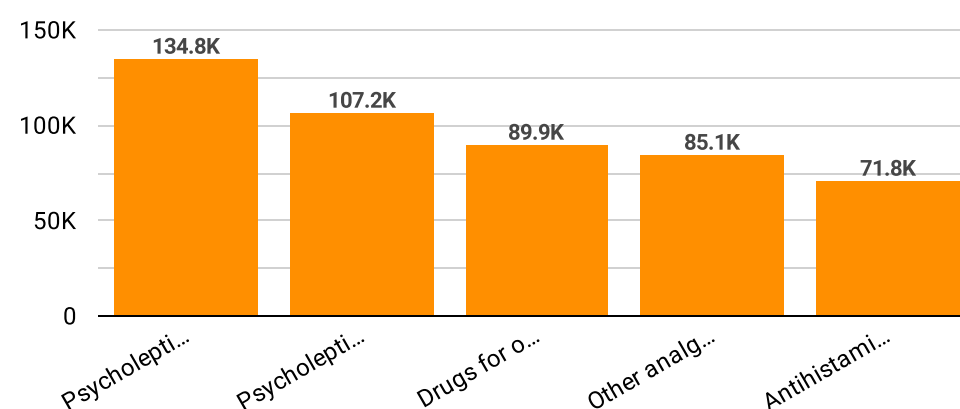
Top 10 Nett Sales by Province



Top 10 Total Transaction by Province



Top 5 Products with The Most Transactions



Total Profit by Province

