

Best/Worst
Sellers

PIZZA SALES REPORT



01-01-2015

31-12-2015



Pizza Category

All

MOST PIZZA SOLD BY

Months

July

1935

May

1853

Days

Friday

3538

SALES PERFORMANCE BY

Category

Classic

10859

Size

Large

12736

Total_Revenue
817.86K

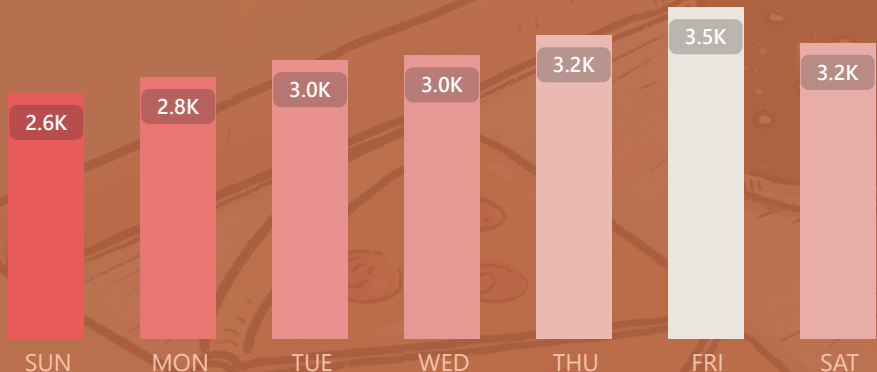
Avg_Order_Values
38.31

Total_pizza_sold
49.574K


Total_Orders
21.350K

Avg_pizzas_per_order
2.32

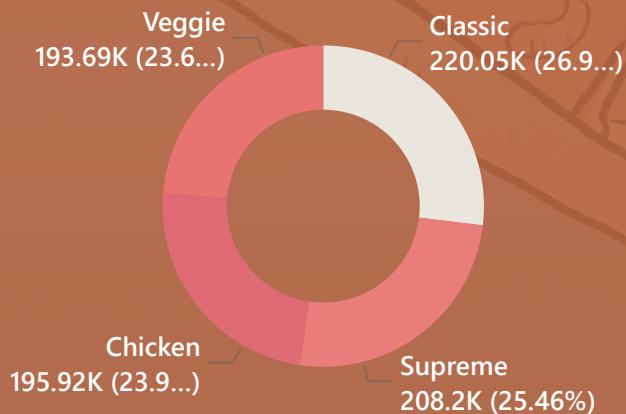
Daily Trend for Total Orders



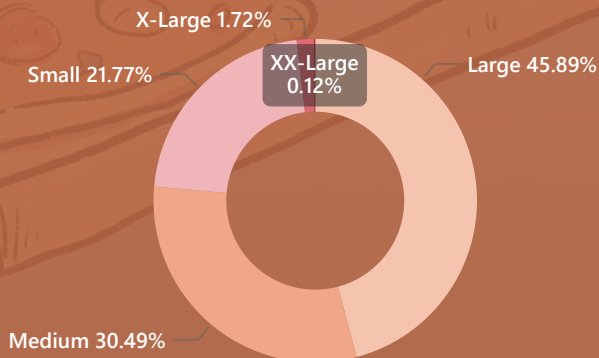
Monthly Trend for Total Orders




Revenue % by Pizza Category



Revenue % by Pizza Size



Total Pizza Sold by Category





01-01-2015



31-12-2015



Total_Revenue
817.86K

Avg_Order_Values
38.31

Total_pizza_sold
49.574K

Total_Orders
21.350K

Avg_pizzas_per_order
2.32

BEST SELLER BY

Revenue

The Thai Chicken Pizza
43,434.25

Orders

The Classic Deluxe Pizza
2329

Quantity

The Classic Deluxe Pizza
2453

WORST SELLER BY

Revenue

The Brie Carre Pizza
11,588.50


Orders

The Brie Carre Pizza
480

Quantity

The Brie Carre Pizza
490


Top 5 Pizzas by Revenue



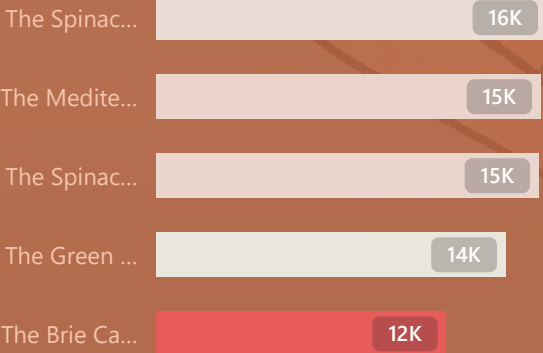
Top 5 Pizzas by Orders




Top 5 Pizzas by Quantity



Bottom 5 Pizzas by Revenue



Bottom 5 Pizzas by Orders



Bottom 5 Pizzas by Quantity

