

# Credit Card Transaction Report

Week\_Start\_Date

All

Customer\_Job

Selfemployeed

Blue-collar

Govt

Businessman

White-col...

Retirees

Client\_Num by Qtr

Q4

Q2

Q3

Q1

57M

Total Revenue

7.98M

Total Interest\_Earned

667K

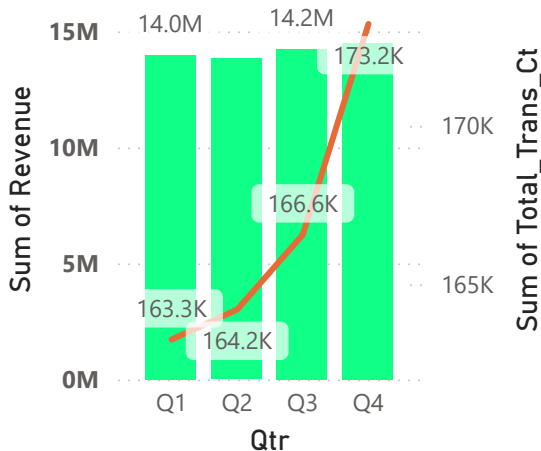
Total\_Trans\_Ct

46M

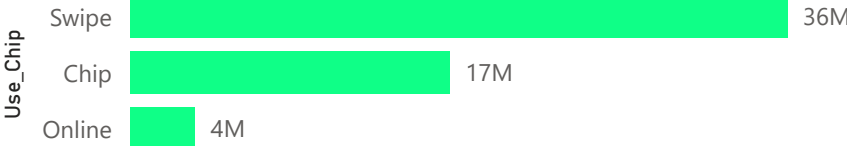
Sum of Total\_Trans\_A...

## Revenue and Total\_Trans\_Ct by Qtr

Sum of Revenue Sum of Total\_Trans\_Ct



## Sum of Revenue by Use\_Chip



Card\_Category Sum of Revenue Sum of Total\_Trans\_Amt Sum of Interest\_Earned

Blue	47188612	37840749	66,14,172.62
Silver	5659109	4647596	8,21,922.98
Gold	2533682	2091362	3,84,755.16
Platinum	1135608	953314	1,61,629.05

CSS

High

Medium

Low

income

Low

High

Medium

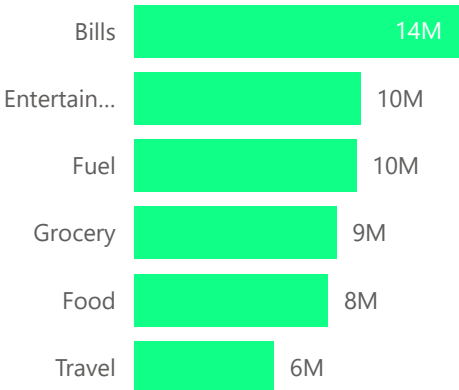
Delinquent\_Acc

0

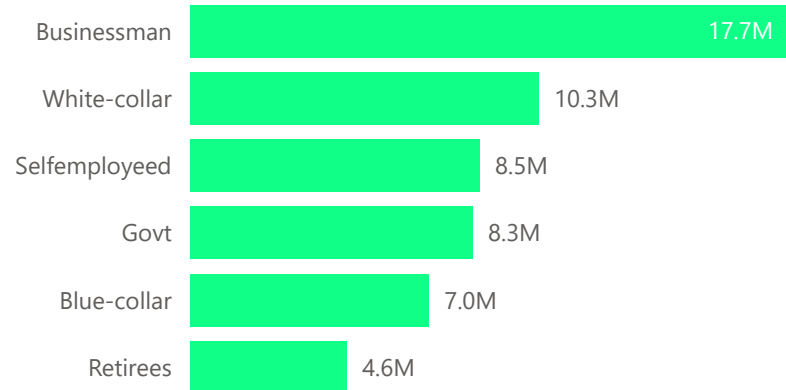
F

M

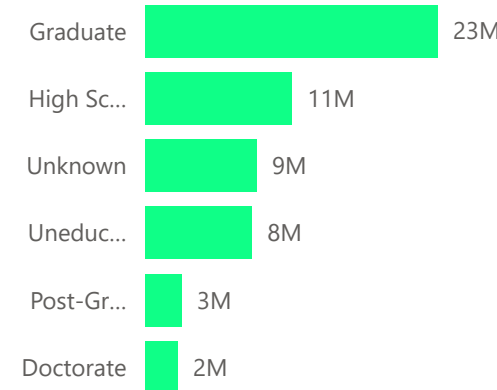
## Revenue by Expenditure Type



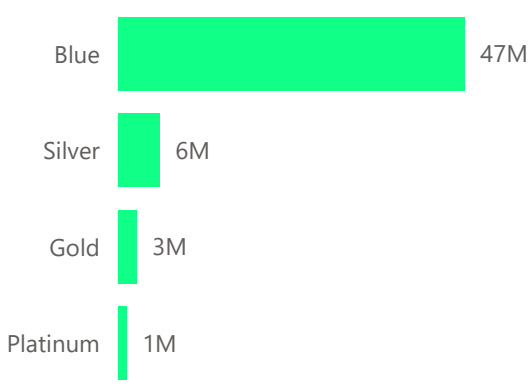
## Sum of Revenue by Customer\_Job



## Sum of Revenue by Education\_L...



## Sum of Revenue by Card\_Category



# Credit Card Customer Report

Week\_Start\_Date

All

Sum of Revenue by Gender

M

F

Client\_Num by Qtr

Q4

Q2

Q1

Revenue

57M

Interest

7.98M


CSS

3.19


Income

588M

Revenue by Age\_Group



Revenue by Car\_Owner

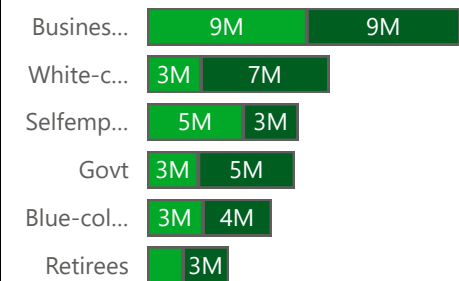


Customer_Job	Sum of Revenue	Sum of Income	Sum of Customer_Age	House_Owner
Blue-collar	3796551	39876727	39959	no
Blue-collar	3244056	33640184	34641	yes
Businessman	9863684	107086159	48797	no
Businessman	7833788	83264272	41212	yes
Govt	4313371	47306135	38211	no
Govt	4022163	43528592	33707	yes

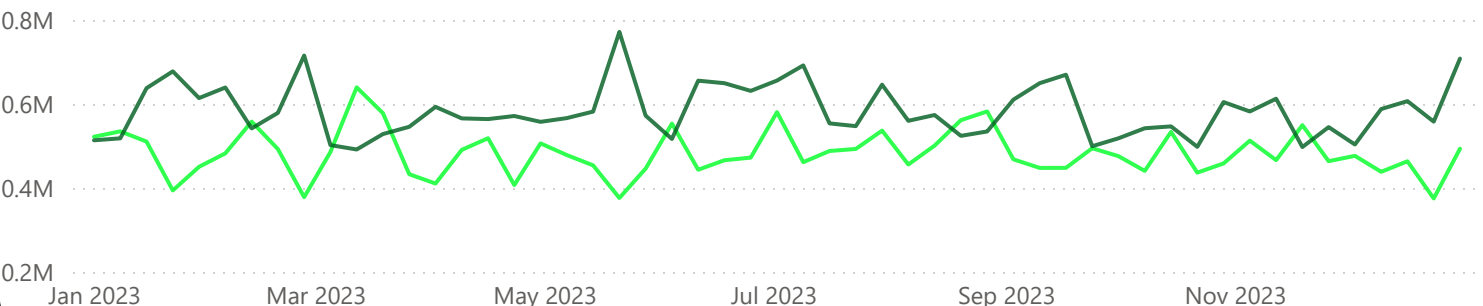
Count of Client\_Num by Personal\_Loan



Revenue by job




Revenue by week



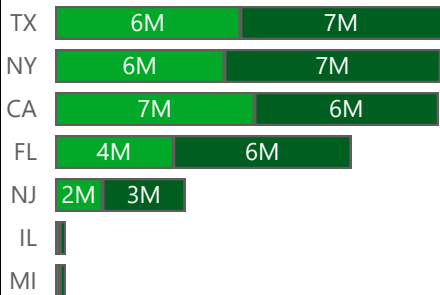
CSS




income




Revenue by State



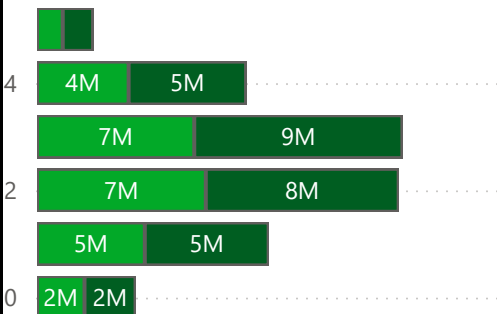
Revenue by Marital Status



Revenue by Income\_Group



Revenue by dependents



Revenue by Education

