

Super Store Sales Dashboard

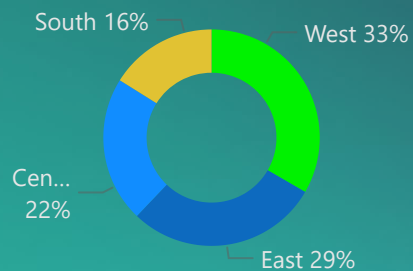
Central

East

South

West

Sales by Region



Order

22K

Sales

1.6M

Profit

175K

Ship Day

4

Sale by Month

Year ● 2019 ● 2020

0.2M

0.1M

0.0M

January February March April May June July August September October November December

Sales by Ship Mode

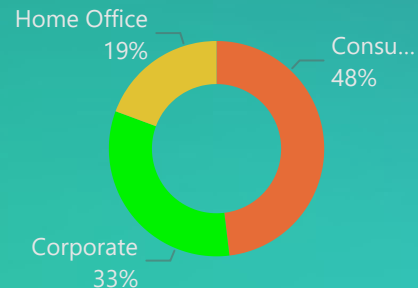
Standard Cl... 0.33M

Second Class 0.11M

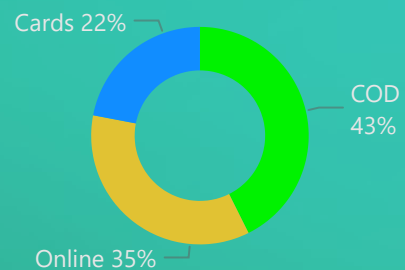
First Class 0.08M

Same Day 0.03M

Sales by Segment



Sales by Payment Mode



Profit by Month

Year ● 2019 ● 2020

20K

10K

0K

January February March April May June July August September October November December

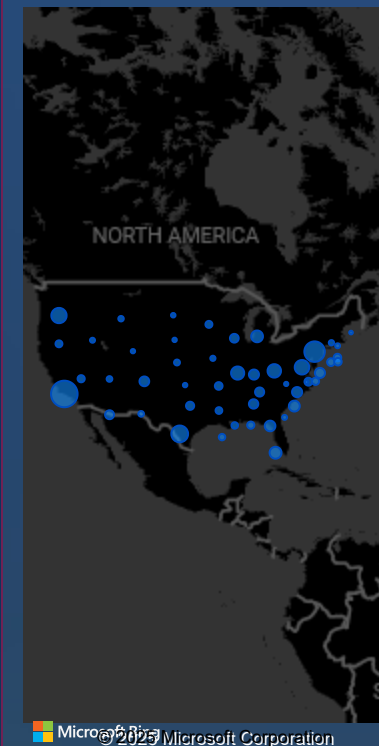
Sales by Category

Office Supp... 0.64M

Technology 0.47M

Furniture 0.45M

Profit and Sales by State



Sales by Sub Category

Phones 0.20M

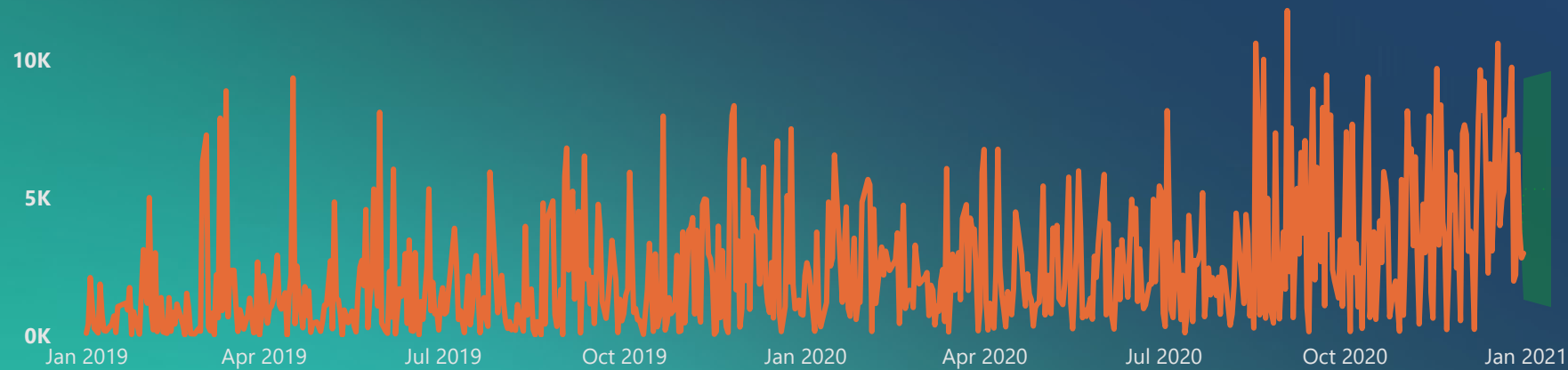
Chairs 0.18M

Binders 0.17M

Storage 0.15M

Super Store Sales Forecast - 15 Days Forecast

Sales Forecast - 15 days



Sales Forecast - 15 days



Sales by State

