

# EMPLOYEE RESIGNATION DASHBOARD

Education  
All

Employee Count

1,470

Attrition\_count

237

Attrition\_rate

16.12%

Active Employee

1,233

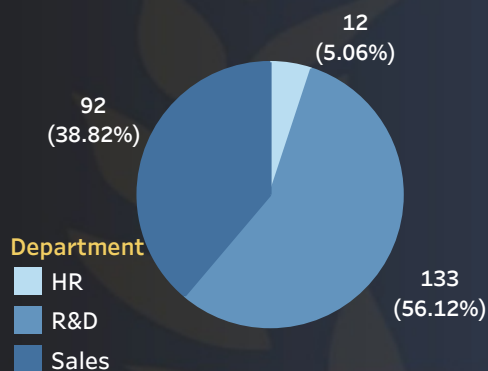
Avg. Age

37

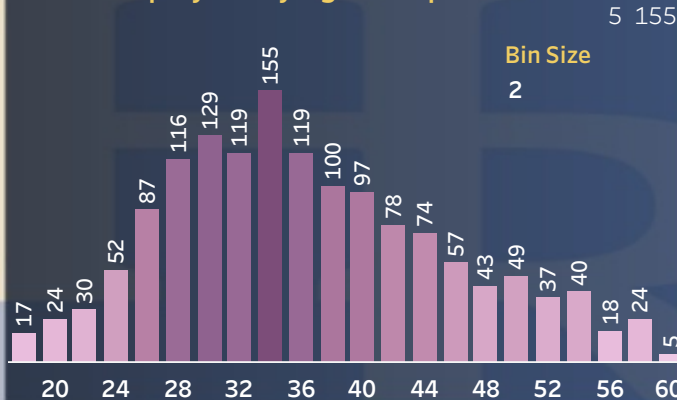
Attrition by Gender

Female 87  
Male 150

## Department wise Attrition



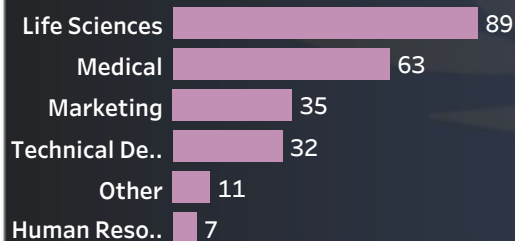
## No. of Employees by Age Group



## Job Satisfaction Rating

Job Role	Job Satisfaction				Grand ..
	1	2	3	4	
Healthcare ..	26	19	43	43	131
Human Res..	10	16	13	13	52
Laboratory ..	56	48	75	80	259
Manager	21	21	27	33	102
Manufactur..	26	32	49	38	145
Research Di..	15	16	27	22	80
Research Sc..	54	53	90	95	292
Sales Execu..	69	54	91	112	326
Sales Repre..	12	21	27	23	83
Grand Total	289	280	442	459	1,470

## Education Field wise Attrition



## Attrition Rate by Gender For different Age group

