

## Zetta Health Academy Curso Dashboards com Shiny

Trabalho: Semana04 – R para manipulação e visualização de dados  
Cláudia Ravaglia

### Projeto Final

Utilizado o *shinydashboards*, porém adotei os itens que estavam referenciados no bs4dash e utilizei o meu último projeto adicionando os pontos do projeto final.

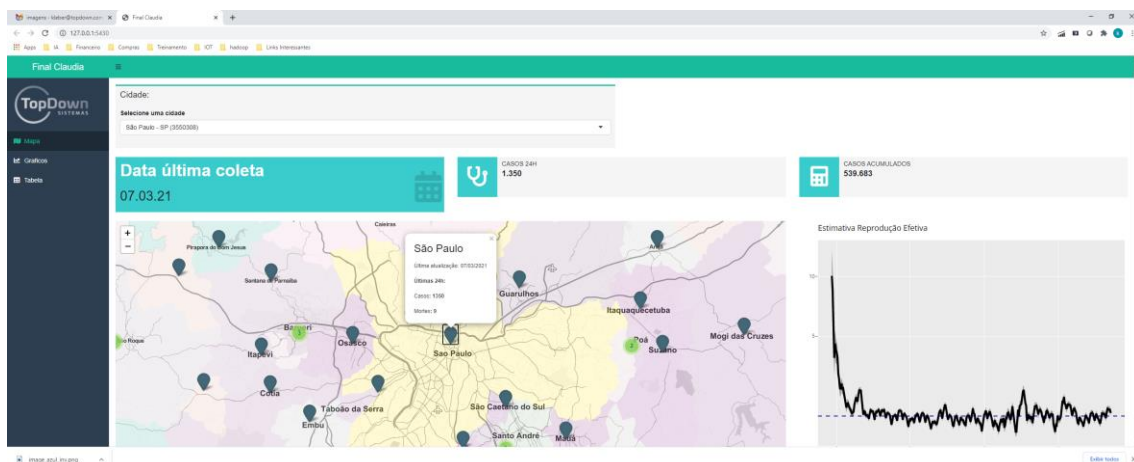
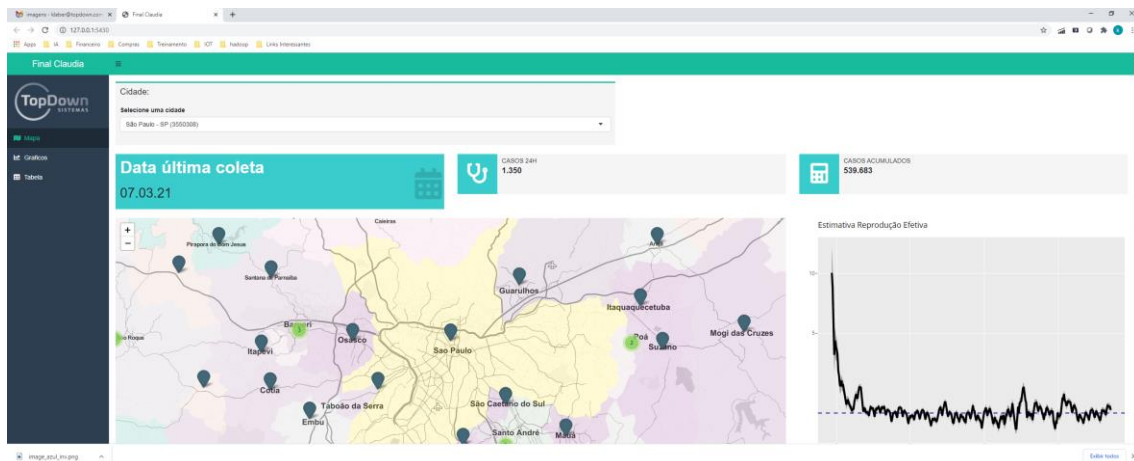
### Adaptar Template

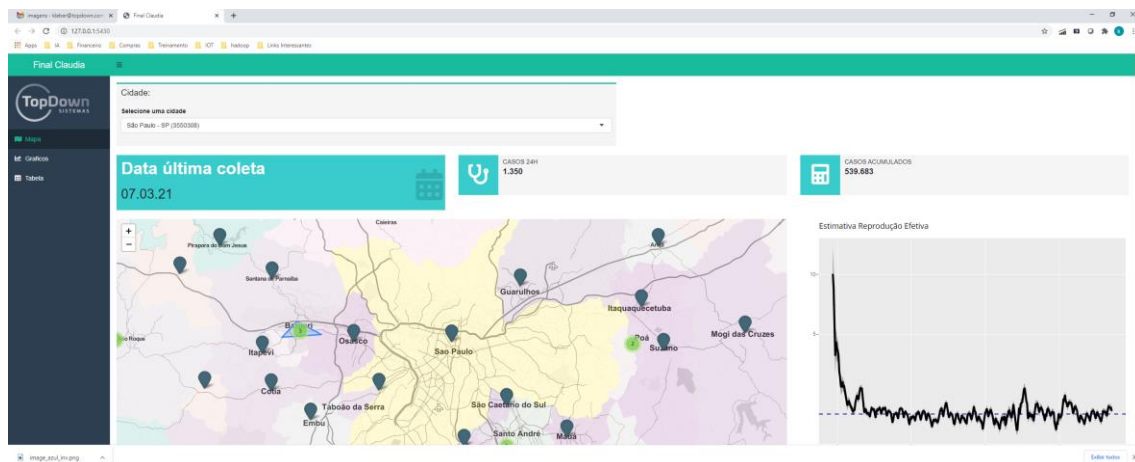
Adicionar Logotipo

Mudar o tema

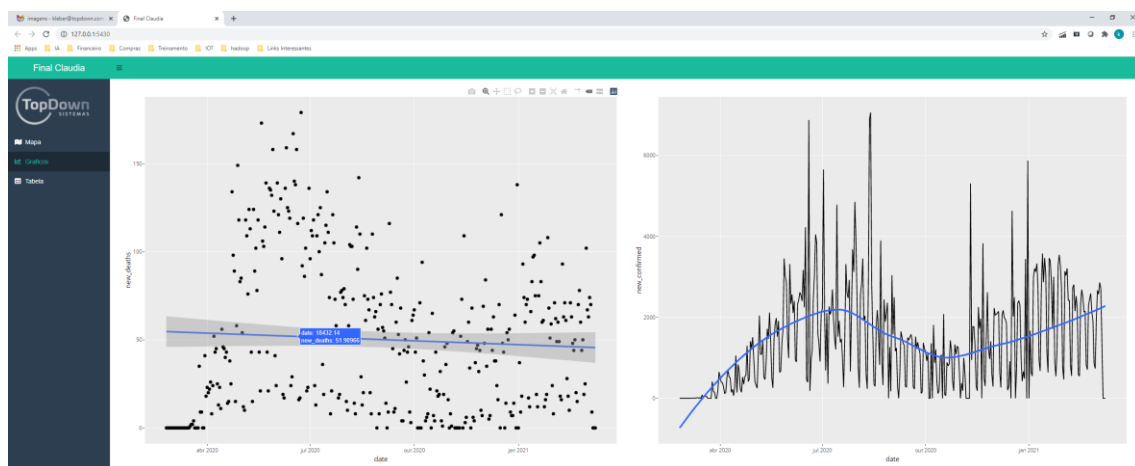
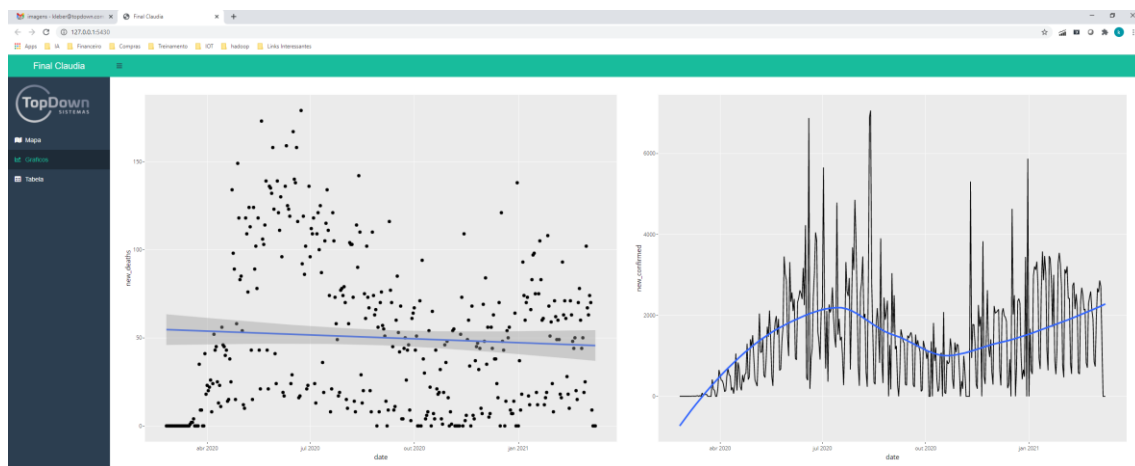
Customizar o mapa da aplicação Shine

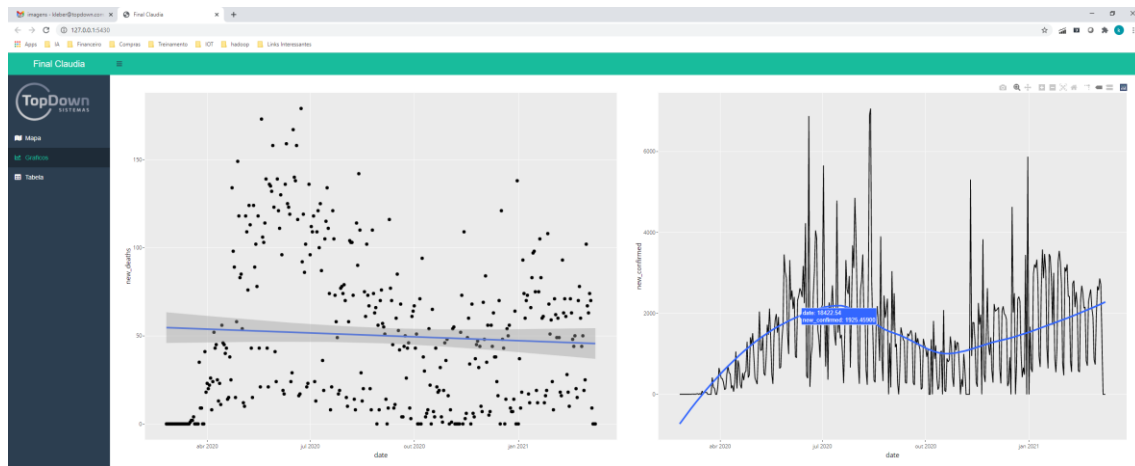
Adicionar infoboxes ou valueboxes





Adicionar dois mapas gráficos diferentes





Final Claudia

TopDown SYSTEMS

Dados COVID19

city	city_fips_code	date	epidemiological_week	estimated_population	estimated_population_2019	is_list	is_repeated	last_available_confirmed	last_available_confirmed_per_100k_inhabitants	last_available_date	last_available_death_rate	last_available_deaths	order_for_place
Adamantina	3500105	2021-03-07	202110	35111	35068	TRUE	FALSE	1540	4396.090	2021-03-07	0.0227	35	339
Adolfo	3500204	2021-03-07	202110	3554	3562	TRUE	FALSE	250	7034.328	2021-03-07	0.0240	6	312
Agual	3500303	2021-03-07	202110	35548	35305	TRUE	FALSE	1140	3105.675	2021-03-07	0.0193	22	319
Agudos	3500709	2021-03-07	202110	37401	37214	TRUE	FALSE	1610	4304.698	2021-03-07	0.0193	31	340
Alambari	3500758	2021-03-07	202110	9129	9225	TRUE	FALSE	233	3801.999	2021-03-07	0.0300	7	326
Athiido	3500808	2021-03-07	202110	4184	4166	TRUE	FALSE	140	3546.080	2021-03-07	0.0286	4	293
Ataí	3500907	2021-03-07	202110	4196	4160	TRUE	FALSE	82	1908.911	2021-03-07	0.0610	5	296
Atibaia	3501004	2021-03-07	202110	16203	16184	TRUE	FALSE	510	3147.565	2021-03-07	0.0294	15	299
Atibaia	3501103	2021-03-07	202110	4088	4099	TRUE	FALSE	161	3908.356	2021-03-07	0.0248	4	303
Atibaia	3501152	2021-03-07	202110	16787	16628	TRUE	FALSE	699	3734.623	2021-03-07	0.0300	21	300

Showing 1 to 10 of 648 entries

## Código adicionado do GitHub

master 2 branches 0 tags

This branch is 1 commit ahead, 27 commits behind zetta-academy:master. Pull request Compare

ravagliaci Add files via upload 31997a5 1 minute ago 31 commits

- assets add assets, improve folder structure 4 months ago
- modelo\_projeto\_final fix conflicts last month
- semana\_01 adicionar template do aplicativo para semana 2 last month
- semana\_02 adicionar template do aplicativo para semana 2 last month
- semana\_04/modelo\_shinydashboards Add files via upload 1 minute ago
- .gitignore Initial commit 6 months ago
- LICENSE add folders and project structure 4 months ago
- README.md Update README.md last month
- pacotes\_curso.R add r basics last month

README.md

About

Curso de criação de dashboards com Shiny.

Readme

MIT License

Releases

No releases published

Create a new release

Packages

No packages published

Publish your first package

Languages

R 99.3% CSS 0.7%

