

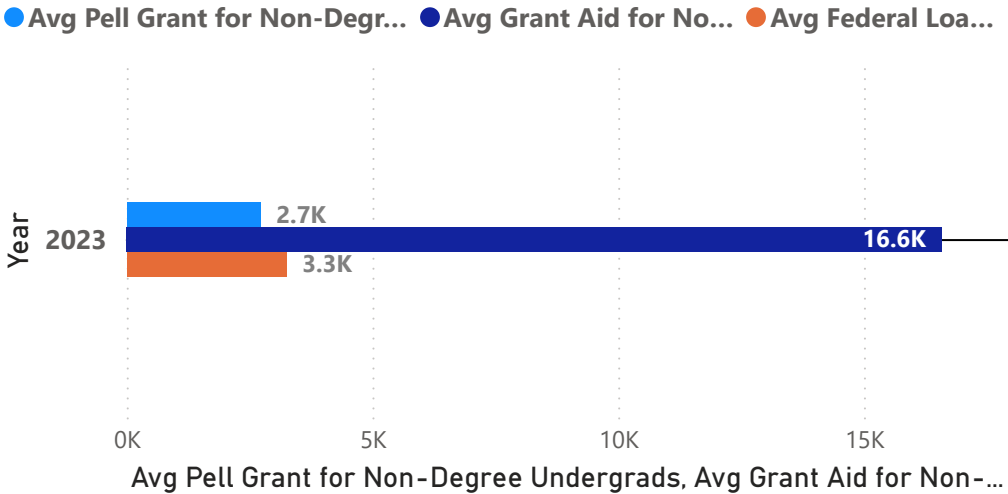
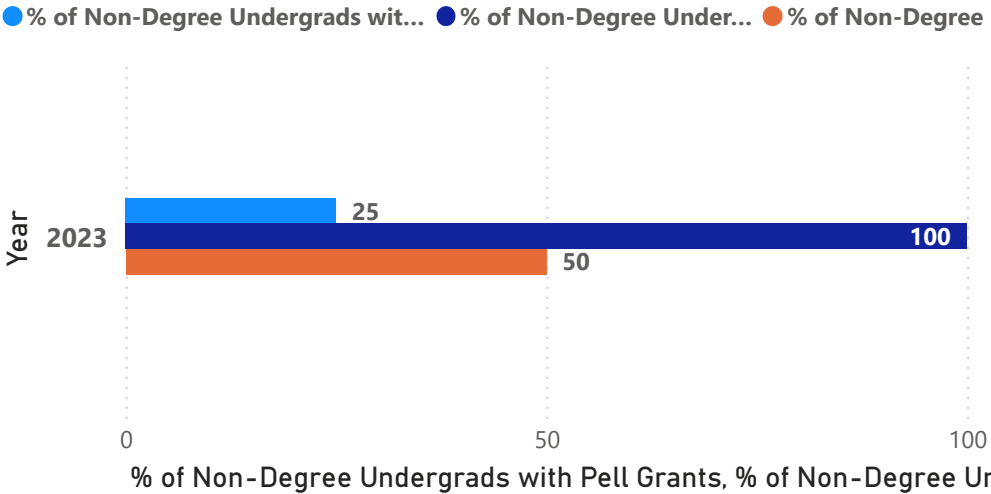


Student Financial Aid

Percentage of Non-Degree Undergrads Receiving Grant, Pell, and Federal Loan Aid. (2023)

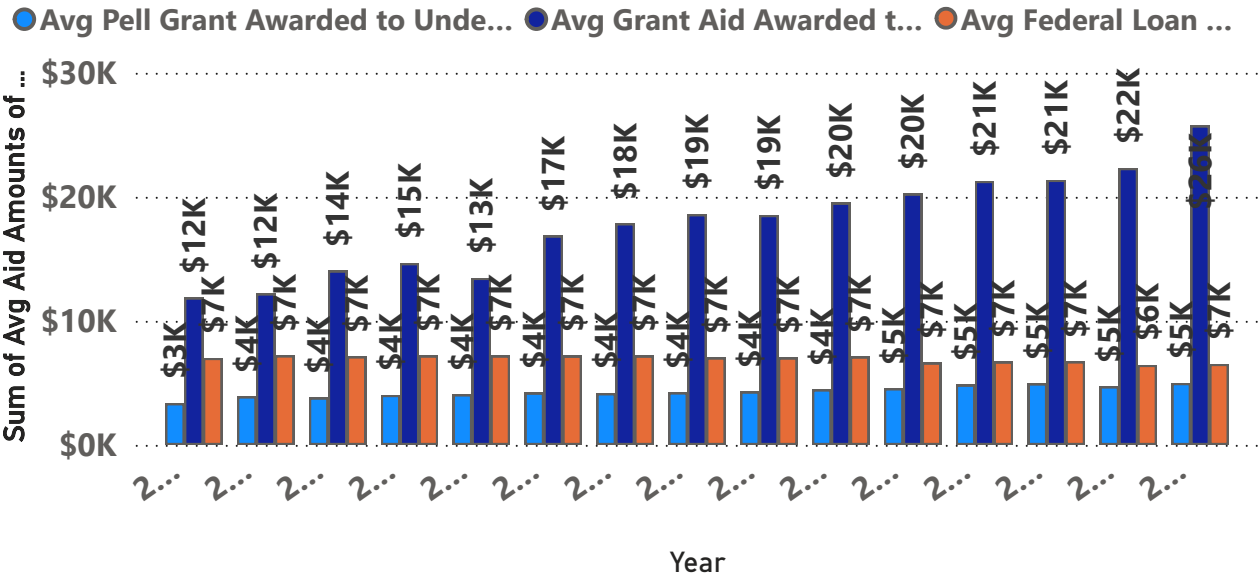
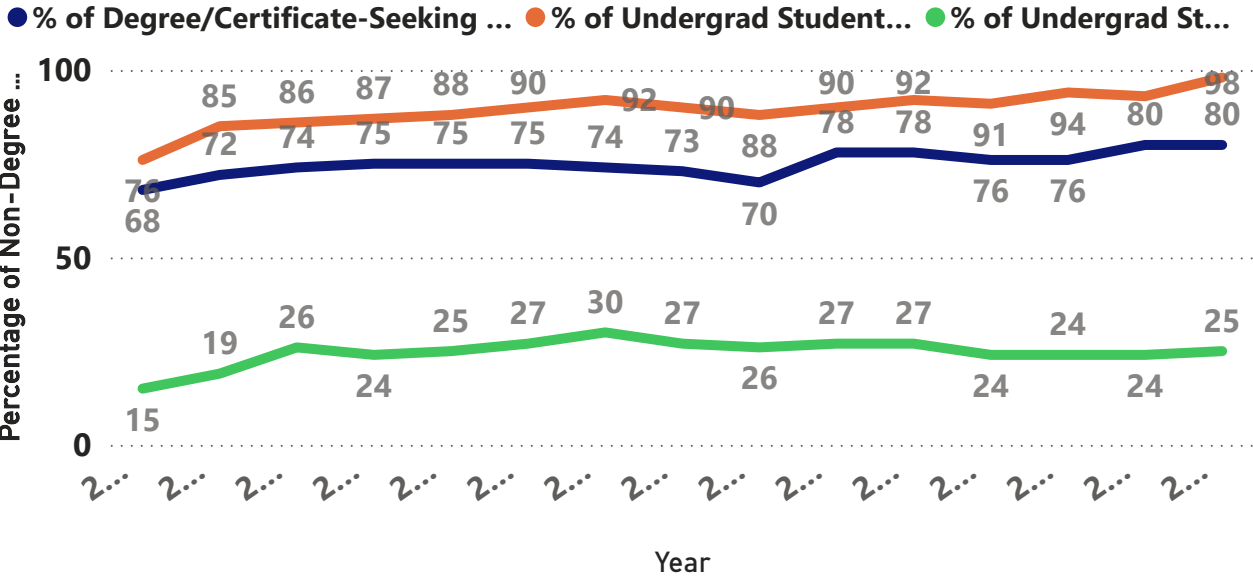
Average Grant, Pell, and Federal Loan Aid for Non-Degree Undergrads (2023)

Year ▼
All ▼



Percentage of Degree/certificate Undergrads Receiving Grant, Pell, and Loan Aid.

Avg Aid Amounts of Degree/certificate Undergrads Receiving Grant, Pell, and Loan Aid.



Degree/certificate-seeking undergraduate students

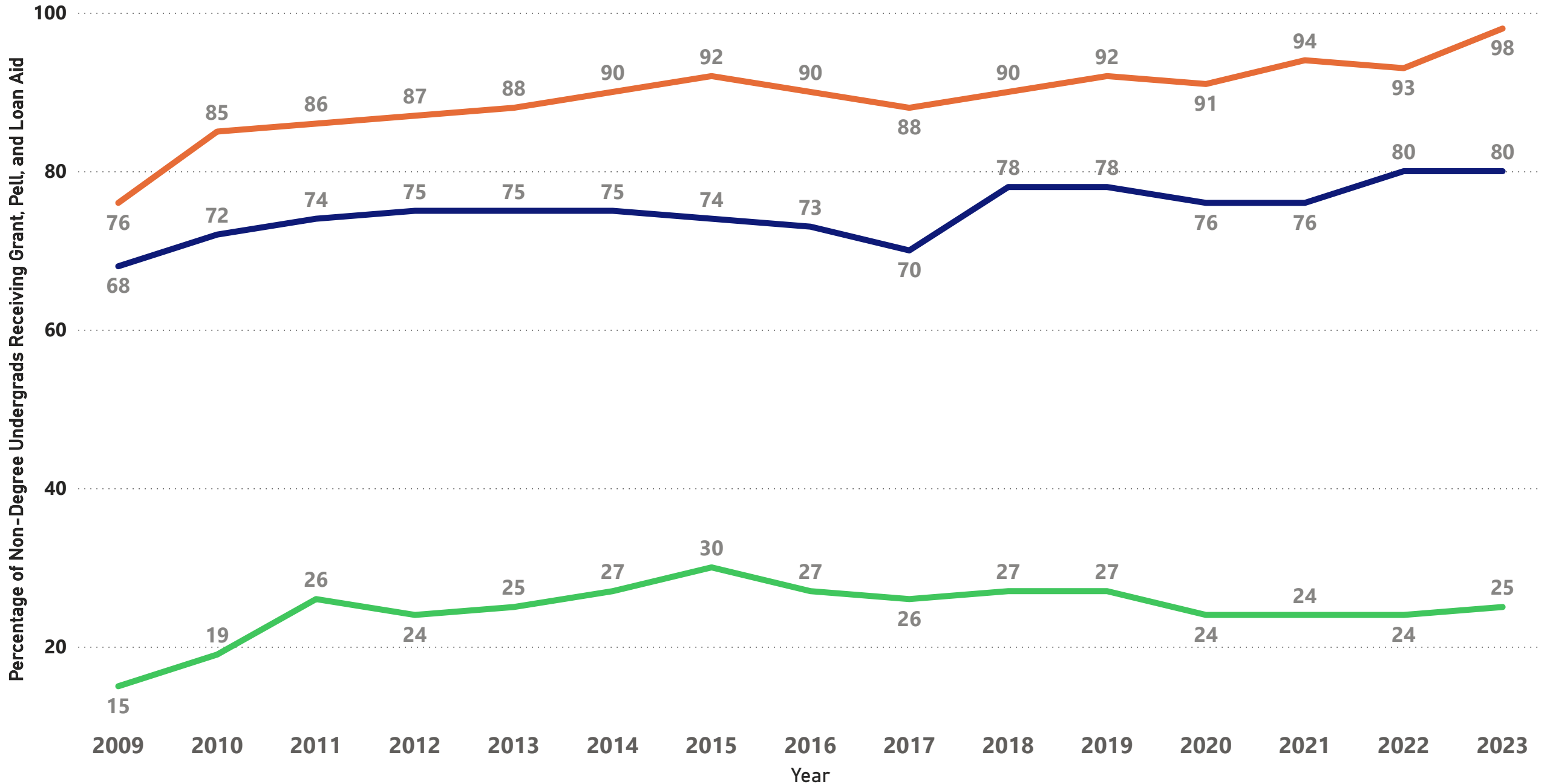
Year	% of Undergrad Students with Grant Aid	Avg Grant Aid Awarded to Undergrad Students	% of Undergrad Students with Pell Grants	Avg Pell Grant Awarded to Undergrad Students
2023	98	\$25,734	25	\$4,966
2022	93	\$22,299	24	\$4,697
2021	94	\$21,350	24	\$4,935
2020	91	\$21,260	24	\$4,833
2019	92	\$20,239	27	\$4,539
2018	90	\$19,506	27	\$4,451
2017	88	\$18,512	26	\$4,279
2016	90	\$18,578	27	\$4,213
2015	92	\$17,845	30	\$4,143
2014	90	\$16,856	27	\$4,192
2013	88	\$13,446	25	\$4,055
2012	87	\$14,631	24	\$4,005
2011	86	\$14,034	26	\$3,793
2010	85	\$12,192	19	\$3,890
2009	76	\$11,862	15	\$3,338

Non-degree/non-certificate-seeking undergraduate students

Year	% of Non-Degree Undergrads with Grant Aid	Avg Grant Aid for Non-Degree Undergrads	% of Non-Degree Undergrads with Pell Grants	Avg Pell Grant for Non-Degree Undergrads
2023	100	16588	25	2722

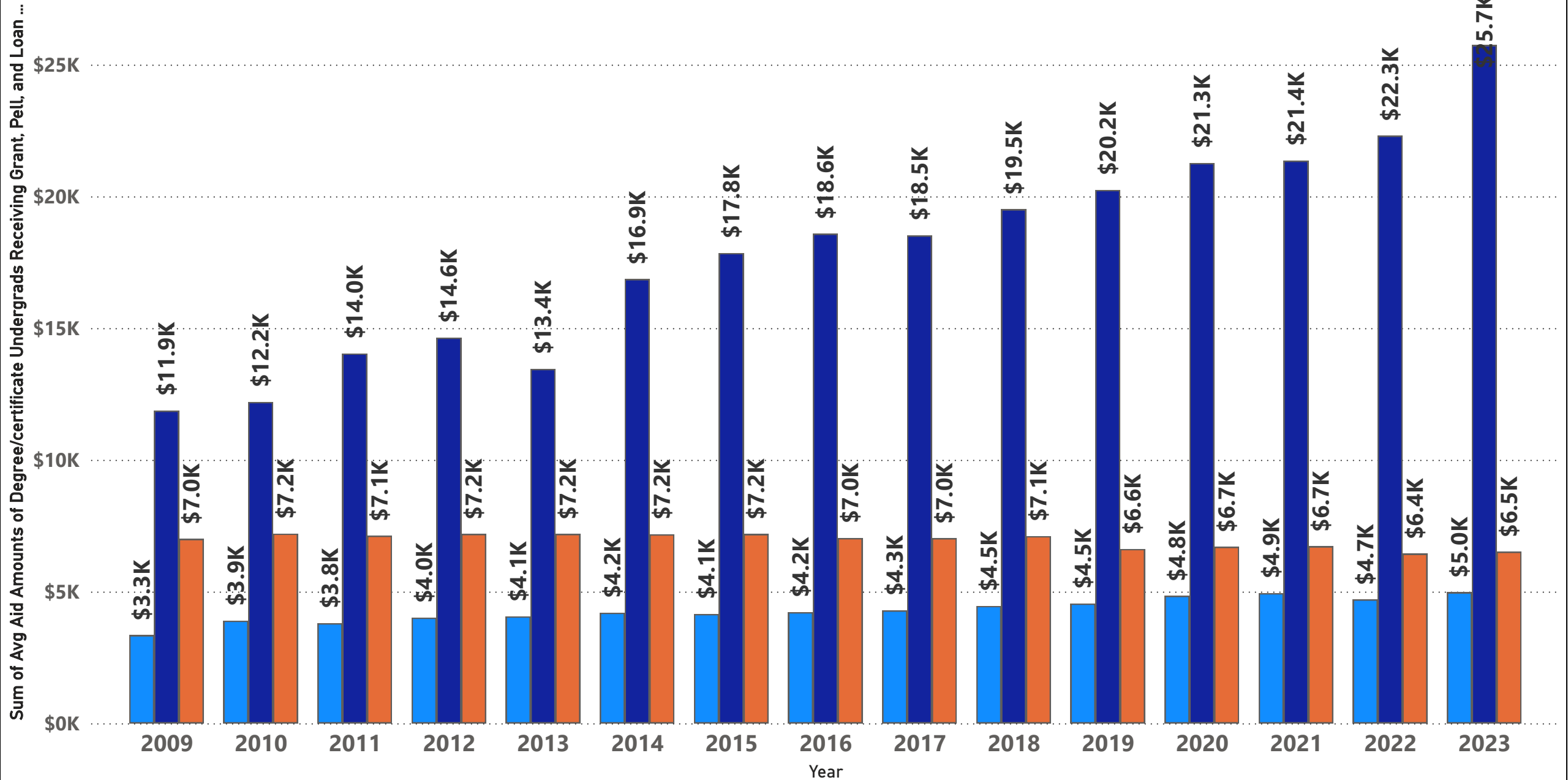
Percentage of Degree/certificate Undergrads Receiving Grant, Pell, and Loan Aid.

● % of Degree/Certificate-Seeking Students with Federal Loans ● % of Undergrad Students with Grant Aid ● % of Undergrad Students with Pell Grants



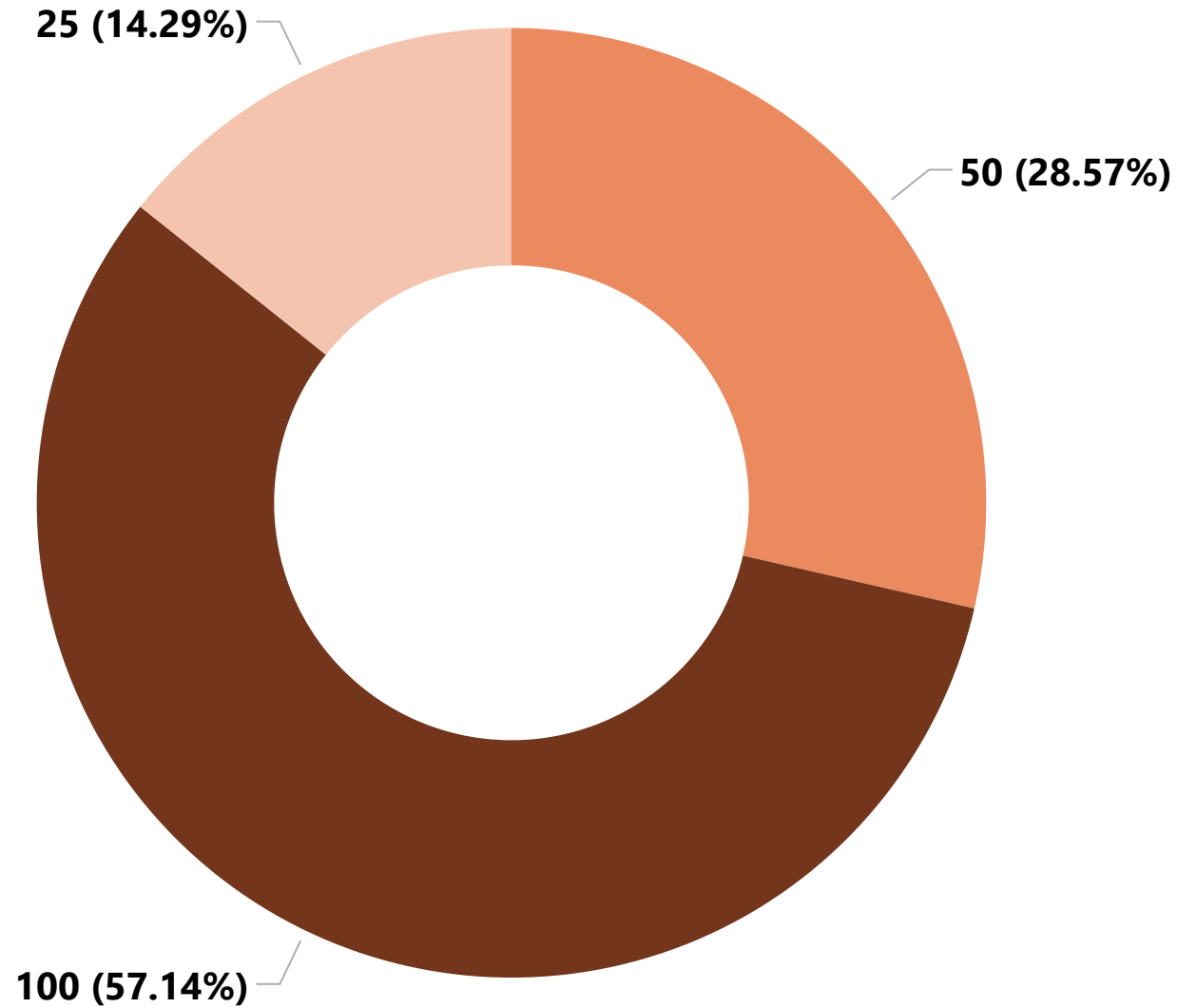
Avg Aid Amounts of Degree/certificate Undergrads Receiving Grant, Pell, and Loan Aid.

● Avg Pell Grant Awarded to Undergrad Students ● Avg Grant Aid Awarded to Undergrad Students ● Avg Federal Loan Awarded to Degree/Certificate-Seeking Students



Percentage of Non-Degree Undergrads Receiving Grant, Pell, and Federal Loan Aid. (2023)

● % of Non-Degree Undergrads with Federal Loans ● % of Non-Degree Undergrads with Grant Aid ● % of Non-Degree Undergrads with Pell Grants



Average Grant, Pell, and Federal Loan Aid for Non-Degree Undergrads (2023)

● Avg Federal Loan for Non-Degree Undergrads ● Avg Grant Aid for Non-Degree Undergrads ● Avg Pell Grant for Non-Degree Undergrads

Avg Grant Aid for Non-Degree Undergrads

Avg Federal Loan for Non-Degree Undergrads

3K

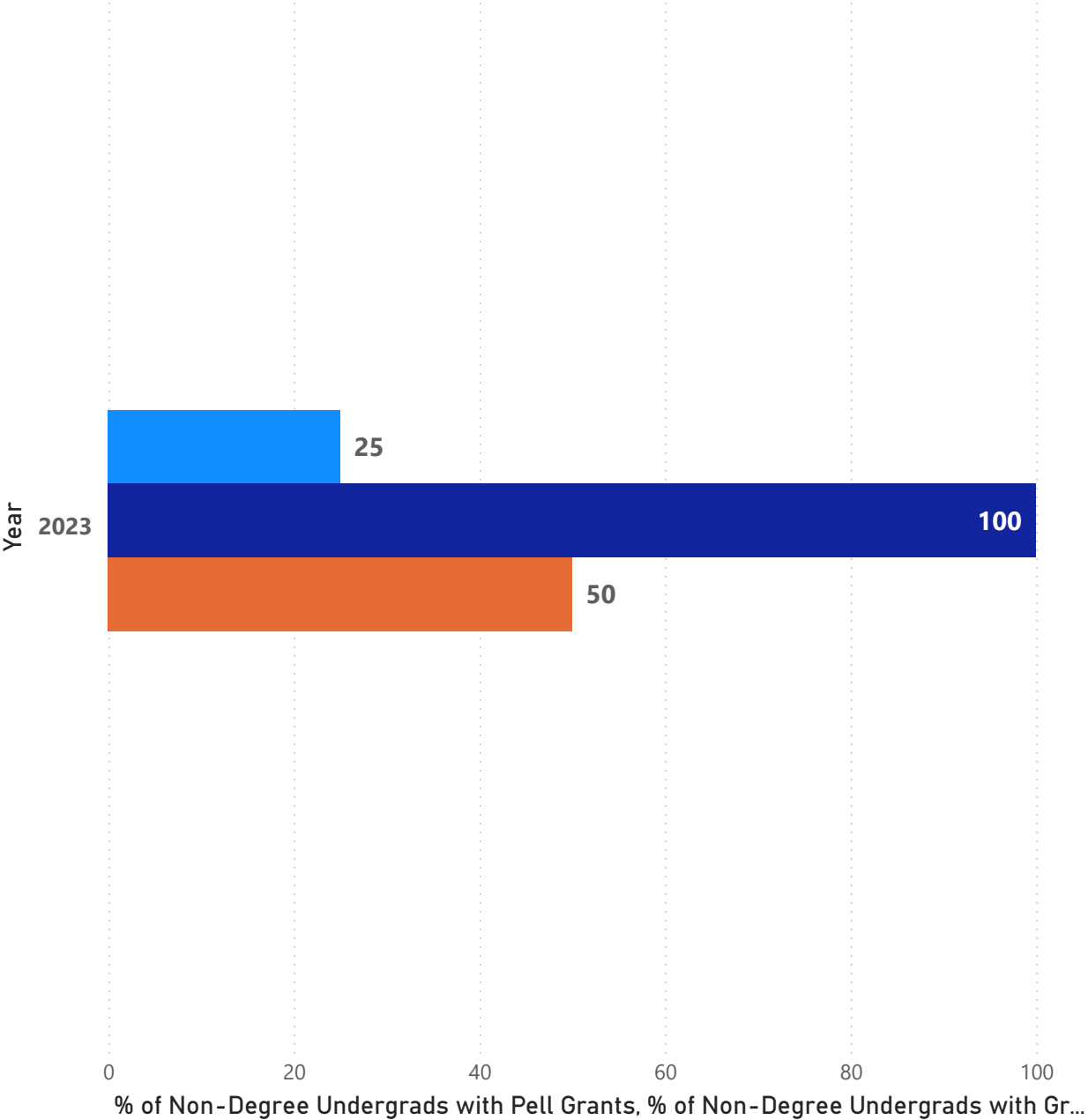
Avg Pell Grant for Non-Degree Undergrads

17K

3K

Percentage of Non-Degree Undergrads Receiving Grant, Pell, and Federal Loan Aid. (2023)

● % of Non-Degree Undergrads with Pell Grants ● % of Non-Degree Undergrads with Grants ● % of Non-Degree Undergrads with Federal Loans



Average Grant, Pell, and Federal Loan Aid for Non-Degree Undergrads (2023)

● Avg Pell Grant for Non-Degree Undergrads ● Avg Grant Aid for Non-Degree Undergrads ● Avg Federal Loan for Non-Degree Undergrads

