



Cancer Performance Analysis Dashboard

Target Type

- ☐ 31 Day
☐ 62 Day Std

Wait Day

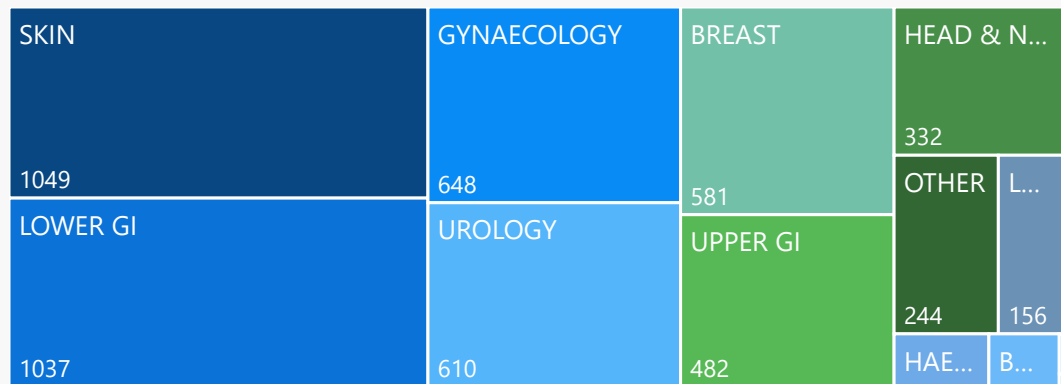
-54 332

Days Since Tracked

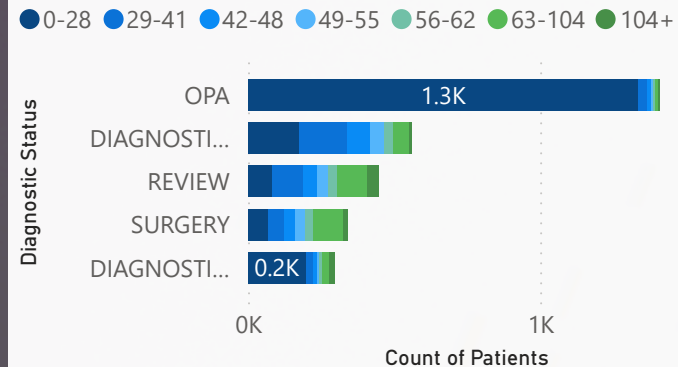
- ☐ <=7
☐ >7

5334

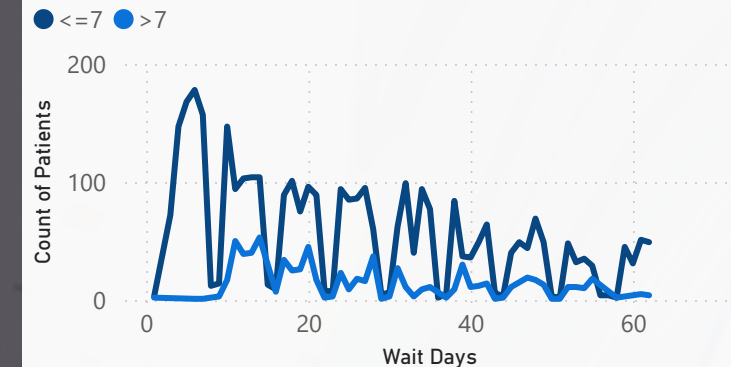
Tumour Groups



Diagnostic Status | Tumour Group

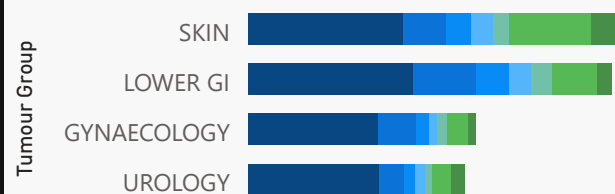


Patient Wait Days | Days Since Tracked

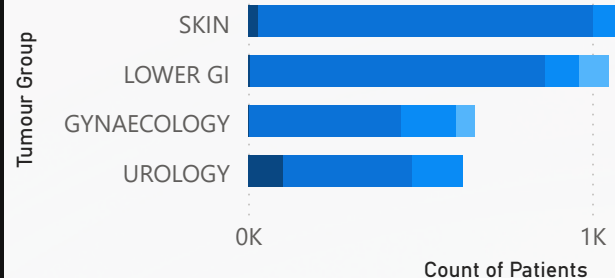


Tumour Group | Wait Days and Pathway Type

Wait Days: 0-28, 29-41, 42-48, 49-55, 56-62, 63-104



Target Type: 31 Day, 62 Day Std, 62 Day Urgen..., 62DayScree...



28 Day Breach Breakdown | Tumour Group

Tumour Group		January	February	March	April	May	June	July	August	September	October	November	December	Total
SKIN	29		1	3	2	6	13	47	112	240	339	274	2	1068
LOWER GI	6				2	5	6	22	67	196	498	247		1049
GYNAECOLOGY	3	1		3		5	5	9	28	85	305	215		659
UROLOGY	103	1	2		3	2	12	18	36	66	202	178	2	625
BREAST	26					2	3	6	24	45	179	298		583
UPPER GI	8		1	1	3	4	8	30	51	90	180	120		496
HEAD & NECK	4					1	2	3	12	38	132	142		334
OTHER								3	12	33	132	64		244
LUNG	7	1					1	3	15	16	44	69		156
HAEMATOLOGY	4						1	1		8	28	25		67
BRAIN/CNS											15	34		49
PAEDIATRICS											2	1		3
SARCOMA									1					1
Total	190	3	4	7	10	25	51	142	358	817	2056	1667	4	5334