

The Skyscraper Center

The Global Tall Building Database of the CTBUH



This PDF was downloaded from The Skyscraper Center on 2019/06/10 UTC
For the most up to date version, please visit <http://skyscrapercenter.com>

Building List

United States, All Companies, All Heights, 1885-No Max. Year

	Completed	Architecturally Topped Out	Structurally Topped Out	Under Construction	On Hold	Never Completed	Proposed	Vision	Demolished
#	Building Name	City	Height (m)	Height (ft)	Floors	Completion	Material	Use	
1	One World Trade Center	New York City	541.3	1,776	94	2014	composite	office	
2	Central Park Tower	New York City	472.4	1,550	98	2020	concrete	residential / hotel / retail	
3	Willis Tower	Chicago	442.1	1,451	108	1974	steel	office	
4	111 West 57th Street	New York City	435.3	1,428	82	2020	concrete	residential	
5	One Vanderbilt	New York City	427	1,401	58	2021	composite	office	
6	432 Park Avenue	New York City	425.7	1,397	85	2015	concrete	residential	
7	Trump International Hotel & Tower	Chicago	423.2	1,389	98	2009	concrete	residential / hotel	
8	30 Hudson Yards	New York City	386.6	1,268	73	2019	steel/concrete	office / retail	
9	Empire State Building	New York City	381	1,250	102	1931	steel	office	
10	Bank of America Tower	New York City	365.8	1,200	55	2009	composite	office	
11	45 Broad Street	New York City	365.8	1,200	68	2021	concrete	residential / education	
12	Vista Tower	Chicago	362.9	1,191	101	2020	concrete	residential / hotel	
13	Aon Center	Chicago	346.3	1,136	83	1973	steel	office	
14	875 North Michigan Avenue	Chicago	343.7	1,128	100	1969	steel	residential / office	
15	Comcast Technology Center	Philadelphia	341.7	1,121	59	2018	composite	hotel / office	
16	Wilshire Grand Center	Los Angeles	335.3	1,100	73	2017	composite	hotel / office	
17	3 World Trade Center	New York City	328.9	1,079	69	2018	composite	office	
18	Salesforce Tower	San Francisco	326.1	1,070	61	2018	composite	office	
19	9 DeKalb Avenue	New York City	324.9	1,066	73	2022	concrete	residential / office / retail	
20	53 West 53rd	New York City	320	1,050	77	2019	concrete	residential	
21	Chrysler Building	New York City	318.9	1,046	77	1930	steel	office	
22	New York Times Tower	New York City	318.8	1,046	52	2007	steel	office	
23	The Spiral	New York City	314.2	1,031	65	2021		office	
24	Bank of America Plaza	Atlanta	311.8	1,023	55	1992	composite	office	
25	U.S. Bank Tower	Los Angeles	310.3	1,018	73	1990	steel	office	
26	50 Hudson Yards	New York City	308.2	1,011	58	2022	concrete	office	
27	35 Hudson Yards	New York City	307.8	1,010	71	2019	concrete	residential / hotel	
28	The Franklin - North Tower	Chicago	306.9	1,007	60	1989	composite	office	
29	One57	New York City	306.1	1,004	75	2014	steel/concrete	residential / hotel	
30	JPMorgan Chase Tower	Houston	305.4	1,002	75	1982	composite	office	
31	One Manhattan West	New York City	303.3	995	67	2019	composite	office	
32	Two Prudential Plaza	Chicago	303.3	995	64	1990	concrete	office	
33	Wells Fargo Plaza	Houston	302.4	992	71	1983	steel	office	
34	4 World Trade Center	New York City	297.7	977	65	2014	composite	office	
35	Comcast Center	Philadelphia	296.7	974	57	2008	composite	office	
36	One Chicago Square East Tower	Chicago	295.4	969	76	2022	concrete	residential	
37	311 South Wacker Drive	Chicago	292.9	961	65	1990	concrete	office	
38	220 Central Park South	New York City	290.2	952	70	2019	concrete	residential	
39	70 Pine	New York City	290.2	952	67	1932	steel	office	
40	Key Tower	Cleveland	288.7	947	57	1991	composite	office	
41	One Liberty Place	Philadelphia	288	945	61	1987	steel	office	
42	3 Hudson Boulevard	New York City	286.5	940	53	2021	composite	office	
43	Two Manhattan West	New York City	285	935	56	2022	composite	office	
44	Columbia Center	Seattle	284.4	933	76	1984	composite	office	
45	The Trump Building	New York City	282.6	927	71	1930	steel	office	
46	30 Park Place	New York City	282.2	926	67	2016	concrete	residential / hotel	

#	Building Name	City	Height (m)	Height (ft)	Floors	Completion	Material	Use
47	Bank of America Plaza	Dallas	260.7	859	72	1983	composite	office
48	601 Lexington	New York City	278.9	915	63	1977	steel	office
49	15 Hudson Yards	New York City	278.6	914	70	2019	concrete	residential
50	125 Greenwich Street	New York City	278	912	72	2020	concrete	residential
51	Oceanwide Center Tower 1	San Francisco	277.4	910	61	2021		residential / office
52	Williams Tower	Houston	274.6	901	64	1982	steel	office
53	NEMA Chicago	Chicago	273.1	896	76	2019	concrete	residential
54	99 Hudson Street	Jersey City	271	889	76	2019	concrete	residential / retail
55	Renaissance Tower	Dallas	270.1	886	56	1986	steel	office
56	10 Hudson Yards	New York City	267.7	878	52	2016	composite	office / retail
57	Bank of America Corporate Center	Charlotte	265.5	871	60	1992	concrete	office
58	Eight Spruce Street	New York City	265.2	870	76	2011	concrete	residential
59	900 North Michigan Avenue	Chicago	265	869	66	1989	concrete/steel	residential / residential / office / hotel
60	Chase Tower	Chicago	264.6	868	61	1969	steel	office
61	SunTrust Plaza	Atlanta	264.3	867	60	1992	concrete	office
62	Trump World Tower	New York City	262.4	861	72	2001	concrete	residential
63	425 Park Avenue	New York City	262.2	860	44	2019	composite	office
64	Water Tower Place	Chicago	261.9	859	74	1976	concrete	residential / hotel / retail
65	Aqua at Lakeshore East	Chicago	261.8	859	86	2009	concrete	residential / hotel
66	Aon Center	Los Angeles	261.5	858	62	1974	steel	office
67	Transamerica Pyramid Center	San Francisco	260	853	48	1972	composite	office
68	Rainier Square Tower	Seattle	259.1	850	58	2020	steel	residential / office
69	Comcast Building	New York City	259.1	850	70	1933	steel	office
70	Two Liberty Place	Philadelphia	258.5	848	58	1990	steel	residential / office
71	One Manhattan Square	New York City	258.2	847	72	2019	concrete	residential
72	Park Tower	Chicago	257.4	844	68	2000	concrete	residential / hotel
73	Devon Energy Center	Oklahoma City	257.2	844	52	2012	concrete	office
74	U.S. Steel Tower	Pittsburgh	256.3	841	64	1970	steel	office
75	One Bennett Park	Chicago	255.2	837	67	2018	concrete	residential
76	888 Brickell Plaza	Miami	254.2	834	56	2021		office
77	Panorama Tower	Miami	251.9	827	81	2018	concrete	residential / hotel / office
78	56 Leonard	New York City	250.2	821	57	2016	concrete	residential
79	One Atlantic Center	Atlanta	249.9	820	50	1987	composite	office
80	The Legacy at Millennium Park	Chicago	249.3	818	73	2010	concrete	residential
81	Aston Martin Residences	Miami	249	817	66	2021	concrete	residential
82	Bank of America Tower	Chicago	249	817	56	2020	composite	office
83	CitySpire	New York City	248.1	814	75	1987	concrete	residential / office
84	28 Liberty	New York City	247.8	813	60	1961	steel	office / retail
85	181 Fremont	San Francisco	246.9	810	56	2018	steel	residential / office
86	4 Times Square	New York City	246.5	809	48	1999	steel	office
87	MetLife Building	New York City	246.3	808	59	1963	steel	office
88	Bloomberg Tower	New York City	245.6	806	54	2004	concrete/steel	residential / office
89	126 Madison Avenue	New York City	245.4	805	56	2021	concrete	residential
90	The Centrale	New York City	244.8	803	64	2019	concrete	residential
91	BNY Mellon Bank Center	Philadelphia	241.4	792	54	1990	composite	office
92	111 Murray Street	New York City	241.4	792	58	2018	concrete	residential
93	Woolworth Building	New York City	241.4	792	57	1913	steel	residential / office
94	IDS Center	Minneapolis	241.4	792	55	1973	composite	office
95	200 Clarendon	Boston	240.8	790	62	1976	steel	office
96	Four Seasons Hotel & Tower	Miami	240.4	789	64	2003	concrete	residential / hotel / office
97	Comerica Bank Tower	Dallas	239.9	787	60	1987	composite	office
98	Duke Energy Center	Charlotte	239.7	786	48	2010	concrete/steel	office
99	300 North LaSalle	Chicago	239.1	785	60	2009	composite	office
100	30 Hudson Street	Jersey City	238.1	781	42	2004	steel	office
101	520 Park Avenue	New York City	237.9	781	54	2018	concrete	residential
102	Bank of America Center	Houston	237.8	780	56	1983	steel	office

#	Building Name	City	Height (m)	Height (ft)	Floors	Completion	Material	Use
103	50 West	New York City	237.3	779	64	2018	concrete	residential
104	1 Worldwide Plaza	New York City	237.1	778	47	1989	steel	office
106	Skyline Tower	New York City	237.1	778	67	2022	concrete	residential
107	55 Hudson Yards	New York City	237.1	778	51	2018	concrete	office
108	Madison Square Park Tower	New York City	237	778	61	2017	concrete	residential
109	Capella Tower	Minneapolis	236.5	776	56	1992	composite	office
110	Wells Fargo Center	Minneapolis	236.3	775	56	1988	composite	office
111	50 West 66th Street	New York City	236.2	775	52	2021		residential / other
112	1201 Third Avenue Tower	Seattle	235.3	772	55	1988	steel	office
113	191 Peachtree Tower	Atlanta	234.7	770	50	1992	composite	office
114	Three First National Plaza	Chicago	233.7	767	57	1981	composite	office
115	Southeast Financial Center	Miami	232.8	764	55	1983	composite	office
116	Heritage Plaza	Houston	232.3	762	53	1987	steel	office
117	Journal Squared 1	Jersey City	231.3	759	72	2020		residential
118	19 Dutch Street	New York City	231	758	63	2018	concrete	residential
119	Carnegie Hall Tower	New York City	230.7	757	60	1991	concrete	office
120	Grant Thornton Tower	Chicago	230.5	756	50	1992	composite	office
121	Enterprise Plaza	Houston	230.4	756	55	1980	composite	office
122	383 Madison Avenue	New York City	230.3	755	47	2001	steel	office
123	Queens Plaza Park	New York City	230.1	755	67	-	concrete	residential
124	609 Main at Texas	Houston	230.1	755	48	2017	concrete	office
125	130 William Street	New York City	230.1	755	61	2020	concrete	residential
126	Courtyard & Residence Inn Manhattan/Central P...	New York City	229.6	753	67	2013	concrete	hotel
127	AXA Center	New York City	229.2	752	51	1985	steel	office
128	One Penn Plaza	New York City	228.6	750	57	1972	steel	office
129	1251 Avenue of the Americas	New York City	228.6	750	54	1972	steel	office
130	Prudential Tower	Boston	228.6	750	52	1964	steel	office
130	Two California Plaza	Los Angeles	228.6	750	52	1992	steel	office
132	Time Warner Center North Tower	New York City	228.3	749	55	2004	concrete/steel	residential / hotel / office / retail
132	Time Warner Center South Tower	New York City	228.3	749	55	2004	concrete/steel	residential / office / retail
134	Gas Company Tower	Los Angeles	228.3	749	52	1991	steel	office
135	Goldman Sachs Headquarters	New York City	228.3	749	44	2010	steel	office
136	Four Seasons Hotel and Private Residences One...	Boston	227.2	746	61	2019	concrete	residential / hotel
137	60 Wall Street	New York City	227.1	745	55	1989	steel	office
138	One Astor Plaza	New York City	227.1	745	54	1972	composite	office
139	RSA Battle House Tower	Mobile	227.1	745	35	2007	steel/concrete	office
140	Blue Cross-Blue Shield Tower	Chicago	226.7	744	54	2010	composite	office
141	7 World Trade Center	New York City	226.5	743	49	2006	steel/concrete	office
142	One Liberty Plaza	New York City	226.5	743	54	1972	steel	office
143	Twenty Exchange	New York City	225.9	741	57	1931	steel	office
144	Centerpoint Energy Plaza	Houston	225.9	741	53	1996	steel	office
145	Two Union Square	Seattle	225.6	740	56	1989	composite	office
146	Three Logan	Philadelphia	225.3	739	55	1991	steel	office
147	Three World Financial Center	New York City	225.2	739	51	1986	steel	office
148	JPMorgan Chase Tower	Dallas	225	738	55	1987		office
149	ARO	New York City	224.8	738	62	2018	concrete	residential
150	Brickell Flatiron	Miami	224.3	736	64	2019	concrete	residential
151	Bank of America Plaza	Los Angeles	224	735	55	1975	steel	office
152	Texas Tower	Houston	224	735	47	2021		office
153	1540 Broadway	New York City	223.3	733	42	1990		office
154	1600 Smith Street	Houston	223.1	732	55	1984	steel	office
155	River Point	Chicago	223	732	52	2017	composite	office
156	Olympia Centre	Chicago	222.9	731	63	1986	concrete	residential / office
157	3 Manhattan West	New York City	222.5	730	64	2017	concrete	residential / retail
158	FMC Tower at Cira Centre South	Philadelphia	222.5	730	49	2017	composite	residential / office /

#	Building Name	City	Height (m)	Height (ft)	Floors	Completion	Material	Use
159	Detroit Marriott at the Renaissance Center	Detroit	221.5	727	70	1977	concrete	hotel
160	One Museum Park	Chicago	221.3	726	62	2009	concrete	residential
161	Times Square Tower	New York City	221.3	726	47	2004	steel	office
162	BNY Mellon Center	Pittsburgh	221	725	54	1983	steel	office
163	777 Tower	Los Angeles	221	725	53	1991	steel	office
164	Fulbright Tower	Houston	221	725	52	1982	composite	office
165	150 North Riverside	Chicago	220.8	724	51	2017	composite	office
166	Westin Peachtree Plaza	Atlanta	220.4	723	73	1976	concrete	hotel
167	Wells Fargo Tower	Los Angeles	220.4	723	54	1983	steel	office
168	Seattle Municipal Tower	Seattle	220.1	722	57	1990	steel	office
169	Fountain Place	Dallas	219.5	720	62	1986	steel	office
170	Ocean Resort Casino	Atlantic City	218.9	718	53	2012	concrete	hotel / casino
171	Figueroa at Wilshire	Los Angeles	218.5	717	52	1989	steel	office
172	Metropolitan Tower	New York City	218.2	716	68	1985	concrete	residential / office
173	252 East 57th Street	New York City	217.9	715	65	2016	concrete	residential
174	Republic Plaza	Denver	217.6	714	56	1984	steel	office
175	One Shell Plaza	Houston	217.6	714	50	1970	concrete	office
176	100 East 53rd Street	New York City	216.7	711	61	2018	concrete	residential
177	1801 California Plaza	Denver	216.1	709	52	1982	steel	office
178	Terminal Tower	Cleveland	215.8	708	52	1928	steel	office
179	JPMorgan Chase Tower	New York City	215.5	707	52	1960	steel	office
180	General Motors Building	New York City	214.9	705	50	1968	steel	office
181	One Thousand Museum	Miami	214.6	704	61	2019	concrete	residential
182	Marquis	Miami	214	702	63	2009	concrete	residential / hotel
183	25 Park Row	New York City	214	702	54	2019	concrete	residential
184	Salesforce Tower	Indianapolis	213.7	701	49	1990	steel	office
185	Jersey City Urby	Jersey City	213.5	700	70	2016	concrete	residential
186	Metropolitan Life Tower	New York City	213.4	700	50	1909	steel	office
187	City National Tower	Los Angeles	213.1	699	52	1971	steel	office
187	Paul Hastings Tower	Los Angeles	213.1	699	52	1971	steel	office
189	Wells Fargo Center	Denver	212.8	698	50	1983	composite	office
190	500 Fifth Avenue	New York City	212.5	697	59	1931	steel	office
191	Georgia Pacific Tower	Atlanta	212.5	697	51	1981	steel	office
191	One Shell Square	New Orleans	212.5	697	51	1972	composite	office
193	Brooklyn Point	New York City	212.1	696	57	2020	concrete	residential
194	AMA Plaza	Chicago	211.8	695	52	1972	composite	office
195	345 California Center	San Francisco	211.8	695	48	1986	steel	hotel / office
196	Americas Tower	New York City	210.9	692	48	1992	steel	office
197	Promenade II	Atlanta	210.6	691	40	1989		office
198	1400 Smith Street	Houston	210.5	691	50	1983	steel	office
199	Winthrop Center	Boston	210.5	691	48	2022		residential / office
200	Solow Building	New York City	210	689	49	1974	steel	office
201	Marine Midland Building	New York City	209.7	688	52	1967	steel	office
202	The Independent	Austin	209.7	688	58	2019	concrete	residential
203	55 Water Street	New York City	209.4	687	53	1972	steel	office
204	277 Park Avenue	New York City	209.4	687	50	1963	steel	office
205	The Beekman Hotel & Residences	New York City	209.4	687	47	2017	concrete	residential / hotel
206	Trammel Crow Center	Dallas	209.1	686	50	1984		office
207	Waldorf Astoria Chicago	Chicago	209	686	60	2009	concrete	residential / hotel
208	Three Allen Center	Houston	208.8	685	50	1980	steel	office
209	1585 Broadway	New York City	208.8	685	42	1989		office
210	Random House Tower	New York City	208.5	684	52	2003	steel	residential / office
211	The Austonian	Austin	208.2	683	56	2010	concrete	residential
212	Four Seasons Hotel	New York City	207.9	682	52	1993	concrete	hotel
213	111 South Wacker	Chicago	207.6	681	51	2005	composite	office
214	Millennium Tower	Boston	207.5	681	54	2016	concrete	residential
215	181 West Madison	Chicago	207.3	680	50	1990	composite	office
216	71 South Wacker	Chicago	207.1	679	48	2005	composite	office

#	Building Name	City	Height (m)	Height (ft)	Floors	Completion	Material	Use
217	LyondellBassell Tower	Houston	206.8	678	47	1978	composite	office
218	AT&T Building	Atlanta	206.4	677	47	1980	concrete	office
219	Sky	New York City	206	676	61	2015	concrete	residential
220	McGraw-Hill Building	New York City	205.4	674	51	1972	steel	office
221	Resorts World Las Vegas Tower I	Las Vegas	205.4	674	57	2020	concrete	hotel / casino
222	One Magnificent Mile	Chicago	205.1	673	57	1983	concrete	residential / office
223	One Grand Central Place	New York City	205.1	673	53	1930	steel	office
224	One Court Square	New York City	205.1	673	50	1990	steel	office
225	Barclay Tower	New York City	205.1	673	56	2007	concrete	residential
226	277 Fifth Avenue	New York City	205	673	55	2018	concrete	residential
227	340 on the Park	Chicago	204.9	672	64	2007	concrete	residential
228	Paramount Plaza	New York City	204.2	670	48	1970	steel	office
229	One Seaport	New York City	204.2	670	60	2019	concrete	residential
230	200 Amsterdam Avenue	New York City	203.6	668	55	2020	concrete	residential
231	77 West Wacker Drive	Chicago	203.6	668	49	1992	composite	office
232	33 South 6th Street	Minneapolis	203.6	668	52	1983	concrete	office
233	Wolf Point East Tower	Chicago	203.5	668	60	2019	concrete	residential
234	BOK Tower	Tulsa	203.3	667	52	1975	steel	office
235	45 Park Place	New York City	203.3	667	43	2019	concrete	residential
236	The Ritz-Carlton Los Angeles	Los Angeles	203.3	667	54	2010	steel	residential / hotel
237	Sovereign	Atlanta	202.7	665	48	2008	concrete	residential / office
238	Great American Tower at Queen City Square	Cincinnati	202.7	665	40	2011	composite	office
239	Trump Tower	New York City	202.4	664	58	1982	concrete	residential / office
240	First City Tower	Houston	201.8	662	47	1984		office
241	Hearst Tower	Charlotte	200.8	659	47	2002	steel/concrete	office
242	200 Public Square	Cleveland	200.6	658	46	1985	steel	office
243	1180 Peachtree	Atlanta	200.2	657	41	2006	concrete	office
244	1700 Pacific	Dallas	199.7	655	50	1983		office
245	Wells Fargo Tower	Miami	199.5	655	47	2010	steel/concrete	office
246	One Wall Street	New York City	199.3	654	50	1932	steel	office
247	Silver Towers East	New York City	199.2	653	58	2009	concrete	residential
247	Silver Towers West	New York City	199.2	653	58	2009	concrete	residential
249	599 Lexington Avenue	New York City	199	653	51	1986	steel	office
250	UBS Tower	Chicago	198.6	652	50	2001	composite	office
251	712 5th Avenue	New York City	198.1	650	53	1990	steel	office
252	900 Biscayne Bay	Miami	198	650	63	2008	concrete	residential
253	Turnberry Ocean Club	Sunny Isles Beach	197.8	649	52	2020	concrete	residential
254	Muse	Sunny Isles Beach	197.8	649	47	2018	concrete	residential
255	Residences by Armani Casa	Sunny Isles Beach	197.8	649	60	2019	concrete	residential
256	Elysee	Miami	197.8	649	57	2020	concrete	residential
257	Chanin Building	New York City	197.8	649	56	1929	steel	office
258	Capital One Tower	New Orleans	197.6	648	53	1985		office
259	Cityplex Central Tower	Tulsa	197.5	648	60	1979		office
260	245 Park Avenue	New York City	197.5	648	47	1967	steel	office
261	Richard J. Daley Center	Chicago	197.5	648	31	1965	steel	office
262	550 Madison Avenue	New York City	197.3	647	37	1983	steel	office
263	Metropolis Tower D	Los Angeles	197.2	647	58	2018	concrete	residential
264	55 East Erie	Chicago	197.2	647	56	2004	concrete	residential
265	Missoni Baia	Miami	196.9	646	57	2021	concrete	residential
266	The Mark	Seattle	196.8	646	41	2017	composite	hotel / office
267	Millennium Tower	San Francisco	196.6	645	58	2009	concrete	residential
268	Two World Financial Center	New York City	196.6	645	44	1986	steel	office
269	Thanksgiving Tower	Dallas	196.5	645	50	1982		office
270	Lake Point Tower	Chicago	196.5	645	70	1968	concrete	residential
271	1095 Avenue of the Americas	New York City	196.4	644	43	2007	steel	office
272	River East Center	Chicago	196.3	644	58	2001	concrete	residential
273	570 Lexington Avenue	New York City	196	643	50	1931	steel	office
273	Estates at Acqualina Tower 1	Sunny Isles Beach	196	643	50	2020	concrete	residential
273	Estates at Acqualina Tower 2	Sunny Isles Beach	196	643	50	2021	concrete	residential

#	Building Name	City	Height (m)	Height (ft)	Floors	Completion	Material	Use
276	Mansions at Acqualina	Sunny Isles Beach	196	643	46	2015	concrete	residential
277	The Palazzo	Las Vegas	195.7	642	53	2007	composite	hotel
278	The Ritz-Carlton Residences	Sunny Isles Beach	195.7	642	52	2019	concrete	residential
279	Porsche Design Tower	Sunny Isles Beach	195.4	641	57	2016	concrete	residential
280	Paramount Miami Worldcenter	Miami	195.4	641	60	2019	concrete	residential
281	Grand Plaza Apartments	Chicago	195.4	641	57	2003	concrete	residential
282	1 New York Plaza	New York City	195.1	640	50	1969	steel	office
283	Four Seasons Hotel & Private Residences	Denver	194.8	639	45	2010	concrete	residential / hotel
284	155 North Wacker	Chicago	194.6	638	45	2009	composite	office
285	1 MiMA Tower	New York City	194.6	638	63	2011	concrete	residential / hotel
286	Echo Brickell	Miami	194.2	637	57	2017	concrete	residential
287	825 South Hill	Los Angeles	194.2	637	49	2019	concrete	residential
288	1 Dag Hammarskjold Plaza	New York City	194.2	637	48	1972		office
289	Tower 28	New York City	194.2	637	57	2017	concrete	residential
290	Jade Signature	Sunny Isles Beach	193.9	636	57	2017	concrete	residential
291	Leo Burnett Building	Chicago	193.6	635	46	1989	composite	office
292	One PPG Place	Pittsburgh	193.6	635	40	1984	steel	office
293	One First National Center	Omaha	193.3	634	45	2002	composite	office
294	345 Park Avenue	New York City	193.3	634	44	1969	steel	office
295	BG Group Place	Houston	192.7	632	46	2011	concrete	office
296	Mercantile Building	New York City	192.6	632	48	1929	steel	office
297	Legacy Union	Charlotte	192.6	632	33	2019	concrete	office
298	Langham Place	New York City	192.6	632	59	2010	concrete	residential / hotel
299	The Heritage at Millennium Park	Chicago	192.4	631	57	2005	concrete	residential
300	Encore	Las Vegas	192.3	631	52	2008	concrete	hotel
301	Mint at Riverfront	Miami	192.3	631	55	2009	concrete	residential
302	W New York Downtown Hotel & Residences	New York City	192.1	630	57	2010	concrete	residential / hotel
303	Miami River	Miami	192	630	57	-	concrete	residential
304	Grace Plaza	New York City	192	630	50	1972	steel	office
304	Safeco Plaza	Seattle	192	630	50	1969	steel	office
306	801 Grand	Des Moines	192	630	44	1991		office
306	Home Insurance Plaza	New York City	192	630	44	1966	steel	office
308	Infinity at Brickell	Miami	192	630	52	2008	concrete	residential / office
309	101 Park Avenue	New York City	191.7	629	49	1982	concrete	office
309	Energy Plaza	Dallas	191.7	629	49	1983		office
311	Central Park Place	New York City	191.4	628	56	1988		residential
312	The Drever	Dallas	191.4	628	52	1965	steel	office
313	888 7th Avenue	New York City	191.4	628	45	1971	steel	office
314	NBC Tower	Chicago	191.1	627	37	1989		office
315	Oceanwide Center Tower 2	San Francisco	191	627	54	2021		residential / hotel
316	25 Columbus Drive	Jersey City	190.8	626	57	2021	concrete	residential
317	11 Hoyt Street	New York City	190.8	626	51	2020	concrete	residential
318	1345 Avenue of the Americas	New York City	190.5	625	50	1969	steel	office
319	Citigroup Center	Los Angeles	190.5	625	48	1979	steel	office
320	Miami Tower	Miami	190.5	625	47	1987	concrete	office
320	Waldorf Astoria New York	New York City	190.5	625	47	1931	steel	residential / hotel
322	G. Fred DiBona Jr. Building	Philadelphia	190.5	625	45	1990		office
322	San Felipe Plaza	Houston	190.5	625	45	1984		office
324	Rhodes State Office Tower	Columbus	190.2	624	41	1973		office
325	Avalon Willoughby Square	New York City	190.2	624	58	2015	concrete	residential
326	353 North Clark	Chicago	190	623	44	2009	composite	office
327	Trump Palace	New York City	189.9	623	54	1991	concrete	residential
328	One Kansas City Place	Kansas City	189.9	623	42	1988	concrete	office
329	Trump International Hotel & Tower 1	Las Vegas	189.6	622	64	2008	concrete	residential / hotel
330	One Madison Park	New York City	189.3	621	50	2010	concrete	residential
331	Olympic Tower	New York City	189	620	51	1976	concrete/steel	residential / office
332	644 Plaza	Los Angeles	188	618	42	1988	steel	office

#	Building Name	City	Height (m)	Height (ft)	Floors	Completion	Material	Use
332	111 Place	Los Angeles	189	620	44	1968	steel	office
333	Essex on the Park	Chicago	189	620	57	2019	concrete	residential
334	One Detroit Center	Detroit	188.7	619	43	1991		office
335	425 5th Avenue	New York City	188.3	618	55	2003	concrete	residential
336	Bank of America Tower	Jacksonville	188.1	617	42	1990		office
337	AT&T Building	Nashville	188.1	617	33	1994		office
338	The W Philadelphia and Element Philadelphia	Philadelphia	188	617	51	2019	concrete	hotel / hotel
339	1144 Fifteenth	Denver	188	617	40	2018	steel/concrete	office
340	Fifth Avenue Place	Pittsburgh	187.8	616	32	1987		office
341	919 3rd Avenue	New York City	187.6	615	47	1970		office
342	New York Life Building	New York City	187.5	615	33	1928	steel	office
343	Marina Blue	Miami	187.5	615	57	2007	concrete	residential
344	One Oxford Centre	Pittsburgh	187.5	615	45	1983		office
345	750 Seventh Avenue	New York City	187.5	615	35	1989		office
346	The Epic	New York City	187.4	615	58	2007	concrete	residential
347	Tower 49®	New York City	187.4	615	44	1985	steel/concrete	office
348	Eventi	New York City	187.2	614	46	2010	concrete	residential / hotel
349	Wynn Las Vegas	Las Vegas	187.2	614	45	2005	concrete	hotel / casino
350	OneEleven	Chicago	186.8	613	58	2014	concrete	residential
351	555Ten	New York City	186.5	612	52	2016	concrete	residential
352	Plaza on Brickell Tower I	Miami	185.9	610	56	2007	concrete	residential
353	Baccarat Hotel & Residences	New York City	185.9	610	46	2015	concrete	residential / hotel
354	Millennium Centre	Chicago	185.9	610	58	2003	concrete	residential
355	GLG Grand-Four Seasons	Atlanta	185.6	609	53	1992		residential / hotel
356	Credit Lyonnais Building	New York City	185.6	609	46	1964	steel	office
357	Chicago Place	Chicago	185.3	608	49	1991	concrete	residential / retail
358	City Centre	Seattle	184.8	606	44	1989	steel	office
359	KPMG Tower	Los Angeles	184.8	606	45	1984	steel	office
360	ExxonMobil Building	Houston	184.7	606	44	1963	steel	office
361	Park Tower at Transbay	San Francisco	184.5	605	43	2018	steel/concrete	office
362	One Rincon Hill South Tower	San Francisco	184.4	605	54	2008	concrete	residential
363	Chicago Board of Trade	Chicago	184.4	605	44	1930	steel	office
364	The Orion	New York City	184.1	604	60	2006	concrete	residential
365	Federal Reserve Building	Boston	184	604	32	1978		office
366	Cosmopolitan Casino Spa Tower	Las Vegas	184	604	52	2010	concrete/steel	hotel
367	Cosmopolitan Casino Beach Club Tower	Las Vegas	184	604	50	2010	concrete/steel	residential
368	590 Madison Avenue	New York City	183.8	603	41	1983	steel	office
369	The Hub	New York City	183.6	602	54	2016	concrete	residential
370	Gables Republic Tower	Dallas	183.5	602	36	1954	steel	office
371	250 West 55th Street	New York City	183.4	602	40	2013	steel	office
372	Epic Residences & Hotel	Miami	183.2	601	54	2009	concrete	residential / hotel
373	One Paraiso	Miami	183.2	601	53	2018	concrete	residential
374	333 South Wabash	Chicago	183.2	601	44	1972	steel	office
375	U.S. Bank Center	Milwaukee	183.2	601	42	1973	steel	office
376	BNY Mellon Center at One Boston Place	Boston	183.2	601	41	1970	steel	office
376	One Prudential Plaza	Chicago	183.2	601	41	1955	steel	office
378	Eleven Times Square	New York City	183.1	601	40	2011	composite	office
379	101 California Street	San Francisco	183	600	48	1982	steel	office
380	Century Plaza North Tower	Los Angeles	183	600	46	2020		residential
380	Century Plaza South Tower	Los Angeles	183	600	46	2020		residential
382	50 Fremont Center	San Francisco	183	600	43	1985	steel	office
383	1166 Avenue of the Americas	New York City	182.9	600	44	1974	steel	office
384	Aria Resort & Casino	Las Vegas	182.9	600	60	2009	concrete	hotel / casino
385	One International Place	Boston	182.9	600	46	1987	steel	office
386	1500 Louisiana Street	Houston	182.9	600	40	2002	steel	office
387	Heller International Tower	Chicago	182.9	600	45	1992	concrete	office
388	SLS Brickell	Miami	182.6	599	52	2016	concrete	residential / hotel
389	Madison Plaza	Chicago	182.5	599	44	1982	steel	office

#	Building Name	City	Height (m)	Height (ft)	Floors	Completion	Material	Use
389	Republic Center Tower II	Dallas	182.3	598	50	1964	steel	office
391	Hawthorn Park	New York City	182.3	598	54	2014	concrete	residential
392	Eagle Lofts	New York City	182.2	598	55	2018	concrete	residential
393	Russell Investments Center	Seattle	182.2	598	42	2006	steel	office / commercial
394	Planet Hollywood Towers	Las Vegas	182	597	50	2009	concrete	residential / hotel
395	Hearst Tower	New York City	182	597	46	2006	steel	office
396	SLS Lux Brickell	Miami	181.4	595	57	2018	concrete	residential
397	3 Lincoln Center	New York City	181.4	595	60	1993		residential / office
398	The Grant	Chicago	181.3	595	54	2010	concrete	residential
399	One Metropolitan Square	St. Louis	180.8	593	42	1988	composite	office
400	Celanese Building	New York City	180.4	592	45	1973	steel	office
401	Town Pavilion	Kansas City	180.1	591	38	1986		office
402	100 Federal Street	Boston	180.1	591	37	1971		office
403	Fairmont Austin	Austin	180	591	36	2018	concrete	hotel
404	1000 Lake Shore Plaza	Chicago	179.8	590	55	1964	concrete	residential
405	The London NYC	New York City	179.8	590	54	1990		hotel
406	388 Bridge Street	New York City	179.8	590	51	2014	concrete	residential
407	One Financial Center	Boston	179.8	590	46	1984	steel	office
408	America Tower	Houston	179.8	590	42	1983		office
409	Thurgood Marshall U.S. Court House	New York City	179.8	590	37	1936	steel	office
410	Erastus Corning II Tower	Albany	179.5	589	44	1973		office
411	The Clare	Chicago	179.5	589	53	2009	concrete	residential
412	Museum Tower	New York City	179.5	589	52	1985		residential
413	Sky House	New York City	179.3	588	54	2008	concrete	residential
414	The Millenium Hilton	New York City	179.2	588	58	1992	concrete	hotel
415	900 Pine Street	St. Louis	179.2	588	44	1986		office
416	Citigroup Center	Chicago	179.2	588	42	1987		office
416	One Wells Fargo Center	Charlotte	179.2	588	42	1988	steel	office
418	Marina City I	Chicago	179.2	588	61	1964	concrete	residential
418	Marina City II	Chicago	179.2	588	61	1964	concrete	residential
420	Time-Life Building	New York City	178.9	587	48	1959	steel	office
421	Jacob K. Javits Federal Building	New York City	178.9	587	41	1967	steel	office
422	Optima Signature	Chicago	178.9	587	57	2017	concrete	residential
423	Icon Brickell North Tower	Miami	178.6	586	58	2008	concrete	residential
423	Icon Brickell South Tower	Miami	178.6	586	58	2008	concrete	residential
425	W Times Square	New York City	177.9	583	53	2002	concrete	hotel
426	55 East Monroe	Chicago	177.6	583	49	2013	concrete	residential / office
427	Trump International Hotel & Tower	New York City	177.6	583	44	1970	steel	residential / hotel
428	Gulf Tower	Pittsburgh	177.4	582	44	1932	steel	office
429	Crain Communications Building	Chicago	177.4	582	41	1983	concrete	office
430	Campbell Mithun Tower	Minneapolis	177.2	581	42	1985	steel/concrete	office
431	360 Condominiums	Austin	177.1	581	45	2008	concrete	residential
432	North Pier Apartments	Chicago	177.1	581	61	1990	concrete	residential
433	3 Jackson Park	New York City	177.1	581	54	2018	concrete	residential
434	Citadel Center	Chicago	176.8	580	39	2003	steel	office
435	Stevens Tower	New York City	176.8	580	42	1971	steel	office
435	The Mansion on Peachtree	Atlanta	176.8	580	42	2008	concrete	residential / hotel
437	1185 Broadway	New York City	176.8	580	40	2021		hotel / residential
438	One AT&T Plaza	Dallas	176.8	580	37	1984	steel	office
439	Municipal Building	New York City	176.8	580	34	1914	steel	office
440	Ross Tower	Dallas	176.5	579	45	1984	concrete	office
441	Regions Building	Tampa	176.5	579	42	1992	steel	office
442	Two Houston Center	Houston	176.5	579	40	1974	steel	office
443	Capitol Tower	Houston	176.5	579	34	2019	concrete	office
444	One California Plaza	Los Angeles	176.2	578	42	1985	steel	office
445	The Atlantic	Atlanta	175.9	577	46	2009	concrete	residential
446	520 Madison Avenue	New York City	175.9	577	43	1982	concrete/steel	office
447	Bank of America Plaza	Tampa	175.9	577	42	1986		office

#	Building Name	City	Height (m)	Height (ft)	Floors	Completion	Material	Use
448	One World Financial Center	New York City	175.9	577	37	1985	steel	office
449	Merchandise Mart	New York City	175.6	576	42	1973	steel	office
450	The Vue	Charlotte	175.5	576	50	2010	concrete	residential
451	The Avery	San Francisco	175.3	575	55	2019	concrete	residential
452	5 Times Square	New York City	175.3	575	40	2002	steel	office
453	300 Madison Avenue	New York City	175.3	575	38	2003	steel	office
453	Lehman Building	New York City	175.3	575	38	2001	steel	office
455	32 Old Slip	New York City	175.3	575	37	1987		office
456	Park Avenue Plaza	New York City	175	574	44	1981		office
457	Journal Squared 3	Jersey City	175	574	53	2016	concrete	residential
458	Jade on the Beach	Sunny Isles Beach	175	574	51	2008	concrete	residential
459	Carew Tower	Cincinnati	175	574	49	1931	steel	office
460	New York Marriott Marquis Hotel	New York City	175	574	56	1985	steel	hotel
461	One Chicago Square West Tower	Chicago	175	574	49	2021	concrete	residential
462	Wells Fargo Center	Seattle	175	574	47	1983	steel	office
463	299 Park Avenue	New York City	175	574	42	1967	steel	office
464	The Fordham	Chicago	174.8	574	52	2003	concrete	residential
465	190 South LaSalle	Chicago	174.7	573	40	1987	steel	office
465	575 Market Street	San Francisco	174.7	573	40	1975	steel	office
467	Socony Mobil Building	New York City	174.4	572	42	1956	steel	office
468	Commerce Square #1	Philadelphia	174.4	572	41	1987		office
468	Commerce Square #2	Philadelphia	174.4	572	41	1992		office
470	Century Plaza Tower I	Los Angeles	174	571	44	1975		office
470	Century Plaza Tower II	Los Angeles	174	571	44	1975		office
472	1290 Avenue of the Americas	New York City	174	571	43	1963	steel	office
473	One South Dearborn	Chicago	173.9	571	39	2005	composite	office
474	Onterie Center	Chicago	173.7	570	58	1986	concrete	residential / office
475	780 3rd Avenue	New York City	173.7	570	49	1983	concrete	office
476	Four Embarcadero Center	San Francisco	173.7	570	45	1984	steel	office
477	600 3rd Avenue	New York City	173.7	570	42	1971	steel	office
478	Concourse Corporate Center V	Sandy Springs	173.7	570	34	1988		office
479	Loews Chicago Hotel	Chicago	173.4	569	54	2015	concrete	residential / hotel
480	One Embarcadero Center	San Francisco	173.4	569	45	1970	steel	office
481	Penobscot Building	Detroit	173.3	568	47	1928	steel	office
482	The Ashland	New York City	173.1	568	52	2016	concrete	residential
483	450 Lexington Avenue	New York City	173.1	568	38	1991	steel	office
484	Chicago Temple Building	Chicago	173.1	568	23	1924	steel	office / religious
485	Burnett Plaza	Fort Worth	172.9	567	40	1983		office
486	Paramount Tower	New York City	172.8	567	51	1998	concrete	residential
487	44 Montgomery	San Francisco	172.3	565	43	1967	steel	office
488	Palmolive Building	Chicago	172.2	565	37	1929	steel	office
489	230 Park Avenue	New York City	172.2	565	35	1928	steel	office
490	Spear Tower	San Francisco	172	564	42	1976	steel	office
491	111 Huntington Avenue	Boston	172	564	36	2002	steel	office
492	New York Palace Hotel	New York City	171.6	563	51	1981		hotel
493	AMLI Fountain Place	Dallas	171.3	562	46	2020	concrete	residential
494	Kluczynski Federal Building	Chicago	171.3	562	42	1974	steel	office
495	Marathon Oil Tower	Houston	171.3	562	41	1983		office
496	30 Broad Street	New York City	171	561	48	1932	steel	office
497	US Bank Plaza I	Minneapolis	171	561	40	1981	concrete	office
498	623 Fifth Avenue	New York City	171	561	36	1990		office
498	Park Avenue Tower	New York City	171	561	36	1986		office
498	Turkevi Center	New York City	171	561	36	2020	concrete	residential / office
501	Huron Plaza	Chicago	170.7	560	56	1983	concrete	residential
502	Nelson Tower	New York City	170.7	560	46	1931	steel	office
503	Tower at Cityplace	Dallas	170.7	560	42	1989		office
504	Hotel Sherry-Netherland	New York City	170.7	560	40	1927	steel	hotel
505	Boeing International Headquarters	Chicago	170.7	560	36	1990	steel	office
505	Madison Centre	Seattle	170.7	560	36	2017	composite	office
507	Museum Tower	Dallas	170.7	560	42	2013	concrete	residential

#	Building Name	City	Height (m)	Height (ft)	Floors	Completion	Material	Use
508	Blue Diamond Tower	Miami Beach	170.4	559	44	2000	concrete	residential
508	Green Diamond Tower	Miami Beach	170.4	559	44	2000	concrete	residential
510	South Park Tower	New York City	170	558	51	1986	concrete	residential / office
511	Thomas Eagleton Federal Courthouse	St. Louis	169.8	557	29	2000		government
512	100 United Nations Plaza	New York City	169.8	557	52	1986	concrete	residential
513	Continental Can Building	New York City	169.8	557	39	1962	steel	office
514	Summit New York	New York City	169.5	556	42	2018	concrete	residential
515	The Parkshore	Chicago	169.5	556	56	1991	concrete	residential
516	North Harbor Tower	Chicago	169.5	556	55	1988	concrete	residential
516	VDARA	Las Vegas	169.5	556	55	2009	concrete	hotel
518	State of Georgia Building	Atlanta	169.5	556	44	1967	steel	office
519	3 Park Avenue	New York City	169.5	556	42	1975		office
520	Leveque Tower	Columbus	169.3	555	47	1927	steel	office
521	Reuters Building	New York City	169.2	555	30	2001	steel	office
522	Civic Opera Building	Chicago	169.2	555	45	1929	steel	office / other
523	330 Madison Avenue	New York City	169.2	555	41	1964	steel	office
524	Equitable Building	New York City	169.2	555	38	1915	steel	office
525	Paramount at Edgewater Square	Miami	169.1	555	47	2009	concrete	residential
526	Harbor Point	Chicago	169	554	54	1975	concrete	residential
527	Tower 111	New York City	169	554	48	2011	concrete	residential
528	Continental Center	New York City	169	554	41	1983		office
529	Northwestern Mutual Tower and Commons	Milwaukee	169	554	32	2017	composite	office
530	50 Biscayne	Miami	168.9	554	55	2007	concrete	residential / hotel
531	Marriott Marquis Hotel	Atlanta	168.9	554	52	1985	concrete	hotel
532	Quantum on the Bay South Tower	Miami	168.9	554	51	2008	concrete	residential / office
533	Instrata Nomad	New York City	168.9	554	48	1999	concrete	residential
534	Streeter Place	Chicago	168.8	554	55	2009	concrete	residential
535	Newberry Plaza	Chicago	168.6	553	53	1974	concrete	residential
536	Michigan Plaza South	Chicago	168.6	553	46	1985	concrete	office
537	30 North LaSalle	Chicago	168.6	553	44	1975		office
538	Concourse Corporate Center VI	Sandy Springs	168.6	553	34	1991		office
539	1133 Avenue of the Americas	New York City	168.3	552	45	1970	steel	office
540	2 Grand Central Tower	New York City	168	551	43	1982		office
540	One Sansome Street	San Francisco	168	551	43	1984	steel	office
542	Pittsfield Building	Chicago	168	551	38	1927	steel	office
543	Unsys Building	New York City	168	551	44	1963	steel	office
544	Trump Palace	Sunny Isles Beach	168	551	43	2005	concrete	residential
545	Downtown by Philippe Starck	New York City	168	551	42	1927	steel	office
546	AT&T Long Lines Building	New York City	168	551	29	1974	steel	office / telecommunications
547	Solitar Brickell	Miami	167.7	550	49	2018	concrete	residential
548	Biscayne Beach	Miami	167.7	550	52	2017	concrete	residential
549	Hyatt Times Square	New York City	167.6	550	53	2013	concrete	residential / hotel
550	Acqualina Resort & Spa	Sunny Isles Beach	167.6	550	51	2004	concrete	residential
550	The Biltmore	New York City	167.6	550	51	2003	concrete	residential
552	1415 Louisiana	Houston	167.6	550	44	1983	steel	office
553	Trump Royale	Sunny Isles Beach	167.6	550	43	2008	concrete	residential
554	Sheraton Dallas Hotel Central Tower	Dallas	167.6	550	42	1959	steel	office
555	KBR Tower	Houston	167.6	550	40	1973	steel	office
555	One South Wacker	Chicago	167.6	550	40	1982		office
557	The Tower at 15 Central Park West	New York City	167.6	550	35	2008	concrete	residential
558	400 West Market	Louisville	167.3	549	35	1992	composite	office
559	Brickell Heights North Tower	Miami	167.3	549	52	2017	concrete	residential
560	1010 Brickell	Miami	167	548	50	2017	concrete	residential / retail
561	50 United Nations Plaza	New York City	167	548	44	2015	concrete	residential
562	101 Hudson Street	Jersey City	167	548	42	1992		office
563	Bankers Trust West Annex	New York City	167	548	41	1971	steel	office
564	One Biscayne	Miami	167	548	55	2018	concrete	residential

Rank #	Building Name	City	Height (m)	Height (ft)	Floors	Completion	Material	Use
564	ParaisoBay	Miami	167	548	55	2017	concrete	residential
566	D.R. Horton Tower	Fort Worth	166.7	547	38	1984		office
567	The Corinthian	New York City	166.4	546	55	1988	concrete	residential
568	Simmons Tower	Little Rock	166.4	546	40	1986		office
568	Wells Fargo Center	Portland	166.4	546	40	1973	steel	office
570	San Antonio Marriott Rivercenter	San Antonio	166.4	546	38	1988	concrete	hotel
571	Millennium Tower	New York City	166.1	545	54	1994		residential / retail
572	Transportation Building	New York City	166.1	545	44	1928	steel	office
573	Jade Ocean	Sunny Isles Beach	166	545	51	2009	concrete	residential
574	The Tower at PNC Plaza	Pittsburgh	166	544	33	2015	composite	office
575	Park Millennium	Chicago	165.9	544	57	2002	concrete	residential
576	1999 Broadway	Denver	165.8	544	43	1985		office
577	The Galleria	New York City	165.8	544	55	1975	concrete	residential / office
578	Bank of America Fifth Avenue Plaza	Seattle	165.5	543	42	1981	steel	office
579	Opera Tower	Miami	165.5	543	56	2007	concrete	residential
580	2 Gold Street	New York City	165.5	543	51	2005	concrete	residential
581	AMLI River North	Chicago	165.5	543	49	2013	concrete	residential
582	220 Riverside Boulevard At Trump Place	New York City	165.3	542	49	2003	concrete	residential
583	17 State Street	New York City	165.3	542	41	1988	steel	office
584	The Downtown Club	New York City	165.3	542	39	1930	steel	residential / other
585	Viceroy	Miami	165.2	542	50	2009	concrete	residential / hotel
586	Grand Central Plaza	New York City	165.2	542	38	1973	steel	office
587	Indeed Tower	Austin	165.2	542	36	2021	concrete	office
588	Memorial Hermann Tower	Houston	165.2	542	35	2009	concrete	office / hospital
589	One Rincon Hill North Tower	San Francisco	165	541	45	2014	steel	residential
590	1 Brooklyn Bridge Plaza	New York City	164.9	541	42	1976		office
591	Ritz Hotel Tower	New York City	164.9	541	41	1926	steel	hotel
592	American Copper Buildings West Tower	New York City	164.6	540	47	2017	concrete	residential
593	1285 Avenue of the Americas	New York City	164.6	540	42	1960	steel	office
594	14 Wall	New York City	164.6	540	29	1912	steel	office
595	Waldorf Astoria Las Vegas	Las Vegas	164.3	539	47	2009	steel/concrete	residential / hotel
596	RBC Plaza	Minneapolis	164.1	539	40	1992	concrete	office
597	Vizcayne, North Tower	Miami	164	538	49	2008	concrete	residential
597	Vizcayne, South Tower	Miami	164	538	49	2008	concrete	residential
599	Avant at Met Square	Miami	164	538	46	2018	concrete	residential
600	Two International Place	Boston	164	538	35	1993	steel	office
601	Lefcourt Colonial Building	New York City	164	538	45	1929	steel	office
602	Shaklee Terrace Building	San Francisco	164	538	38	1982	steel	office
603	PNC Plaza	Raleigh	164	538	32	2008	concrete	office
604	The Franklin - South Tower	Chicago	163.9	538	35	1992		office
605	Park Avenue West	Portland	163.7	537	30	2016	composite	residential / office
606	Tribeca Tower	New York City	163.7	537	53	1990	concrete	residential
607	One Tampa City Center	Tampa	163.7	537	39	1981		office
608	Quantum on the Bay North Tower	Miami	163.4	536	44	2008	concrete	residential / office
609	U.S. Bancorp Tower	Portland	163.4	536	42	1983	steel	office
610	901 Fifth Avenue	Seattle	163.4	536	41	1973	steel	office
611	The Pinnacle	Chicago	163.1	535	48	2004	concrete	residential
612	LaSalle National Bank	Chicago	163.1	535	45	1934	steel	office
613	Cathedral of Learning	Pittsburgh	163.1	535	42	1936	steel	education
614	City Place I	Hartford	163.1	535	38	1980		office
615	Modis Tower	Jacksonville	163.1	535	37	1975	steel	office
616	Aria on the Bay	Miami	163	535	53	2018	concrete	residential
617	Ernst & Young Plaza	Los Angeles	162.8	534	41	1986	steel	office
618	2929 Wesleyan	Houston	162.5	533	40	2015	concrete	residential
619	The Encore	New York City	162.5	533	48	2016	concrete	residential
620	1700 Broadway	New York City	162.5	533	41	1969	steel	office
621	AIG Sun-America Center	Los Angeles	162.5	533	39	1989		office

#	Building Name	City	Height (m)	Height (ft)	Floors	Completed	Material	Use
622	Blue Ridge Tower	Baltimore	162.2	533	55	2008	concrete	residential
623	Trump Plaza Residences	Jersey City	162.2	532	55	2008	concrete	residential
624	Westin New York at Times Square	New York City	162.2	532	45	2002	concrete	hotel
625	DuMont Building	New York City	162.2	532	42	1931	steel	office
626	The Brooklyn er	New York City	162	531	52	2010	concrete	residential
627	515 Park Avenue	New York City	162	531	43	1999	concrete	residential
628	Park Place Tower	Chicago	161.9	531	56	1971	concrete	residential
629	Plaza Tower	New Orleans	161.9	531	45	1968	steel	abandoned
630	Newport Tower	Jersey City	161.9	531	37	1990	steel	office
631	One North LaSalle Street	Chicago	161.6	530	48	1930	steel	office
632	Energy Centre	New Orleans	161.6	530	39	1984		office
633	William Green Building	Columbus	161.6	530	33	1990	steel	office
634	One East River Place	New York City	161.5	530	49	1989		residential
635	Ten Museum Park	Miami	161.5	530	50	2007	concrete	residential
636	70 Columbus	Jersey City	161.4	529	50	2015	concrete	residential
636	90 Columbus	Jersey City	161.4	529	50	2018	concrete	residential
638	Elysees Condominiums	Chicago	161.2	529	56	1973	concrete	residential / retail
639	New York New York Hotel & Casino	Las Vegas	161.2	529	49	1997		hotel / casino
640	Hope+Flower Tower 1	Los Angeles	161.2	529	40	2019	concrete	residential
640	Tower at Erieview	Cleveland	161.2	529	40	1964	steel	office
640	Transamerica Tower	Baltimore	161.2	529	40	1973	concrete	office
643	First Market Tower	San Francisco	161.2	529	38	1972	steel	office
643	McKesson Plaza	San Francisco	161.2	529	38	1969	steel	office
643	One Seneca Tower	Buffalo	161.2	529	38	1974		office
646	Brickell Heights South Tower	Miami	161.2	529	52	2017	concrete	residential
647	21 West End Avenue	New York City	161.2	529	45	2016	concrete	residential
648	Jade at Brickell Bay	Miami	160.9	528	49	2004	concrete	residential
649	The Metropolis	New York City	160.9	528	48	2001	concrete	residential
650	William Beaver House	New York City	160.8	527	47	2010	concrete	residential
651	Travelers Tower	Hartford	160.6	527	24	1919	steel	office
652	North American Plywood Building	New York City	160.3	526	41	1972	steel	office
653	Vehicle Assembly Building	Cape Canaveral	160.3	526	40	1965	steel	industrial
654	Harrah`s Waterfront Tower	Atlantic City	160	525	44	2008	concrete	hotel / casino
655	Carter+Burgess Plaza	Fort Worth	160	525	40	1982		office
655	One Post Office Square	Boston	160	525	40	1981		office
657	Suntrust Financial Center	Tampa	160	525	36	1992		office
658	Plaza on Brickell Tower II	Miami	160	525	48	2007	concrete	residential
659	The Pierre	New York City	160	525	44	1930	steel	hotel
660	767 3rd Avenue	New York City	160	525	39	1980	steel	office
661	465 North Park	Chicago	159.9	525	48	2018	concrete	residential
662	River Plaza	Chicago	159.7	524	56	1977	concrete	residential
663	399 Park Avenue	New York City	159.7	524	41	1961	steel	office
664	Amazon Tower I	Seattle	159.7	524	37	2016	composite	office
665	425 Market Street	San Francisco	159.7	524	38	1973	steel	office
666	180 East 88th	New York City	159.6	524	32	2019	concrete	residential
667	The Paragon Chicago	Chicago	159.4	523	48	2019	concrete	residential
668	35 East Wacker Drive	Chicago	159.4	523	40	1927	steel	office
669	Pennzoil Place I	Houston	159.4	523	36	1976	composite	office
669	Pennzoil Place II	Houston	159.4	523	36	1976	composite	office
671	Mercantile Building	Dallas	159.4	523	31	1943	steel	office
672	505	Nashville	159.1	522	46	2018	concrete	residential / hotel
673	707 17th Street	Denver	159.1	522	42	1981		hotel / office
674	Kemper Building	Chicago	159.1	522	41	1962	steel	office
675	825 Third Avenue	New York City	159.1	522	40	1969	steel	office
676	Goodwin Square	Hartford	159.1	522	30	1990		office
677	Mather Tower	Chicago	158.9	521	38	1928	steel	office
678	Atelier	New York City	158.8	521	46	2007	concrete	residential
679	Hyatt Regency Seattle	Seattle	158.8	521	45	2018	concrete	hotel
680	Amazon Tower II	Seattle	158.8	521	37	2017	composite	office
681	Devon Energy Center	Houston	158.8	521	36	1978		office

#	Building Name	City	Height (m)	Height (ft)	Floors	Completion	Material	Use
682							concrete	residential
683	Rise	Miami	158.5	520	45	2016	concrete	residential
684	Three Mellon Center	Pittsburgh	158.5	520	41	1951	steel	office
685	10 South Wacker	Chicago	158.5	520	40	1987	concrete	office
685	30 South Wacker	Chicago	158.5	520	40	1983	concrete	office
687	One Federal Street	Boston	158.5	520	38	1976	steel	office
688	Amazon Tower III	Seattle	158.5	520	37	2019	composite	office
689	26 Broadway	New York City	158.5	520	31	1924	steel	office
690	Bulfinch Crossing Residential Tower	Boston	158.2	519	45	2020	concrete	residential
691	Newsweek Building	New York City	158	518	42	1931	steel	office
692	75 Wall	New York City	158	518	37	2010		residential / hotel
693	RRI Energy Plaza	Houston	158	518	36	2003	concrete	office
694	The Residences at the Ritz-Carlton	Philadelphia	157.9	518	46	2009	concrete	residential
695	Architect`s and Designer`s Building	New York City	157.9	518	39	1969		office
696	Total Plaza	Houston	157.9	518	35	1971		office
697	Palms Place	Las Vegas	157.8	518	50	2008	concrete	residential / hotel
698	CNA Center	Chicago	157.7	517	35	2018	steel	office
699	The Columbian	Chicago	157.7	517	47	2008	concrete	residential
700	TCW Tower	Los Angeles	157.6	517	37	1990	steel	office
701	Icon	New York City	157.4	517	42	2009	concrete	residential
702	191 North Wacker Drive	Chicago	157.4	516	37	2002	composite	office
703	The Highpoint	New York City	157.3	516	49	1988	concrete	residential
704	EAST, Miami	Miami	157.3	516	41	2016	concrete	serviced apartments / hotel
705	First Place Tower	Tulsa	157.3	516	40	1975		office
705	Union Bank Plaza	Los Angeles	157.3	516	40	1967	steel	office / retail
707	The Edition Times Square	New York City	157.3	516	42	2019	concrete/steel	hotel / retail
708	Frost Bank Tower	Austin	157.2	516	33	2004	concrete	office
709	City Point Tower II	New York City	157.1	515	46	2016	concrete	residential
710	Exchange Place Center	Jersey City	157.1	515	32	1990	steel	office
711	Icon Midtown	Atlanta	157	515	39	2018	concrete	residential
712	401 East Ontario Street	Chicago	157	515	51	1990	concrete	residential
713	Sterling Drug Company Building	New York City	157	515	41	1964	steel	office
714	One Financial Place	Chicago	157	515	39	1985		office
715	Seagram Building	New York City	157	515	38	1958	steel	office
716	The Streeter	Chicago	156.7	514	50	2007	concrete	residential
717	Rainier Tower	Seattle	156.7	514	31	1977	steel	office
718	1214 Fifth Avenue	New York City	156.4	513	43	2012	concrete	residential / office
719	600 North Lake Shore Drive - South Tower	Chicago	156.4	513	47	2009	concrete	residential
720	Mid-Continent Tower	Tulsa	156.4	513	36	1984	steel	office
721	Bank of New York Building	New York City	156.4	513	31	1927	steel	office
722	Park Tower Condominiums	Chicago	156.3	513	54	1973	concrete	residential
723	1 West End Avenue	New York City	156.3	513	43	2017	concrete	residential
724	The Ivy	Miami	156.2	512	45	2008	concrete	residential
725	Methodist Outpatient Care Center	Houston	156.1	512	26	2010		hospital
726	The Belaire	New York City	156.1	512	50	1988		residential
727	Millennium Towers North	New York City	156.1	512	44	1930	steel	office
728	One Hanson Place	New York City	156.1	512	42	1929	steel	office
729	1407 Broadway	New York City	156.1	512	41	1950	steel	office
729	International Building	New York City	156.1	512	41	1935	steel	office
729	LaSalle-Wacker Building	Chicago	156.1	512	41	1930	steel	office
732	437 Madison Avenue	New York City	156.1	512	40	1967	steel	office
732	Bryan Tower	Dallas	156.1	512	40	1973	steel	office
732	Fourth and Madison Building	Seattle	156.1	512	40	2003	composite	office
732	PNC Tower	Louisville	156.1	512	40	1972	steel	office
736	Huntington Center	Columbus	156.1	512	37	1983		office
737	Bellagio Resort & Casino	Las Vegas	155.8	511	36	1998		hotel / casino
738	Continental Building	New York City	155.8	511	42	1931	steel	office
739	1155 Avenue of the Americas	New York City	155.8	511	40	1984	steel	office

#	Building Name	City	Height (m)	Height (ft)	Floors	Completion	Material	Use
740	K & L Gates Center	Pittsburgh	155.8	511	39	1968	steel	office
741	706 Mission	San Francisco	155.5	510	43	2020	concrete	residential / office
742	Exchange Place	Boston	155.5	510	39	1984		office
743	321 North Clark Street	Chicago	155.5	510	38	1987		office
744	Harris Bank Bank Addition II	Chicago	155.5	510	35	1974	steel	office
745	1 QPS Tower	New York City	155.4	510	44	2017	concrete	residential
746	Stephen P. Clark Center	Miami	155.4	510	28	1985		office
747	Liberty Plaza	New York City	155.4	510	45	2004	concrete	residential
748	Sixty State Street	Boston	155.2	509	38	1977		office
749	Bank of America Building	Baltimore	155.2	509	37	1929	steel	office
750	KOIN Center	Portland	155.2	509	31	1984	concrete	multiple
751	Hayden Long Island City	New York City	155.1	509	50	2017	concrete	residential
752	Hudson Greene East Tower	Jersey City	155.1	509	48	2010	concrete	residential
753	215 West	Chicago	155.1	509	50	2010	concrete	residential
754	BrickellHouse	Miami	155	509	48	2014	concrete	residential
755	Renaissance Center 100 Tower	Detroit	155	509	39	1976	concrete	office
755	Renaissance Center 200 Tower	Detroit	155	509	39	1976	concrete	office
755	Renaissance Center 300 Tower	Detroit	155	509	39	1976	concrete	office
755	Renaissance Center 400 Tower	Detroit	155	509	39	1976	concrete	office
759	The Westin Virginia Beach Town Center & Resid...	Virginia Beach	154.8	508	38	2007	concrete	residential / hotel
760	The Hub on Causeway Office Tower	Boston	154.8	508	30	2021		office
761	555 17th Street	Denver	154.5	507	40	1978		office
762	One Beacon Street	Boston	154.5	507	36	1972	steel	office
763	United Nations Secretariat Building	New York City	154.3	506	39	1953	steel	office
764	810 7th Avenue	New York City	154.2	506	41	1970	steel	office
765	10 Universal City Plaza	Los Angeles	154.2	506	36	1984	steel	office
766	Parkline South	Miami	154.2	506	33	2019	concrete	residential
767	The Beach Club Tower 2	Hallandale Beach	153.9	505	50	2006	concrete	residential
767	The Sheffield 57	New York City	153.9	505	50	1978		residential
769	One United Nations Plaza	New York City	153.9	505	39	1975	steel	hotel / office
769	Two United Nations Plaza	New York City	153.9	505	39	1981	steel	hotel / office
771	2 New York Plaza	New York City	153.6	504	40	1970		office
772	One Indiana Square	Indianapolis	153.6	504	37	1969	steel	office
773	77 Greenwich Street	New York City	153.5	504	40	2021	concrete	residential / education
774	Fifth Street Towers II	Minneapolis	153.5	504	36	1988	composite	office
775	Vern Riffe Center for Government and the Art...	Columbus	153.5	504	33	1989	steel	office
776	Johns-Manville Building	New York City	153.3	503	43	1931	steel	office
777	Bank of America Plaza	Charlotte	153.3	503	40	1974	steel	office
778	60 Broad Street	New York City	153.3	503	39	1962	steel	office
779	Hotel St. Jane	Chicago	153.3	503	37	1929	steel	office
779	Lefcourt National Building	New York City	153.3	503	37	1928	steel	office
781	State Street Financial Center	Boston	153.3	503	36	2003	steel	office
782	The Huntington	Houston	153.3	503	34	1982		residential
783	400 East Ohio Street	Chicago	153.3	503	50	1982	concrete	residential
784	Reach	Miami	153.3	503	44	2016	concrete	residential
785	Met 2 Marriott Marquis	Miami	153.1	502	41	2010	concrete	hotel
786	Market Square Tower	Houston	153	502	40	2017	concrete	residential
787	1325 Ave. of Americas	New York City	153	502	35	1989		office
788	El Paso Energy Building	Houston	153	502	33	1962	steel	office
789	One Superior Place	Chicago	152.9	502	52	1999	concrete	residential
790	Hudson Greene West Tower	Jersey City	152.8	501	48	2010	concrete	residential
791	Sheraton New York	New York City	152.7	501	51	1962	concrete	hotel
792	Wind	Miami	152.7	501	41	2008	concrete	residential
793	120 North LaSalle	Chicago	152.7	501	39	1992	concrete	office
793	World Apparel Center	New York City	152.7	501	39	1968	steel	office
795	10 South LaSalle	Chicago	152.7	501	37	1986	composite	office
795	One Park Place	Houston	152.7	501	37	2009	concrete	residential
797	Viewpoint	Atlanta	152.7	501	36	2008	concrete	residential

#	Building Name	City	Height (m)	Height (ft)	Floors	Completion	Material	Use
798	 Tower 40	New York City	152.7	501	34	2013	steel	office
799	 1 Jackson Park	New York City	152.6	501	45	2018	concrete	residential
800	 1450 BRICKELL	Miami	152.5	500	34	2010	concrete	office
801	 Bristol Plaza	New York City	152.4	500	50	1987		serviced apartments
802	 One Columbus Place Tower I	New York City	152.4	500	49	1999	concrete	residential
802	 One Columbus Place Tower II	New York City	152.4	500	49	1999	concrete	residential
804	 Sky Las Vegas	Las Vegas	152.4	500	45	2007	concrete	residential
805	 414 Light Street	Baltimore	152.4	500	44	2018	concrete	residential
805	 Paraiso Bayviews	Miami	152.4	500	44	2018	concrete	residential
807	 1818 Market Street	Philadelphia	152.4	500	40	1974	steel	office
807	 28 State Street	Boston	152.4	500	40	1970	steel	office
809	 Telesis Tower	San Francisco	152.4	500	38	1982	steel	office
810	 1918 8th Avenue	Seattle	152.4	500	37	2009		office / retail
810	 2&U	Seattle	152.4	500	37	2019	composite	office
812	 BancFirst Tower	Oklahoma City	152.4	500	36	1971		office
813	 Four World Financial Center	New York City	152.4	500	34	1986	steel	office
813	 One America Plaza	San Diego	152.4	500	34	1991	steel	office
815	 The Tides at Lakeshore East	Chicago	152.4	500	51	2008	concrete	residential
816	 200 South Wacker	Chicago	152.3	500	41	1981	concrete	office
817	 855 6th Avenue	New York City	152.2	499	41	2016	concrete/steel	residential / office / retail
818	 The Post Oak	Houston	152.1	499	36	2018	concrete	residential / hotel / office
819	 650 Fifth Avenue	New York City	152	499	36	1978		office
820	 Symphony Towers	San Diego	152	499	34	1989		office
821	 The St. James	Philadelphia	151.8	498	45	2004	concrete	residential
822	 5 Pointz North Tower	New York City	151.8	498	48	2019	concrete	residential
823	 The Barclay	New York City	151.8	498	32	1926	steel	office
824	 The Modern at Fort Lee North Tower	Fort Lee	151.7	498	46	2014	concrete	residential
824	 The Modern at Fort Lee South Tower	Fort Lee	151.7	498	46	2018	concrete	residential
826	 Parkview West	Chicago	151.6	498	49	2008	concrete	residential
827	 Ameriprise Financial Center	Minneapolis	151.6	498	31	2000	steel/concrete	office
828	 80 Pine Street	New York City	151.5	497	40	1960	steel	office
829	 500 North Lake Shore Drive	Chicago	151.5	497	47	2013	concrete	residential
830	 Manchester Grand Hyatt Hotel	San Diego	151.5	497	40	1992	concrete	hotel
831	 The Platinum	New York City	151.2	496	43	2008	concrete	residential
832	 Financial Times Building	New York City	151.2	496	41	1965	steel	office
833	 388 Greenwich Street	New York City	151.2	496	39	1988		office
834	 1100 Wilshire	Los Angeles	151.2	496	36	1987		residential
835	 Marriott's Custom House	Boston	151.2	496	32	1915	steel	office
836	 Guardian Building	Detroit	151	496	40	1929	steel	office
837	 20 Pine	New York City	151	495	38	1928	steel	office
838	 100 East Wisconsin	Milwaukee	151	495	37	1989		office
839	 1 Battery Park Plaza	New York City	151	495	35	1971		office
840	 55 West Monroe	Chicago	150.9	495	41	1980	concrete	office
841	 Ontario Place	Chicago	150.9	495	49	1983	concrete	residential
842	 Avenue Brickell Tower	Miami	150.9	495	47	2007	concrete	residential
843	 727 West Madison	Chicago	150.9	495	44	2018	concrete	residential
844	 333 Bush Street	San Francisco	150.9	495	43	1986	steel	residential / office
845	 The Hub on Causeway Residential & Hotel Tower	Boston	150.9	495	38	2019	concrete	residential / hotel
846	 PNC Tower	Cincinnati	150.9	495	31	1913	steel	office
847	 John Hancock Building	Boston	150.9	495	26	1949	steel	office
848	 100 Las Olas	Fort Lauderdale	150.9	495	46	2020	concrete	residential / hotel
849	The Ritz-Carlton Residences	Chicago	150.9	495	40	2012	concrete	residential
850	1675 Broadway	New York City	150.8	495	35	1990		office
851	50 East Chestnut Street	Chicago	150.7	495	40	2008	concrete	residential
852	Tower 67 Apartments	New York City	150.6	494	49	1986		residential
853	PNC Centre	Chicago	150.5	494	36	1992		office

#	Building Name	City	Height (m)	Height (ft)	Floors	Completion	Material	Use
854	One Wall Street South Building	New York City	150.5	494	34	2019		residential
855	The Colonnade	New York City	150.3	493	45	1982		residential
856	Hilton San Francisco Union Square	San Francisco	150.3	493	46	1971	steel	hotel
857	1000 Second Avenue	Seattle	150.3	493	40	1986	steel	office
858	First National Center	Oklahoma City	150.3	493	33	1931	steel	office
859	William Donald Schaefer Tower	Baltimore	150.3	493	29	1992		office
860	The Waterford	New York City	150	492	48	1987		residential
861	Fuller Building	New York City	150	492	42	1929	steel	office
862	Federal Office Building at Foley Square	New York City	150	492	32	1994		government
863	Akoya Condominiums	Miami Beach	150	492	47	2004	concrete	residential
864	One Biscayne Tower	Miami	150	492	39	1973		office
865	Loews Philadelphia Hotel	Philadelphia	150	492	36	1932	steel	office
866	Fox Plaza	Los Angeles	150	492	34	1987		office
866	Pacific Gas & Electric Building	San Francisco	150	492	34	1971	steel	office
868	Target Plaza South	Minneapolis	149.9	492	33	2001	composite	office
869	200 Riverside Boulevard At Trump Place	New York City	149.8	492	46	1999	concrete	residential
870	No. 9 Walton	Chicago	149.8	491	38	2018	concrete	residential
871	The Bond at Brickell	Miami	149.7	491	44	2016	concrete	residential
872	The Sovereign	New York City	149.7	491	47	1973		residential
873	Chelsea Stratus	New York City	149.7	491	40	2008	concrete	residential
873	PNC Bank Building	Philadelphia	149.7	491	40	1983		office
875	Twelve Centennial Park Tower I	Atlanta	149.7	491	39	2007	concrete	residential
876	CBS Building	New York City	149.7	491	38	1965	concrete	office
877	Constellation Place	Los Angeles	149.5	490	35	2003	steel	office
878	235 West Van Buren	Chicago	149.4	490	46	2010	concrete	residential
879	One Lincoln Plaza	New York City	149.4	490	46	1972		residential
880	Centre Square II	Philadelphia	149.4	490	40	1973		office
881	Five Penn Center	Philadelphia	149.4	490	36	1970		office
882	200 East 59th Street	New York City	149.4	490	35	2018	concrete	residential
883	Fifth Third Center	Nashville	149.4	490	30	1986	concrete	office
884	Hess Tower	Houston	149.4	490	29	2010	concrete	office
885	33 Arch Street	Boston	149.1	489	33	2004	steel	office
886	Hyatt Regency Denver at the Colorado Conventi...	Denver	149	489	37	2005	concrete	hotel
887	One Rockefeller Plaza	New York City	149	489	34	1937	steel	office
888	The Bristol	Chicago	148.7	488	42	2000	concrete	residential
889	1075 Peachtree Office Tower	Atlanta	148.7	488	38	2010	concrete	office
890	The Tower	Fort Worth	148.7	488	36	1974		
891	333 Wacker Drive	Chicago	148.6	487	36	1983	steel	office
892	New York Hilton Midtown	New York City	148.4	487	46	1963		hotel
893	Tower 45	New York City	148.4	487	40	1989		office
894	50 California Street	San Francisco	148.4	487	37	1972	steel	office
894	Henry M. Jackson Federal Building	Seattle	148.4	487	37	1974	composite	office
896	Mohegan Sun Sky Tower	Montville	148.4	487	34	2002	steel	hotel
897	555 Mission Street	San Francisco	148.4	487	33	2008	steel	office
898	Espirito Santo Plaza	Miami	148.4	487	36	2004	concrete	residential / hotel / office
899	Park Avenue Condominiums	Atlanta	148.1	486	44	2000	concrete	residential
900	Aven	Los Angeles	148.1	486	37	2019	concrete	residential
901	THEHotel	Las Vegas	147.9	485	43	2003	concrete	hotel
902	Terminus 100	Atlanta	147.9	485	26	2007	concrete	office
903	Grant Building	Pittsburgh	147.8	485	40	1930	steel	office
904	100 Park Avenue	New York City	147.8	485	36	2008	steel	office
905	McGraw-Hill Building	New York City	147.8	485	33	1931	steel	office
906	AT&T South Canal	Chicago	147.8	485	28	1971		office / telecommunications
907	One Nationwide Plaza	Columbus	147.8	485	40	1978		office
908	99 Washington Street	New York City	147.8	485	50	2015	concrete	hotel

#	Building Name	City	Height (m)	Height (ft)	Floors	Completion	Material	Use
909	Regalia	Sunny Isles Beach	147.8	485	43	2015	concrete	residential
910	ALTA LIC	New York City	147.7	485	44	2018	concrete	residential
911	575 5th Avenue	New York City	147.6	484	35	1983		office
912	One US Bank Plaza	St. Louis	147.6	484	35	1976	steel	office
914	St. Regis San Francisco	San Francisco	147.5	484	42	2005	concrete	residential / hotel
915	Brickell World Plaza at 600 Brickell	Miami	147.5	484	40	2011	steel/concrete	office
916	The Residences at the Ritz Carlton, Westchest...	White Plains	147.5	484	44	2009	concrete	residential
916	The Residences at the Ritz Carlton, Westchest...	White Plains	147.5	484	44	2008	concrete	residential / hotel
918	Miami Center	Miami	147.5	484	34	1983	steel	office
919	1 Bank of America Center	Charlotte	147.5	484	31	2010	composite	office
920	Trump Bay Street	Jersey City	147.5	484	50	2017	concrete	residential
921	Portofino Tower	Miami Beach	147.5	484	44	1997	concrete	residential
922	Qwest Plaza	Seattle	147.5	484	33	1976	steel	office
923	Panorama Tower III	Las Vegas	147.3	483	42	2009	concrete	residential
924	Spire	Denver	147.2	483	41	2009	concrete	residential
925	Chase Tower	Phoenix	147.2	483	40	1972	steel	office
925	Ten Thousand	Los Angeles	147.2	483	40	2016	concrete	residential
927	666 5th Avenue	New York City	147.2	483	39	1957	steel	office
928	Asia	Miami	147.2	483	36	2007	concrete	residential
928	Harwood Center	Dallas	147.2	483	36	1982		office
930	Excelsior House	New York City	147	482	47	1967	concrete	residential
931	Brickell on the River North Tower	Miami	146.9	482	42	2005	concrete	residential
932	Millennium Broadway	New York City	146.6	481	47	1990		hotel
933	First Bank & Trust Tower	New Orleans	146.6	481	36	1987		office
934	Kansas City Power & Light Building	Kansas City	146.6	481	34	1931	steel	office
934	KPMG Centre	Dallas	146.6	481	34	1980	steel	office
936	1059 Third Avenue	New York City	146.6	481	30	2019	concrete	residential
937	The Regatta	Chicago	146.5	480	45	2007	concrete	residential
938	Crowne Plaza New York	New York City	146.3	480	46	1989		hotel
939	Mandalay Bay Hotel & Casino	Las Vegas	146.3	480	43	1999		hotel / casino
940	Three Tequesta Point	Miami	146.3	480	46	2001	concrete	residential
941	160 Madison Avenue	New York City	146.3	480	42	2015	concrete	residential
942	Harborside Plaza 5	Jersey City	146.3	480	34	2002		office
943	30 East 31st Street	New York City	146.1	479	42	2019	concrete	residential
944	Sheraton New Orleans	New Orleans	146	479	47	1985		hotel
945	Pinnacle on the Park Tower 1	San Diego	146	479	45	2015	concrete	residential
945	Pinnacle on the Park Tower 2	San Diego	146	479	45	2019	concrete	residential
947	33 North LaSalle	Chicago	146	479	38	1930	steel	office
948	The Century	Los Angeles	145.7	478	42	2010	concrete	residential
949	Paramount at Buckhead	Atlanta	145.7	478	40	2004	concrete	residential
950	Woodmen Tower	Omaha	145.7	478	30	1969		office
951	Consolidated Gas Building	New York City	145.7	478	24	1928	steel	office
952	CassaNY	New York City	145.6	478	45	2010	concrete	residential / hotel
953	73 East Lake	Chicago	145.5	477	42	2014	concrete	residential
954	Lincoln Park 2550	Chicago	145.5	477	39	2012	concrete	residential
955	Moment	Chicago	145.5	477	45	2016	concrete	residential
956	225 Franklin Street	Boston	145.4	477	33	1966	steel	office
956	Wells Fargo Tower	Fort Worth	145.4	477	33	1982		office
958	1500 Post Oak Boulevard	Houston	145.3	477	30	2016	concrete	office
959	The O'Quinn Medical Tower at St. Luke's	Houston	145.3	477	29	1990	concrete	office / hospital
960	W Austin Hotel & Residences	Austin	145.3	477	36	2010	concrete	residential / hotel
961	Turnberry Place I	Las Vegas	145.2	477	38	2001	concrete	residential
961	Turnberry Place II	Las Vegas	145.2	477	38	2002	concrete	residential
961	Turnberry Place III	Las Vegas	145.2	477	38	2004	concrete	residential
961	Turnberry Place IV	Las Vegas	145.2	477	38	2006	concrete	residential
965	Latitude on the River	Miami	145.2	476	44	2007	concrete	residential

#	Building Name	City	Height (m)	Height (ft)	Floors	Completion	Material	Use
966	Parkline North	Miami	143.2	470	30		concrete	residential
967	100 Pine Center	San Francisco	145.1	476	34	1972	steel	office
968	Bankers Building	Chicago	145.1	476	41	1927	steel	office
969	The Pinnacle	Sunny Isles Beach	145.1	476	40	1998	concrete	residential
970	Daily News Building	New York City	145.1	476	36	1930	steel	office
971	Mutual of America Building	New York City	145.1	476	34	1995	steel	office
972	Riverbank West Apartments	New York City	145	476	45	1987		office
973	Virgin Hotel	New York City	145	476	38	2020	concrete	hotel / retail
974	45 Fremont Center	San Francisco	145	476	34	1979	steel	office
975	Prism Tower	New York City	145	476	42	2015	concrete	residential
976	Millennium Place Tower 1	Boston	144.8	475	38	2001		residential / hotel
977	135W52	New York City	144.8	475	46	2015	concrete	residential
978	Electra	San Diego	144.8	475	43	2008	steel/concrete	residential
979	The Murano	Philadelphia	144.8	475	42	2008	concrete	residential
980	Hilton Times Square	New York City	144.8	475	39	2000		hotel
981	Book Tower	Detroit	144.8	475	38	1926	steel	office
981	The Signature at MGM Grand Tower I	Las Vegas	144.8	475	38	2006	concrete	residential
981	The Signature at MGM Grand Tower II	Las Vegas	144.8	475	38	2006	concrete	residential
981	The Signature at MGM Grand Tower III	Las Vegas	144.8	475	38	2007	concrete	residential
985	Metropolitan Tower	Chicago	144.8	475	37	1924	steel	office
986	Cook County Administration Building	Chicago	144.8	475	35	1964	concrete	office
986	Venetian Resort-Hotel-Casino	Las Vegas	144.8	475	35	1999	concrete	hotel / casino
988	Koppers Building	Pittsburgh	144.8	475	34	1929	steel	office
989	Plaza VII	Minneapolis	144.6	475	36	1987	steel	hotel / office
990	Plaza 440	Chicago	144.5	474	49	1991	concrete	residential / hotel
991	Aliz Hotel Times Square	New York City	144.5	474	42	2018	concrete	hotel
992	American Furniture Mart	Chicago	144.5	474	29	1926	concrete/steel	office
993	One South Broad	Philadelphia	144.4	474	28	1932	steel	office
994	231 East 55th Street	New York City	144.2	473	48	2001	concrete	residential
995	Harper & Row Building	New York City	144.2	473	38	1972		office
996	12 Metrotech Center	New York City	144.2	473	32	2005	steel	office / government
997	International Plaza	New York City	144.2	473	30	1988		office
998	333 Market Building	San Francisco	144	472	33	1979	steel	office
999	Solow Tower Apartments	New York City	143.9	472	46	1971		residential
1000	505 West 37th Street East Tower	New York City	143.9	472	43	2010	concrete	residential
1001	Park Avenue Place	New York City	143.9	472	38	2004	concrete	residential
1001	United States Plywood Building	New York City	143.9	472	38	1961	steel	office
1003	Wells Fargo Place	St. Paul	143.6	471	37	1987	concrete	office
1004	The Link	New York City	143.6	471	43	2007	concrete	residential
1005	325 5th Avenue	New York City	143.6	471	42	2006	concrete	residential
1005	Hotel InterContinental	Chicago	143.6	471	42	1929	steel	hotel
1007	Continuum on South Beach, South Tower	Miami Beach	143.5	471	44	2002	concrete	residential
1008	2 Jackson Park	New York City	143.4	471	43	2018	concrete	residential
1009	1100 Millicento Residences	Miami	143.3	470	42	2015	concrete	residential
1010	Times Square Doubletree Hotel	New York City	143.3	470	44	1990	concrete/steel	hotel
1011	Aire	New York City	143.3	470	42	2010	concrete	residential
1012	Wyndham New Yorker Hotel	New York City	143.3	470	41	1930	steel	hotel
1013	City Place	Chicago	143.3	470	40	1990	concrete	office / hotel
1014	Hampshire House	New York City	143.3	470	37	1931	steel	hotel
1015	Capitol-EMI Building	New York City	143.3	470	34	1971		office
1016	Capitol One Headquarters	Tysons Corner	143.3	470	31	2018	concrete	office
1017	Trump Taj Mahal - Chairman Tower	Atlantic City	143.2	470	41	2008	concrete	hotel
1018	American Copper Buildings East Tower	New York City	143.1	470	40	2017	concrete	residential
1019	Roosevelt University Academic,	Chicago	143	469	32	2012	steel/concrete	residential / education /

#	Building Name	City	Height (m)	Height (ft)	Floors	Completion	Material	Use
1020	3630 Peachtree Road	Atlanta	143	469	40	2010	concrete	residential / office
1021	900 3rd Avenue	New York City	143	469	32	1983		office
1022	The Carlyle	Minneapolis	142.9	469	41	2007	concrete	residential
1023	Columbus Plaza	Chicago	142.7	468	47	1980	concrete	residential
1024	Scripps Center	Cincinnati	142.7	468	36	1990	steel	office
1025	U.S. Bancorp Center	Minneapolis	142.5	468	32	2000	steel	office
1026	AT&T Tower	Minneapolis	142.3	467	34	1991	steel	office
1026	VIA 57 WEST	New York City	142.3	467	34	2016	concrete	residential
1028	Melody Tower	Miami	142.3	467	36	2016	concrete	residential / retail
1029	Coast at Lakeshore East	Chicago	142.2	467	47	2013	concrete	residential
1030	The Sterling	Chicago	142	466	49	2001	concrete	residential / retail
1031	500 Park Tower	New York City	142	466	40	1984		residential / office
1032	650 California Street	San Francisco	142	466	33	1964	steel	office
1033	Allure Las Vegas Tower I	Las Vegas	142	466	41	2007	concrete	residential
1034	National Newark Building	Newark	141.7	465	34	1931	steel	office
1035	5 Greenway Plaza	Houston	141.7	465	31	1973		office
1036	The Marc	New York City	141.6	464	42	2004	concrete	residential
1037	The Oxford on 72nd	New York City	141.5	464	43	1990		residential
1038	Dillon, Read & Company Building	New York City	141.4	464	36	1982		office
1039	Franklin County Courthouse	Columbus	141.4	464	27	1991	steel	government
1040	The Atlas	New York City	141.1	463	46	2002		residential
1041	22 Cortlandt Street	New York City	141.1	463	34	1971		office
1041	Tribune Tower	Chicago	141.1	463	34	1925	steel	office
1043	200 North Dearborn Apartments	Chicago	141.1	463	47	1989	concrete	residential
1044	Randolph Tower	Chicago	141	463	45	1929	steel	office
1045	300 South Tryon	Charlotte	141	463	25	2017	composite	office
1046	Victory Apartments	New York City	140.9	462	45	2002	concrete	residential
1047	Smith Tower	Seattle	140.8	462	38	1914	steel	office
1048	Montague-Court Building	New York City	140.8	462	35	1927	steel	office
1049	121 West Trade	Charlotte	140.8	462	32	1990		office
1050	Monarch Condominiums	New York City	140.8	462	44	1986		residential
1051	Hanover River Oaks	Houston	140.8	462	38	2020		residential
1052	Arco Tower	Los Angeles	140.8	462	33	1989		office
1053	Presidential Towers I	Chicago	140.6	461	49	1985	concrete	residential
1053	Presidential Towers II	Chicago	140.6	461	49	1985	concrete	residential
1053	Presidential Towers III	Chicago	140.6	461	49	1985	concrete	residential
1053	Presidential Towers IV	Chicago	140.6	461	49	1985	concrete	residential
1057	JW Essex House	New York City	140.5	461	42	1931	steel	residential / hotel
1058	Trump Towers I	Sunny Isles Beach	140.5	461	45	2008	concrete	residential
1058	Trump Towers II	Sunny Isles Beach	140.5	461	45	2008	concrete	residential
1058	Trump Towers III	Sunny Isles Beach	140.5	461	45	2008	concrete	residential
1061	Hard Rock Hotel & Casino Expansion	Hollywood	140.5	461	36	2019		hotel
1062	480 Washington Boulevard	Jersey City	140.5	461	32	2004	steel	office
1063	The New York	Chicago	140.5	461	49	1986	concrete	residential
1064	Leighton House Residence Tower	New York City	140.2	460	46	1990		residential
1065	One Miami East Tower	Miami	140.2	460	44	2005	concrete	residential
1065	Symphony House	New York City	140.2	460	44	1986		residential / office
1067	747 3rd Avenue	New York City	140.2	460	37	1972		office
1068	100 North Main Street	Winston-Salem	140.2	460	34	1995	steel	office
1068	Element	Tampa	140.2	460	34	2009	concrete	residential
1068	Louisiana State Capitol	Baton Rouge	140.2	460	34	1932	steel	office
1071	Chicago Marriott	Chicago	140.2	460	45	1978		hotel
1072	Hyde Beach Resort and Residences	Hollywood	140.2	460	40	2017	concrete	residential
1073	X Miami	Miami	140.2	460	36	2018	concrete	residential
1074	The Tower	Burbank	140.2	460	32	1988	concrete	office
1075	Ruan Center	Des Moines	140.1	460	36	1975	steel	office
1076	Centennial Tower	Atlanta	140	459	36	1976		office
1077	One State Street Plaza	New York City	139.9	459	33	1969		office

#	Building Name	City	Height (m)	Height (ft)	Floors	Completion	Material	Use
1078	835 1st Avenue	New York City	139.9	459	39	2019	concrete	residential
1079	Fifth & West	Austin	139.9	459	39	2019	concrete	residential
1080	8 Stone Street	New York City	139.7	458	43	2010	concrete	hotel
1081	Pacific Gate by Bosa	San Diego	139.6	458	41	2017	concrete	residential
1082	Palms Fantasy Tower	Las Vegas	139.6	458	40	2006	concrete	hotel / casino
1083	The Residences at Grand Plaza	Chicago	139.6	458	39	2003	concrete	residential
1084	Park Tower	Tampa	139.6	458	36	1972	steel	office
1085	600 North Fairbanks	Chicago	139.5	458	41	2008	concrete	residential
1086	400 Lincoln Square	Bellevue	139.4	457	32	2017	composite	office / retail
1087	66 Rockwell Place	New York City	139.3	457	42	2014	concrete	residential
1088	Texas Children`s Hospital Expansion	Houston	139.3	457	25	2018		hospital
1089	Swissotel Chicago	Chicago	139.3	457	43	1989	concrete	hotel
1090	The Water Club at Borgata	Atlantic City	139.3	457	39	2008	concrete	hotel / casino
1091	Equitable Building	Chicago	139.3	457	35	1965	steel	office
1092	One Union Square	Seattle	139	456	36	1981	steel	office
1092	Trump Parc Condominiums	New York City	139	456	36	1930	steel	hotel
1094	AEP Building	Columbus	139	456	31	1983		office
1094	Atlantic Wharf	Boston	139	456	31	2011	composite	residential / office
1096	500 Lincoln Square	Bellevue	139	456	41	2017	concrete	residential / hotel
1097	2100 Ross	Dallas	139	456	33	1982		office
1098	Kingsbury Plaza	Chicago	138.8	456	47	2007	concrete	residential
1099	The Monaco North Tower	Jersey City	138.7	455	47	2011	concrete	residential
1099	The Monaco South Tower	Jersey City	138.7	455	47	2011	concrete	residential
1101	Icon Las Olas	Fort Lauderdale	138.7	455	45	2017	concrete	residential / retail
1102	The Ritz Plaza	New York City	138.7	455	40	1990		residential
1103	Olive 8	Seattle	138.7	455	39	2009	concrete	residential / hotel
1104	150 West Jefferson	Detroit	138.7	455	26	1989		office
1105	The Pinnacle Marina Tower	San Diego	138.7	455	36	2005	concrete	residential
1106	Paramount Building	New York City	138.7	455	31	1927	steel	office
1107	Accenture Tower	Minneapolis	138.5	454	33	1987	concrete	office
1108	400 North LaSalle	Chicago	138.4	454	45	2005	concrete	residential
1109	Equitable Life Building	Los Angeles	138.4	454	34	1969	steel	office
1110	7 Bryant Park	New York City	138.4	454	29	2016	composite	office
1111	Trump SoHo Hotel Condominium	New York City	138.4	454	42	2010	concrete	hotel
1112	Eleven-Eleven Third Avenue	Seattle	138.4	454	34	1980	steel	office
1112	Wells Fargo Tower	Birmingham (AL)	138.4	454	34	1986		office
1114	Rivergate Tower	Tampa	138.4	454	32	1988		office
1115	Commerce Place	Baltimore	138.4	454	31	1992		office
1116	Regions Center	Little Rock	138.4	454	30	1975		office
1117	City Hall	Los Angeles	138.4	454	27	1928	steel	office
1118	909 Walnut	Kansas City	138.3	454	35	1931	steel	office
1119	717 Texas Avenue	Houston	138.2	453	34	2003	concrete	office
1120	ABN AMRO Plaza	Chicago	138.1	453	29	2003	composite	office
1121	Turnberry Towers - East Tower	Las Vegas	138.1	453	45	2007	concrete	hotel
1121	Turnberry Towers - West Tower	Las Vegas	138.1	453	45	2008	concrete	residential
1123	600 North Lake Shore Drive - North Tower	Chicago	138.1	453	41	2008	concrete	residential
1124	53rd at Third	New York City	138.1	453	34	1986	steel	office
1124	Equitable Building	Atlanta	138.1	453	34	1967		office
1126	Spire	Atlanta	138	453	28	2005	concrete	residential
1127	510 Madison	New York City	137.9	452	31	2010	steel	office
1128	AT&T Center	Los Angeles	137.8	452	32	1965	steel	office
1129	Las Olas River House I	Fort Lauderdale	137.8	452	42	2004	concrete	residential
1130	The Fifth	Des Moines	137.8	452	39	2021	concrete	residential / hotel
1131	Residence Inn Chicago Downtown/Loop	Chicago	137.8	452	37	1927	steel	office
1132	One Allen Center	Houston	137.8	452	34	1972		office
1132	The Dylan	New York City	137.8	452	34	2013	concrete	residential
1134	William R. Snodgrass Tennessee	Nashville	137.8	452	31	1970	concrete	office

#	Building Name	City	Height (m)	Height (ft)	Floors	Completion	Material	Use
1135	Block 162	Denver	137.8	452	30	2020		office
1135	High Street Tower	Boston	137.8	452	30	1990	steel	office
1137	Metropolis Tower C	Los Angeles	137.5	451	40	2018	concrete	residential
1138	1065 Avenue of the Americas	New York City	137.5	451	38	1957	steel	office
1138	Buckhead Grand	Atlanta	137.5	451	38	2004	concrete	residential
1140	Metropolitan Life North Building	New York City	137.5	451	31	1950	steel	office
1141	Renaissance Dallas Hotel	Dallas	137.5	451	29	1983		hotel
1142	Riverbend Condominiums	Chicago	137.4	451	38	2002	concrete	residential
1143	The Strand	New York City	137.2	450	42	1989		residential
1144	M2	Jersey City	137.2	450	38	2016	concrete	residential
1145	David H. Koch Center for Cancer Care	New York City	137.2	450	23	2019	composite	hospital
1146	The Shoreham	Chicago	137.2	450	47	2005	concrete	residential
1147	Park Lane Hotel	New York City	137.2	450	46	1971		hotel
1148	Eugenie Terrace on the Park	Chicago	137.2	450	44	1987	concrete	residential
1149	Bellevue Towers Two	Bellevue	137.2	450	43	2008	concrete	residential
1149	Dag Hammarskjold Tower	New York City	137.2	450	43	1984		residential
1149	The Strathmore	New York City	137.2	450	43	1996		residential
1152	One Lincoln Tower	Bellevue	137.2	450	42	2005	concrete	residential / hotel
1153	One St Petersburg	St. Petersburg (FL)	137.2	450	41	2019	concrete	residential / hotel / retail
1153	Tower 31	New York City	137.2	450	41	2006	concrete	residential
1155	47 East 34th Street	New York City	137.2	450	36	2009	concrete	residential
1156	Fifth Third Center	Chicago	137.2	450	35	1971	composite	office
1157	100 Summer Street	Boston	137.2	450	32	1974	steel	office
1157	Three Wells Fargo Center	Charlotte	137.2	450	32	2000	concrete	office
1159	One Cleveland Center	Cleveland	137.2	450	31	1983	steel	office
1160	Emerald Plaza	San Diego	137.2	450	30	1990		office
1161	701 Brickell Avenue	Miami	137.1	450	33	1986		office
1162	Westin Seattle North Tower	Seattle	137	449	47	1982	steel	hotel
1163	New Orleans Marriott	New Orleans	137	449	42	1972		hotel
1164	Veer Towers East	Las Vegas	137	449	36	2010	concrete	residential
1164	Veer Towers West	Las Vegas	137	449	36	2010	concrete	residential
1166	Hubbard Place	Chicago	137	449	44	2013	concrete	residential
1167	One Miami West Tower	Miami	136.9	449	45	2005	concrete	residential
1168	200 Squared	Chicago	136.9	449	42	2010	concrete	residential
1169	Millennium Point	New York City	136.9	449	38	2001	concrete	residential / hotel
1170	James Monroe Building	Richmond	136.9	449	29	1981		office
1171	The America	New York City	136.9	449	43	1987		residential
1172	Chateau Beach Residences	Sunny Isles Beach	136.8	449	34	2015	concrete	residential
1173	Eleven80	Newark	136.6	448	35	1930	steel	office
1174	1670 Broadway	Denver	136.6	448	34	1980		office
1175	50 Broadway	New York City	136.6	448	37	1927	steel	office
1176	Adams Express Building	New York City	136.6	448	33	1916	steel	office
1176	Wall Street Plaza	New York City	136.6	448	33	1973		office
1178	172 Madison Avenue	New York City	136.6	448	32	2017	concrete	residential
1178	W Minneapolis - The Foshay	Minneapolis	136.6	448	32	1929	steel	hotel
1180	Sheraton Dallas Hotel North Tower	Dallas	136.6	448	31	1980		hotel
1181	One Dallas Center	Dallas	136.6	448	30	1979		residential / office
1182	AT&T Switching Center	Los Angeles	136.6	448	17	1961		office
1183	Icon Bay	Miami	136.5	448	42	2015	concrete	residential
1184	1250 Broadway	New York City	136.3	447	30	1970	steel	office
1185	La Perla Ocean Residences	Sunny Isles Beach	136.3	447	42	2006	concrete	residential
1186	Ivy Tower	New York City	136.3	447	41	2003	concrete	residential
1187	Omni Fort Worth Hotel	Fort Worth	136.3	447	33	2009	concrete	residential / hotel
1188	Fifth Third Center	Charlotte	136.3	447	30	1997		office
1189	100 First Plaza	San Francisco	136.2	447	27	1988		office
1190	Ann & Robert H. Lurie Children's Hospital of...	Chicago	136.2	447	22	2012	composite	hospital

#	Building Name	City	Height (m)	Height (ft)	Floors	Completion	Material	Use
1191	One New York Tower	Milwaukee	135.9	446	50	2009	concrete	residential
1192	Greenwich Club Residences	New York City	135.9	446	37	1931	steel	residential
1193	Manchester Grand Hyatt Seaport	San Diego	135.9	446	34	2003	steel	hotel
1194	Fifth Third Center	Cleveland	135.9	446	27	1991		office
1195	300 Colorado	Austin	135.8	446	34	2021		office
1196	Millennium Place Tower 2	Boston	135.8	445	36	2001		residential / hotel
1197	2nd and Pine	Seattle	135.7	445	40	2017	concrete	residential
1198	Liberty Court	New York City	135.6	445	44	1987		residential
1199	Club M at Turtle Bay	New York City	135.6	445	39	1988		residential
1200	300 South Wacker	Chicago	135.6	445	36	1971	concrete	office
1200	444 North Michigan	Chicago	135.6	445	36	1976		office
1202	1400 Broadway	New York City	135.6	445	35	1931	steel	office
1203	One Main Place	Dallas	135.6	445	34	1968		office
1203	Two PNC Plaza	Pittsburgh	135.6	445	34	1975		office
1205	120 Wall Street	New York City	135.6	445	33	1930	steel	office
1206	Ellipse	Jersey City	135.5	444	43	2017	concrete	residential
1207	MILA	Chicago	135.5	444	40	2016	concrete	residential
1208	Fisher Building	Detroit	135.5	444	30	1928	steel	office
1209	Four Leaf Towers 1	Houston	135.3	444	40	1982		residential
1209	Four Leaf Towers 2	Houston	135.3	444	40	1982		residential
1211	Premier on Pine	Seattle	135.3	444	39	2015	concrete	residential
1211	The Westin Diplomat Resort	Hollywood	135.3	444	39	2002	concrete	hotel
1213	Weston Centre	San Antonio	135.3	444	32	1989		office
1214	Three Ravinia Drive	Dunwoody	135.3	444	33	1991		office
1215	Bridgestone Americas Tower	Nashville	135.2	444	31	2017	concrete	office
1216	Marriott Marquis Chicago	Chicago	135.2	444	40	2017	concrete/steel	hotel
1217	Trump Hollywood	Hollywood	135	443	40	2009	concrete	residential
1218	Bridge Tower Place	New York City	135	443	38	2001	concrete	residential
1219	85 Broad Street	New York City	135	443	32	1983		office
1220	Xerox Tower	Rochester	135	443	30	1968	steel	office
1221	Jackson Tower	St. Paul	135	443	46	1986	concrete	residential
1222	Element New York Times Square West	New York City	135	443	39	2010	concrete	hotel
1223	Daily Commerce Building	New York City	135	443	38	1931	steel	office
1224	City Hall	Kansas City	135	443	30	1937	steel	government
1225	Optima Chicago Center	Chicago	134.9	443	42	2014	concrete	residential
1226	Lucerne Apartments	New York City	134.9	443	45	1991	concrete	residential
1227	Harriman Building	New York City	134.7	442	37	1928	steel	residential / office
1228	Texaco Center	New Orleans	134.7	442	32	1983		office
1229	One Summit Square	Fort Wayne	134.7	442	27	1982	concrete	office
1230	CAOBA	Miami	134.7	442	43	2018	concrete	residential
1231	Metropolis Tower B	Los Angeles	134.7	442	38	2017	concrete	residential
1232	Hard Rock Hotel Times Square	New York City	134.7	442	35	2021	concrete	hotel
1233	AMLI Arc Tower	Seattle	134.7	442	37	2017	concrete	residential / office
1234	11 Greenway Plaza	Houston	134.4	441	31	1979		office
1234	9 Greenway Plaza	Houston	134.4	441	31	1978		office
1236	SunTrust Center	Orlando	134.4	441	30	1988	concrete	office
1237	Hartford 21	Hartford	134.1	440	36	2006	steel	residential
1238	The Beach Club Tower 1	Hallandale Beach	134.1	440	43	2005	concrete	residential
1238	The Beach Club Tower 3	Hallandale Beach	134.1	440	43	2007	concrete	residential
1240	500 Folsom	San Francisco	134.1	440	42	2019		residential
1241	Spire	Seattle	134.1	440	41	2020		residential
1242	1001 South State Street	Chicago	134.1	440	40	2016	concrete	residential
1242	Met 1	Miami	134.1	440	40	2007	concrete	residential
1244	Fifteen Twenty-One Second Avenue	Seattle	134.1	440	38	2008	concrete	residential
1245	611 West 56th Street	New York City	134.1	440	35	2020	concrete	residential
1245	One Seaport Plaza	New York City	134.1	440	35	1984		office
1247	33 Park Avenue Tower A	Jersey City	134.1	440	44	2017	concrete	residential
1248	5 Pointz South Tower	New York City	134.1	440	42	2019	concrete	residential
1248	606 West 57th Street	New York City	134.1	440	42	2018	concrete	residential

#	Building Name	City	Height (m)	Height (ft)	Floors	Completion	Material	Use
1250	Stratus	Seattle	134.1	440	41	2018	concrete	residential
1252	340 Fremont Street	San Francisco	134.1	440	40	2016	concrete	residential
1252	Kiara	Seattle	134.1	440	40	2018	concrete	residential
1252	Nexus	Seattle	134.1	440	40	2019	concrete	residential
1255	Cirrus	Seattle	134.1	440	39	2015	concrete	residential
1256	2nd & Pike Tower	Seattle	134.1	440	35	2018	concrete	residential
1257	City Place	Oklahoma City	134.1	440	33	1931	steel	office
1257	The Olivia	New York City	134.1	440	33	2001	concrete/steel	residential / office
1259	Kinects	Seattle	134	440	40	2017	concrete	residential
1260	Insignia North Tower	Seattle	134	440	41	2016	concrete	residential
1260	Insignia South Tower	Seattle	134	440	41	2015	concrete	residential
1262	One Canal Place	New Orleans	134	440	32	1979	steel	office
1263	The Mondrian	New York City	133.8	439	43	1992	concrete	residential
1264	Allison Tower	The Woodlands	133.8	439	32	2002		office
1264	One Park Tower	Atlanta	133.8	439	32	1961	steel	office
1266	Tower 52	New York City	133.8	439	34	1983		office
1267	W Dallas Victory Hotel & Residences	Dallas	133.8	439	32	2006	concrete	hotel
1268	The Emerald	Seattle	133.7	439	40	2020		residential
1269	Level BK	New York City	133.5	438	40	2017	concrete	residential
1270	Wrigley Building	Chicago	133.5	438	27	1922	steel	office
1271	Park Laurel Condominiums	New York City	133.5	438	40	2001	concrete	residential
1272	Willoughby Tower	Chicago	133.5	438	38	1929	steel	office
1273	The Crest	New York City	133.5	438	35	1929	steel	office
1274	Borden Building	Columbus	133.5	438	34	1974	steel	office
1275	Empire Trust Company Building	New York City	133.5	438	33	1927	steel	office
1275	Fifth Avenue Tower	New York City	133.5	438	33	1986		residential / office
1277	17th Street Plaza	Denver	133.5	438	32	1982		office
1277	One California	San Francisco	133.5	438	32	1969	steel	office
1279	1010 Common	New Orleans	133.5	438	31	1970	concrete	office
1280	Cadillac Tower	Detroit	133.2	437	40	1927	steel	office
1281	The Peninsula	Jacksonville	133.2	437	36	2006	concrete	residential
1282	Regions Harbert Plaza	Birmingham (AL)	133.2	437	32	1989		office
1283	Residence Inn New York Manhattan/Times Square	New York City	133.2	437	43	2006	concrete	residential / hotel
1284	Cira Centre	Philadelphia	133.1	437	29	2005	steel	office
1285	David Stott Building	Detroit	133.1	437	32	1929	steel	office
1286	Crystal Point	Jersey City	132.9	436	42	2009	concrete	residential
1287	San Francisco Marriott	San Francisco	132.9	436	39	1989	steel	hotel
1288	Marquee	Chicago	132.9	436	38	2016	concrete/steel	residential / retail
1289	750 3rd Avenue	New York City	132.9	436	34	1958	steel	office
1290	Annenberg Building	New York City	132.9	436	26	1974	steel	office
1291	140 New Montgomery Street	San Francisco	132.7	435	26	1925	steel	office
1292	Russ Building	San Francisco	132.6	435	32	1927	steel	office
1293	Archstone Midtown West	New York City	132.6	435	40	1998	concrete	residential
1293	Trump Plaza	New Rochelle	132.6	435	40	2007	concrete	residential
1295	Two Logan Square	Philadelphia	132.6	435	35	1987		office
1296	745 5th Avenue	New York City	132.6	435	34	1931	steel	office
1297	AT&T Tower	Jacksonville	132.6	435	32	1983	steel	office
1298	123 North Wacker	Chicago	132.6	435	30	1986		office
1299	Caesars Palace Tower	Las Vegas	132.6	435	29	1998		hotel
1300	60 East End Avenue	New York City	132.6	435	43	1972		residential
1301	180 North LaSalle	Chicago	132.6	435	37	1972	concrete	office
1302	1111 Brickell Avenue	Miami	132.6	435	31	2001		office
1303	McKenzie	Seattle	132.4	434	41	2018	concrete	residential
1304	The Palisades	Fort Lee	132.3	434	41	2001	concrete	residential
1305	First Interstate Tower North	Denver	132.3	434	32	1974		office
1306	Oklahoma Tower	Oklahoma City	132.3	434	31	1982		office
1307	Spring	Austin	132.3	434	43	2009	concrete	residential
1308	Phoenix Tower	Houston	132.3	434	34	1984		office

#	Building Name	City	Height (m)	Height (ft)	Floors	Completion Year	Material	Use
1309	500 Park Tower	Dallas	132.3	434	36	2005	concrete	residential / hotel
1310	Fontainebleau Tower Suites	Miami Beach	132.3	434	36	2005	concrete	residential / hotel
1311	The Greenpoint	New York City	132.2	434	39	2018	concrete	residential
1312	Silver Tower	Chicago	132.1	433	39	2010	concrete	residential
1313	5900 Wilshire	Los Angeles	132	433	31	1971	steel	office
1314	225 West Wacker	Chicago	132	433	28	1989	concrete	office
1315	BOK Park Plaza	Oklahoma City	132	433	27	2017	concrete	office
1316	Confucius Plaza Apartments	New York City	132	433	44	1976		residential
1317	The Vanderbilt	New York City	132	433	40	1986	concrete	residential
1318	ITT Building	New York City	132	433	35	1928	steel	office
1318	Loft 2	Miami	132	433	35	2007	concrete	residential
1320	Two Wells Fargo Center	Charlotte	132	433	32	1971		office
1321	68 Trinity Place	New York City	131.9	433	27	2019	steel	office
1322	Chrysler East	New York City	131.7	432	32	1999	steel	office
1323	110 East 59th Street	New York City	131.7	432	37	1969		office
1324	535 5th Avenue	New York City	131.7	432	36	1926	steel	office
1325	Bush Tower	New York City	131.7	432	30	1917	steel	office
1326	Riverplace Tower	Jacksonville	131.7	432	28	1967	precast	office
1327	The Savoy Condominiums	New York City	131.7	432	42	1986	concrete	residential
1328	BKLYN Air	New York City	131.7	432	39	2014	concrete	residential
1328	Marriott Renaissance Chelsea	New York City	131.7	432	39	2019	concrete	hotel
1328	Renaissance New York Midtown Hotel	New York City	131.7	432	39	2015	concrete	hotel
1331	Borgata Hotel & Casino	Atlantic City	131.5	431	42	2007	concrete	hotel / casino
1332	Shirley Ryan AbilityLab	Chicago	131.5	431	27	2016	steel/concrete	hospital
1333	1130 South Michigan	Chicago	131.4	431	43	1967	concrete	residential
1334	Two Hanover Square	Raleigh	131.4	431	29	1991		office
1335	The Gallery On Wells	Chicago	131.1	430	39	2017	concrete	residential
1336	Bellevue Towers One	Bellevue	131.1	430	42	2008	concrete	residential
1337	100 North Main Building	Memphis	131.1	430	37	1965	concrete	office
1338	EQT Plaza	Pittsburgh	131.1	430	32	1987		office
1339	135 East 57th Street	New York City	131.1	430	31	1988		office
1340	One Woodward Avenue	Detroit	131.1	430	28	1963		office
1341	Carl B. Stokes Federal Courthouse	Cleveland	131.1	430	23	2002	steel	government
1342	Baltimore Marriott Waterfront Hotel	Baltimore	131.1	430	32	2001	concrete	hotel
1343	Memorial Hermann Medical Plaza	Houston	131	430	28	2007	concrete	hospital / office
1344	McClurg Court Center A	Chicago	131	430	46	1971	concrete	residential
1344	McClurg Court Center B	Chicago	131	430	46	1971	concrete	residential
1346	Jasper	San Francisco	131	430	39	2015		residential
1347	Turnberry Ocean Colony North Tower	Sunny Isles Beach	131	430	37	2007	concrete	residential
1347	Turnberry Ocean Colony South Tower	Sunny Isles Beach	131	430	37	2008	concrete	residential
1349	1700 Market Street	Philadelphia	131	430	32	1968	concrete	office
1350	507 Chelsea	New York City	130.9	430	37	2017	concrete	residential
1351	Trump Taj Mahal Casino Hotel	Atlantic City	130.8	429	42	1990	composite	hotel / casino
1352	860 United Nations Plaza	New York City	130.8	429	40	1966		residential
1352	870 United Nations Plaza	New York City	130.8	429	40	1966		residential
1354	Fred F. French Building	New York City	130.8	429	38	1927	steel	office
1355	One Waterline Square	New York City	130.8	429	36	2019	concrete	residential
1356	AT&T Building	New York City	130.8	429	28	1930	steel	office
1357	Linc LIC	New York City	130.8	429	41	2013	concrete	residential
1358	First Hawaiian Center	Honolulu	130.8	429	30	1996	steel	office
1359	4 Metrotech Center	New York City	130.8	429	25	1993		office
1360	1555 North Astor	Chicago	130.6	428	48	1975	concrete	residential
1361	One Carnegie Hill	New York City	130.5	428	41	2006	concrete	residential
1362	712 Main Street	Houston	130.5	428	37	1929	steel	office
1362	Centro Lofts Miami	Miami	130.5	428	37	2016	concrete	residential / retail
1364	Squibb Building	New York City	130.5	428	34	1972		office
1365	101 Warren Street	New York City	130.5	428	22	2008	concrete	residential

#	Building Name	City	Height (m)	Height (ft)	Floors	Year Completed	Material	Use
1365	101 Water Street	New York City	130.5	428	32	2008	concrete	residential
1366	1100 Peachtree	Atlanta	130.5	428	28	1990		office
1367	111 Westminster Street	Providence	130.5	428	26	1927	steel	office
1368	Manhattan Plaza Apartments I	New York City	130.5	428	46	1977	concrete	residential
1368	Manhattan Plaza Apartments II	New York City	130.5	428	46	1977	concrete	residential
1370	Harlem River Park Tower I	New York City	130.5	428	44	1975	concrete	residential
1370	Harlem River Park Tower II	New York City	130.5	428	44	1975	concrete	residential
1372	Hyatt Regency Orlando Expansion Tower	Orlando	130.4	428	31	2010	concrete	hotel
1373	One Gotham Center	New York City	130.3	427	27	2019	concrete	office
1373	Three Gotham Center	New York City	130.3	427	27	2019	concrete	office
1375	Toren	New York City	130.3	427	37	2009	steel	residential
1376	Marbella Apartments	Jersey City	130.2	427	40	2003	concrete	residential
1377	Finland House	New York City	130.2	427	38	1970	concrete	office
1378	225 West Randolph Street	Chicago	130.2	427	31	1965		office
1379	Broad Financial Center	New York City	130.2	427	27	1986		office
1380	Sheraton Kansas City Hotel at Crown Center	Kansas City	130	427	45	1980	steel	hotel
1381	Evo at Cira Centre South	Philadelphia	130	427	36	2014	concrete	residential
1382	515 North State	Chicago	130	427	30	1990	steel	office
1383	1120 Denny Way North Tower	Seattle	129.9	426	43	2020		residential
1384	500 Brickell East Tower	Miami	129.9	426	42	2007	concrete	residential
1384	500 Brickell West Tower	Miami	129.9	426	42	2007	concrete	residential
1384	Eugenie Square	Chicago	129.9	426	42	1972	concrete	residential
1387	The Spires	Houston	129.9	426	40	1983	concrete	residential
1388	The Carlyle	New York City	129.9	426	38	1931	steel	residential / hotel
1389	The Vue at Lake Eola	Orlando	129.9	426	35	2007	concrete	residential
1390	Milwaukee Center	Milwaukee	129.9	426	28	1988	concrete	office
1391	202 West Hill Street	Chicago	129.8	426	40	2019	concrete	residential
1392	Ocean Two Condominiums I	Sunny Isles Beach	129.8	426	40	2001	concrete	residential
1392	Ocean Two Condominiums II	Sunny Isles Beach	129.8	426	40	2001	concrete	residential
1394	The Promenade	New York City	129.8	426	37	1987	concrete	residential
1395	Fairmont Hotel	Chicago	129.8	426	37	1987	concrete	hotel
1396	Mira	San Francisco	129.7	425	39	2019		residential
1397	The Rushmore	New York City	129.5	425	41	2008	concrete	residential
1398	Avenue	Charlotte	129.5	425	36	2007	concrete	residential
1398	Blue on the Bay	Miami	129.5	425	36	2005	concrete	residential
1400	116 John Street	New York City	129.5	425	35	1931		office
1401	Atlanta Plaza I	Atlanta	129.5	425	32	1985		office / retail
1402	1835 Market Street	Philadelphia	129.5	425	29	1986	steel	office
1403	The Royale	New York City	129.5	425	42	1986		residential
1403	Yorkville Towers	New York City	129.5	425	42	1975	concrete	residential
1405	Two Worldwide Plaza	New York City	129.5	425	38	1989		residential
1406	600 Lexington	New York City	129.5	425	36	1985		office
1406	The Easton	New York City	129.5	425	36	2016	concrete	residential / education
1408	The Amberly	New York City	129.5	425	34	2018		residential / office
1409	1201 Walnut	Kansas City	129.5	425	30	1991		office
1410	505 Montgomery	San Francisco	129.5	425	24	1988	steel	office
1411	Sky55	Chicago	129.4	425	40	2006	concrete	residential
1412	Grand Hyatt San Antonio	San Antonio	129.3	424	34	2008	concrete	office / hotel
1413	Northshore	Austin	129.3	424	38	2016	concrete	residential
1414	Harbor Club East	San Diego	129.2	424	41	1992	concrete	residential
1414	Harbor Club West	San Diego	129.2	424	41	1992	concrete	residential
1416	RSA-BankTrust Building	Mobile	129.2	424	34	1965		office
1417	75 Rockefeller Plaza	New York City	129.2	424	33	1947	steel	office
1418	Whitehall Building Annex	New York City	129.2	424	31	1910	steel	office
1419	One PNC Plaza	Pittsburgh	129.2	424	30	1972	steel	office
1420	Mortimer B. Zuckerman Research Center	New York City	129.2	424	25	2008	steel	office / hospital / other
1421	1800 Club	Miami	129.1	423	40	2007	concrete	residential
1422	Rio Condominium & Spa	New York City	129	423	39	1986	concrete	residential

#	Building Name	City	Height (m)	Height (ft)	Floors	Completion	Material	Use
1423	VUE at Brickell	Miami	129	423	36	2004	concrete	residential / office / retail
1424	Fifth Third Center	Cincinnati	129	423	32	1969	steel	office
1425	Brickell on the River South Tower	Miami	128.9	423	42	2007	concrete	residential
1425	ICON at South Beach	Miami Beach	128.9	423	42	2004	concrete	residential
1425	Palms Casino Hotel	Las Vegas	128.9	423	42	2001	concrete	hotel / casino
1428	Murray Hill Mews	New York City	128.9	423	36	1974		residential
1429	Latitude Med Center	Houston	128.9	423	35	2018		residential
1430	Wells Fargo Center	Sacramento	128.9	423	30	1992		office
1431	The Bowie	Austin	128.9	423	37	2015	concrete	residential
1432	Rio Masquerade Tower	Las Vegas	128.9	423	42	1997	concrete	hotel / casino
1433	The Collection	Honolulu	128.6	422	43	2016	concrete	residential
1434	195 Broadway	New York City	128.6	422	29	1922	steel	office
1435	Wells Fargo Center	Salt Lake City	128.6	422	26	1998	steel	office
1436	Archstone Chelsea	New York City	128.6	422	36	2004	concrete	residential
1437	180 Riverside Boulevard at Trump Place	New York City	128.6	422	40	1998	concrete	residential
1438	Moana Pacific East Tower	Honolulu	128.5	422	46	2008	concrete	residential
1438	Moana Pacific West Tower	Honolulu	128.5	422	46	2008	concrete	residential
1440	The Westin New York Grand Central Hotel	New York City	128.3	421	41	1981		hotel
1441	2020 North Lincoln Park West	Chicago	128.3	421	39	1971	concrete	residential
1442	45 East 89th Apartments	New York City	128.3	421	38	1969		residential
1443	Gracie Mews Apartments	New York City	128.3	421	36	1980		residential
1444	489 5th Avenue	New York City	128.3	421	34	1970		office
1445	2 Broadway	New York City	128.3	421	32	1959		office
1446	Hope+Flower Tower 2	Los Angeles	128.3	421	31	2019	concrete	residential
1447	CenturyLink Building	Minneapolis	128.3	421	26	1932	steel	office
1448	One Sutton Place North	New York City	128.2	421	41	2003	concrete	residential
1448	Two Sutton Place North	New York City	128.2	421	41	2014	concrete	residential
1450	Skybridge	Chicago	128.2	421	39	2003	concrete	residential
1451	Market Tower	Indianapolis	128.2	421	32	1988	concrete	office
1452	2 Columbus	New York City	128	420	41	1998	concrete	residential
1452	The Infinity II	San Francisco	128	420	41	2009	concrete	residential
1452	Vantage Pointe Condominium	San Diego	128	420	41	2009	concrete	residential
1455	Park Place on Peachtree	Atlanta	128	420	40	1986	concrete	residential
1456	110 William Street	New York City	128	420	32	1958		office
1456	400 South Tryon	Charlotte	128	420	32	1974		office
1458	PNC Plaza	Louisville	128	420	30	1971	concrete	office
1459	Justice Center	Cleveland	128	420	26	1977	steel	office / government
1460	Brooks Towers	Denver	128	420	42	1968		residential
1461	The Grande North at Santa Fe Place	San Diego	128	420	39	2005		residential
1461	The Grande South at Santa Fe Place	San Diego	128	420	39	2004		residential
1463	The Mark on Brickell	Miami	128	420	36	2001	concrete	residential
1464	Icon Buckhead	Atlanta	128	420	35	2019	concrete	residential
1464	The Sinclair	Chicago	128	420	35	2017	concrete	residential
1466	Panorama Tower I	Las Vegas	128	420	32	2006	concrete	residential
1466	Panorama Tower II	Las Vegas	128	420	32	2008	concrete	residential
1468	JPMorgan Chase Building	San Francisco	128	420	31	2002	steel	office
1469	1330 Post Oak Boulevard	Houston	128	420	30	1983		office
1469	LDS Office Building	Salt Lake City	128	420	30	1973	steel	office
1471	2828 Peachtree Luxury Condominiums	Atlanta	127.9	420	33	2002	concrete	residential
1472	Federal Building	Cleveland	127.7	419	31	1967	steel	government
1473	Keola Lai	Honolulu	127.7	419	42	2008	concrete	residential
1474	70 Rainey	Austin	127.7	419	33	2019	concrete	residential
1475	100 East Pratt Street	Baltimore	127.6	418	28	1992	steel	office
1476	219 East 44th Street	New York City	127.5	418	34	2016	concrete	residential / hotel
1477	Waihonua at Kewalo	Honolulu	127.4	418	43	2015	concrete	residential

#	Building Name	City	Height (m)	Height (ft)	Floors	Completion	Material	Use
1478	Hukuna at 1288 Ala Moana	Honolulu	127.4	418	40	2006	concrete	residential
1479	Oakbrook Terrace Tower	Oakbrook Terrace	127.4	418	31	1986	composite	office
1480	Pacifica Honolulu	Honolulu	127.4	418	46	2012	concrete	residential
1481	Axis on Brickell North Tower	Miami	127.4	418	40	2008	concrete	residential
1481	Axis on Brickell South Tower	Miami	127.4	418	40	2008	concrete	residential
1481	The Paramount	San Francisco	127.4	418	40	2002	precast	residential
1484	515 West 36th Street	New York City	127.4	418	38	2018	concrete	residential
1485	80 Broad Street	New York City	127.4	418	36	1931	steel	office
1485	The Waiea	Honolulu	127.4	418	36	2016	concrete	residential
1487	Center 600 Vine	Cincinnati	127.4	418	30	1984		office
1487	Pacwest Center	Portland	127.4	418	30	1984	composite	office
1489	Nauru Tower	Honolulu	127.1	417	44	1992	concrete	residential
1490	Alta at K Station - East Tower	Chicago	127.1	417	41	2010	concrete	residential
1491	Hidden Bay 1	Aventura	127.1	417	40	2000	concrete	residential
1492	First National Bank Building	St. Paul	127.1	417	32	1931	steel	office
1493	Aramark Tower	Philadelphia	127.1	417	31	1984		office
1494	The Pinnacle at Symphony Place	Nashville	127.1	417	29	2010	concrete	office
1495	Humana Building	Louisville	127.1	417	27	1985	steel	office
1496	Centre Square I	Philadelphia	127	417	32	1973		office
1497	Providian Financial Building	San Francisco	127	417	30	1983	steel	office
1498	1865 Broadway	New York City	126.9	416	32	2019		residential
1499	Ko'olani	Honolulu	126.8	416	47	2006	concrete	residential
1500	Ruppert House Apartments	New York City	126.8	416	42	1975		residential
1501	Ae'o	Honolulu	126.8	416	40	2018	concrete	residential / retail
1502	Denver Place South Tower	Denver	126.8	416	34	1981		office
1503	1350 Avenue of the Americas	New York City	126.8	416	33	1965		office
1504	Crown Building	New York City	126.8	416	25	1921	steel	office
1505	Orange County Courthouse	Orlando	126.8	416	24	1997	concrete	government
1506	Kapiolani Residence	Honolulu	126.5	415	45	2018	concrete	residential
1507	Galaxy Towers 1	Guttenberg	126.5	415	44	1976	concrete	residential
1507	Galaxy Towers 2	Guttenberg	126.5	415	44	1976	concrete	residential
1507	Galaxy Towers 3	Guttenberg	126.5	415	44	1976	concrete	residential
1510	Nashua Street Residences	Boston	126.5	415	38	2016	steel	residential
1511	M.D. Anderson Administrative Support Building	Houston	126.5	415	25	2012		office
1512	2 East Erie	Chicago	126.5	415	39	2002	concrete	residential
1513	Savina by Bosa	San Diego	126.5	415	36	2019	concrete	residential
1514	Hartford Plaza South	Chicago	126.5	415	33	1971		office
1515	Northern Trust Building	Chicago	126.5	415	31	1974		office
1516	RSA Towers	Montgomery	126.5	415	22	1996		office
1517	10 East Delaware	Chicago	126.4	415	35	2010	concrete	residential
1518	1120 Denny Way South Tower	Seattle	126.3	414	43	2020		residential
1519	MCI Center	Los Angeles	126.3	414	33	1973	steel	office
1520	Park Shore	Jersey City	126.2	414	37	2019	concrete	residential
1521	SkyPoint	Tampa	126.2	414	32	2007	concrete	residential
1522	Grolier Building	New York City	126.2	414	33	1958		office
1523	120 Park Avenue	New York City	126.2	414	26	1982		office
1524	801 South Street Building A	Honolulu	126	413	46	2015	concrete	residential
1524	801 South Street Building B	Honolulu	126	413	46	2017	concrete	residential
1526	One Broadway on Brickell	Miami	126	413	36	2005	concrete	residential / retail
1527	Three Embarcadero Center	San Francisco	126	413	31	1976	steel	office
1527	Two Embarcadero Center	San Francisco	126	413	31	1974	steel	office
1529	50 Columbus	Jersey City	125.9	413	36	2007	concrete	residential
1530	350 Mission Street	San Francisco	125.9	413	27	2015		office
1531	111 South 6th Street	Richmond	125.9	413	20	2019		office
1532	Bank of America Center	Tulsa	125.6	412	32	1967		office
1533	First Allied Plaza	San Diego	125.6	412	23	2005	steel	residential / office
1534	280 Park Avenue	New York City	125.6	412	31	1962		office
1535	Eddie Bauer at Lincoln Square	Bellevue	125.6	412	28	2007	composite	office
1536	Continuum on South Beach, North	Miami Beach	125.5	412	40	2002	concrete	residential

#	Tower Building Name	City	Height (m)	Height (ft)	Floors	Completion	Material	Use
1537	Ashton	Austin	125.5	412	36	2009	concrete	residential
1537	The Element	Miami	125.5	412	36	-	concrete	residential
1539	Two Penn Plaza	New York City	125.5	412	29	1968		office
1540	1 Metrotech Center	New York City	125.4	412	23	1992		office
1541	The Club at Brickell Bay	Miami	125.3	411	42	2004	concrete	residential
1542	10 Terminus Place	Atlanta	125.3	411	32	2008		residential
1542	One SeaGate	Toledo	125.3	411	32	1982		office
1544	One Shoreline Plaza South Tower	Corpus Christi	125.3	411	28	1988		office
1545	505 5th Avenue	New York City	125.3	411	26	2006	concrete	office
1546	31 West 52nd Street	New York City	125.2	411	30	1985		office
1547	425 Lexington Avenue	New York City	125.2	411	31	1987	steel	office
1548	MoMo	Chicago	125.1	411	32	2008	concrete/steel	residential
1549	Niels Eperson Building 52 East End Avenue	Houston	125.1	410	31	1927	steel	office
1550		New York City	125	410	40	1987	concrete	residential
1550	Two Tequesta Point	Miami	125	410	40	1999	concrete	residential
1552	1280 West	Atlanta	125	410	38	1989		residential
1552	Silver Legacy Resort & Casino	Reno	125	410	38	1995	concrete	hotel / casino
1554	PNC Center	Cleveland	125	410	35	1980	concrete	office
1554	State and Chestnut	Chicago	125	410	35	2015		residential
1556	Chemed Center	Cincinnati	125	410	32	1990	concrete	office
1556	One City Centre	Houston	125	410	32	1961	steel	office
1558	595 Market Street	San Francisco	125	410	30	1979	concrete	office
1559	1100 North Lake Shore Drive	Chicago	125	410	40	1979	concrete	residential
1560	Moxy Chelsea	New York City	125	410	35	2019	concrete	hotel
1561	641 Lexington Avenue	New York City	125	410	32	1964		office
1562	110 Tower	Fort Lauderdale	125	410	30	1988		office
1562	301 East 80th Street	New York City	125	410	30	2020	concrete	residential
1562	Lexington Financial Center	Lexington	125	410	30	1987	steel	office
1562	Regional Enterprise Tower	Pittsburgh	125	410	30	1953	steel	residential / office
1566	Winston Tower	Winston-Salem	125	410	29	1966	steel	office
1567	One Financial Plaza	Providence	125	410	28	1973		office
1568	Bob Lanier Public Works Building	Houston	125	410	27	1968		office
1568	Foley Square Federal Courthouse	New York City	125	410	27	1994		government
1570	Citylights at Queens Landing	New York City	124.9	410	42	1997	concrete	residential
1571	Westin Building	Seattle	124.7	409	34	1981	steel	office
1572	Pfizer Building	New York City	124.7	409	33	1961	steel	office
1573	Nashville Life & Casualty Tower	Nashville	124.7	409	30	1957	steel	office
1574	One Clinton	New York City	124.7	409	36	2020	concrete	residential
1575	1270 Avenue of the Americas	New York City	124.7	409	31	1932	steel	office
1576	Museum Tower	Chicago	124.6	409	38	2006	concrete	residential
1577	The Plaza in Clayton Residential Tower	Clayton	124.5	408	30	2002	concrete	residential
1578	JW Marriott Convention Hotel	Austin	124.4	408	34	2015	concrete	hotel
1579	909 3rd Avenue	New York City	124.4	408	33	1967		office
1580	One Tabor Center	Denver	124.4	408	32	1984		office
1581	Malibu East	Chicago	124.4	408	45	1970	concrete	residential
1582	1410 Broadway	New York City	124.4	408	35	1931	steel	office
1583	475 Park Avenue South	New York City	124.4	408	34	1969		office
1584	411 East Wisconsin Center	Milwaukee	124.4	408	30	1985		office
1585	300 North Meridian	Indianapolis	124.4	408	28	1989	concrete	office
1586	Three Nationwide Plaza	Columbus	124.4	408	26	1988	steel	office
1587	Bank of America Plaza	Fort Lauderdale	124.4	408	23	2002	concrete	office
1588	Canvas	Miami	124.1	407	37	2018	concrete	residential
1589	Commerce Tower	Kansas City	124.1	407	32	1965	steel	office
1590	U.S. Bank Center	Phoenix	124.1	407	31	1974	concrete	office
1591	Oriana	New York City	124.1	407	38	1982		residential
1592	Murano Grande at Portofino	Miami Beach	124.1	407	37	2003	concrete	residential
1593	Four Seasons Hotel and Private Residences	New Orleans	124.1	407	33	1967	concrete	office

#	Building Name	City	Height (m)	Height (ft)	Floors	Completed	Material	Use
1594	Two First National Plaza	Chicago	124.1	407	30	1973		office
1596	Carbonell Condominium	Miami	124	407	39	2005	concrete	residential
1597	Aspira Apartments	Seattle	124	407	37	2010	concrete	residential
1598	1010 Peachtree	Atlanta	124	407	36	2009	concrete	retail / residential
1599	123 Mission Building	San Francisco	124	407	29	1986		office
1600	River House Condominiums	Grand Rapids	123.8	406	34	2008	concrete	residential
1601	Peachtree Summit #1	Atlanta	123.8	406	31	1975		government / office
1602	Benson Tower	New Orleans	123.8	406	26	1989	concrete	office
1603	Embassy Suites by Hilton New York Midtown Man...	New York City	123.7	406	42	2017	concrete	hotel
1604	Kettering Tower	Dayton	123.6	405	30	1971	steel	office
1605	River House	New York City	123.5	405	28	1931	steel	residential
1606	Lake Shore Plaza	Chicago	123.5	405	38	1986		residential
1607	DKLB BKLN	New York City	123.5	405	34	2010	concrete	residential
1608	World Trade Center	Baltimore	123.5	405	32	1977		office
1609	2727 Kirby	Houston	123.5	405	30	2009	concrete	residential
1610	Wells Fargo Building	Philadelphia	123.5	405	29	1927	steel	office
1611	Hilton Garden Inn	New York City	123.4	405	37	2014	concrete	hotel
1612	Hilton Grand Vacations Club II	Las Vegas	123.4	405	38	2006	concrete	serviced apartments
1613	Ocean Three Condominiums	Sunny Isles Beach	123.4	405	37	2003	concrete	residential
1614	Courthouse Center	Miami	123.4	405	30	1986		office
1615	Hennepin County Government Center	Minneapolis	123.2	404	24	1977	steel	government
1616	Solari	New York City	123.1	404	41	2017	concrete	residential
1617	1300 North Lake Shore Drive	Chicago	123.1	404	40	1965	concrete	residential
1617	Knickerbocker Plaza Apartments	New York City	123.1	404	40	1974		residential
1619	Miraval Living Condominiums	New York City	123.1	404	39	1985		residential
1619	West End Towers	New York City	123.1	404	39	1995	concrete	residential
1621	Barclay Apartments	New York City	123.1	404	37	1985		residential
1622	Riverside Park Community Apartments	New York City	123.1	404	35	1976		residential
1623	The Ritz-Carlton Philadelphia	Philadelphia	123.1	404	30	1930	steel	hotel
1623	Time-Life Building	Chicago	123.1	404	30	1969	concrete	office
1623	Tower Life Building	San Antonio	123.1	404	30	1929	steel	office
1626	Bank of America Center	Orlando	123.1	404	28	1988		office
1626	Ordway Building	Oakland	123.1	404	28	1970	steel	office
1628	Hunter's Point South Commons	New York City	123.1	404	37	2015	concrete	residential
1629	Johns Manville Plaza	Denver	123.1	404	29	1978		office
1630	Fifty South Sixth	Minneapolis	123.1	404	30	2001	steel	office
1631	The Montgomery	Chicago	123	404	28	1972	concrete	residential
1632	Embarcadero Center West	San Francisco	123	404	33	1989		office
1633	101 Montgomery Street	San Francisco	123	404	28	1984		office
1634	Raymond James Tower	Memphis	122.9	403	21	1985		hotel
1635	390 Madison Avenue	New York City	122.9	403	32	2018	steel	office
1636	Horizon Apartments	New York City	122.8	403	42	1989	concrete	residential
1637	Three Lakeway Center	Metairie	122.8	403	34	1987		hotel / office
1638	National Westminster Bank	New York City	122.8	403	30	1983		office
1639	One Coca-Cola Plaza	Atlanta	122.8	403	29	1980	steel	office
1640	Ocean 4	Sunny Isles Beach	122.8	403	40	2006	concrete	residential
1640	One River Place	New York City	122.8	403	40	2001		residential
1642	Sapphire I	South Padre Island	122.8	403	30	2008	concrete	residential
1643	Galter Pavilion	Chicago	122.7	402	22	1999	composite	hospital
1644	US Bank Tower	Sacramento	122.6	402	25	2008	steel	office
1645	55 Broad Street	New York City	122.5	402	31	1967		office
1646	Nashville City Center	Nashville	122.5	402	27	1988		office
1647	Murano at Portofino	Miami Beach	122.5	402	37	2001	concrete	residential
1648	Ballpark Village	San Diego	122.5	402	36	2018	concrete	residential
1648	The XI West Tower	New York City	122.5	402	36	2019		residential
1650	City Center Square	Kansas City	122.5	402	30	1977		office

#	Building Name	City	Height (m)	Height (ft)	Floors	Completion Year	Material	Use
1651	1000 Tower Center	Springfield	122.4	402	32	1975		
1652	Four Seasons Residences Austin	Austin	122.3	401	32	2010	concrete	residential
1653	BMO Plaza	Indianapolis	122.2	401	31	1988	steel	office
1654	Hyatt Regency Houston	Houston	122.2	401	30	1972		hotel
1655	Tower Place 100	Atlanta	122.2	401	29	1974		office
1656	Bausch & Lomb Place	Rochester	122.2	401	20	1995	steel	hotel
1657	Helena	New York City	122.2	401	37	2005	concrete	residential
1658	One American Center	Austin	122.2	401	32	1984	concrete	office
1659	Murray Hill Marquis	New York City	122.2	401	37	1986		residential
1660	1441 Broadway	New York City	122.2	401	33	1930	steel	office
1661	Laclede Gas Building	St. Louis	122.2	401	31	1969		office
1662	The Mercer	Houston	122.1	400	30	2003	concrete	residential
1663	Citizen 360	New York City	122	400	34	2017	concrete	residential
1664	Symphony Honolulu	Honolulu	122	400	42	2016	concrete	residential
1664	Tiara Condominiums	Riviera Beach	122	400	42	1978	concrete	residential
1666	420 East Ohio	Chicago	122	400	41	1990	concrete	residential
1667	Keystone Building	Boston	122	400	32	1971		office
1668	1706 Rittenhouse Square	Philadelphia	122	400	31	2010		residential
1669	100 Van Ness	San Francisco	122	400	30	1974	steel	residential
1670	100 Wall Street	New York City	122	400	29	1969		office
1671	One Pierrepont Plaza	New York City	122	400	21	1988		office
1672	Hawaiki Tower	Honolulu	121.9	400	45	1999	concrete	residential
1672	One Waterfront Tower - Makai	Honolulu	121.9	400	45	1990	concrete	residential
1672	One Waterfront Tower - Mauka	Honolulu	121.9	400	45	1990	concrete	residential
1675	Buckingham Plaza	Chicago	121.9	400	44	1982	concrete	residential
1676	Tribeca Pointe	New York City	121.9	400	42	1998		residential
1677	4615 Center Boulevard	New York City	121.9	400	41	2013	concrete	residential
1678	Harbor Towers I	Boston	121.9	400	40	1971	concrete	residential
1678	Millennium Park Plaza	Chicago	121.9	400	40	1982	concrete	residential / office
1678	Oro Condominium	New York City	121.9	400	40	2008	concrete	residential
1681	777 North Michigan	Chicago	121.9	400	38	1964	concrete	residential
1681	Ocean Palms Phase I	Hollywood	121.9	400	38	2006	concrete	residential
1683	Avondale Center	Chicago	121.9	400	36	1980		office
1684	Clark Tower	Memphis	121.9	400	34	1971		office
1685	Mosaic I	Dallas	121.9	400	33	1959		
1685	The D Las Vegas	Las Vegas	121.9	400	33	1980		hotel / casino
1687	Westin-St. Francis Hotel Tower	San Francisco	121.9	400	32	1972		hotel
1688	One Logan Square	Philadelphia	121.9	400	31	1983	concrete	hotel / office
1689	HSBC Tower	New York City	121.9	400	30	1985		office
1689	Tower on the Maumee	Toledo	121.9	400	30	1970	steel	office
1689	Wells Fargo Capitol Center	Raleigh	121.9	400	30	1991		office
1692	400 West 42nd Street	New York City	121.9	400	29	2017	concrete	residential / hotel
1693	Monarch Place	Springfield (MA)	121.9	400	26	1989		office
1693	SunTrust Plaza	Richmond	121.9	400	26	1983		office
1695	399 Fremont	San Francisco	121.9	400	42	2016	concrete	residential
1695	LUMINA I	San Francisco	121.9	400	42	2015		residential
1695	The Kingsley	New York City	121.9	400	42	1984		residential
1695	The Palace	Miami	121.9	400	42	1982	concrete	residential
1695	The Stanford Condominium	New York City	121.9	400	42	1986		residential
1700	420 West 42nd Street	New York City	121.9	400	41	2001	concrete	residential
1700	One Archer Lane	Honolulu	121.9	400	41	1998		residential
1700	Tracey Towers Apartments I	New York City	121.9	400	41	1974		residential
1703	Imperial Plaza	Honolulu	121.9	400	40	1992	concrete	residential
1703	Keauhou Place	Honolulu	121.9	400	40	2017		residential
1705	Bard-Haven Tower I	New York City	121.9	400	39	1971		residential
1705	Bard-Haven Tower II	New York City	121.9	400	39	1971		residential
1705	Bard-Haven Tower III	New York City	121.9	400	39	1971		residential
1705	The Saratoga	New York City	121.9	400	39	1985		residential
1709	Anaha	Honolulu	121.9	400	38	2017	concrete	residential
1710	Grand Islander Tower	Honolulu	121.9	400	37	2017	concrete	hotel

#	Building Name	City	Height (m)	Height (ft)	Floors	Completion	Material	Use
1711	Circa Tower 1	Los Angeles	121.9	400	36	2018		residential / retail
1711	Circa Tower 2	Los Angeles	121.9	400	36	2018		residential / retail
1711	Helmley Medical Tower	New York City	121.9	400	36	1987		office
1714	The Chatham	New York City	121.9	400	34	2000	concrete	residential
1715	2101 North Pearl Tower I	Dallas	121.9	400	32	2018	concrete	residential
1716	500 West 2nd Street	Austin	121.9	400	28	2017	concrete	office
1717	The San Remo	New York City	121.9	400	27	1931		residential
1718	Frost Bank Tower	San Antonio	121.9	400	23	2019		office
1719	320 South Boston Building	Tulsa	121.9	400	22	1928	steel	office
1720	875 3rd Avenue	New York City	121.8	400	29	1982		office
1721	Southwestern Telephone Building	St. Louis	121.7	399	26	1926	steel	office
1722	Arabella	Houston	121.6	399	33	2018	concrete	residential
1723	River View II	Chicago	121.6	399	32	2004	concrete	residential
1724	2000 Market Street	Philadelphia	121.6	399	29	1973		office
1725	Magnolia Building	Dallas	121.6	399	27	1923		office
1726	600 Fifth Avenue	New York City	121.6	399	26	1952		office
1727	75 Livingston Street	New York City	121.6	399	32	1926	steel	residential
1728	1301 Fannin Street	Houston	121.6	399	25	1984		office
1729	Four Seasons Hotel & Residences	San Francisco	121.3	398	40	2001		residential / hotel
1730	Brooklyn Renaissance Plaza	New York City	121.3	398	32	1997		office
1731	The Charles	New York City	121.3	398	31	2015	concrete	residential
1732	One Congress Plaza	Austin	121.3	398	30	1987	concrete	office
1733	1N4th	New York City	121.3	398	41	2015	concrete	residential
1734	Capitol at Chelsea	New York City	121.3	398	37	2001	concrete	residential
1734	Hamilton Apartments	New York City	121.3	398	37	1986		residential
1736	Granite Tower	Denver	121.3	398	31	1983		office
1737	MTA Building	Los Angeles	121.3	398	26	1995		office
1738	One Maritime Plaza	San Francisco	121.3	398	25	1967	steel	office
1739	James House	Chicago	121.3	398	43	1971	concrete	residential
1740	Nebraska State Capitol	Lincoln (NE)	121.2	398	22	1932	steel	government
1741	OHM	New York City	121.2	398	34	2009	concrete	residential
1742	Westin Seattle South Tower	Seattle	121	397	40	1969	steel	hotel
1743	Las Olas Grand	Fort Lauderdale	121	397	38	2005	concrete	residential
1743	Two Waterline Square	New York City	121	397	38	2019	concrete	residential
1745	Rockefeller University Scholars Building	New York City	121	397	37	1988		residential / education
1745	The Carillon Hotel & Spa North Tower	Miami Beach	121	397	37	2008	concrete	hotel
1747	Austin Proper	Austin	121	397	32	2019	concrete	residential / hotel
1748	One World Trade Center	Long Beach	121	397	30	1989	concrete	office
1749	Colorado Tower	Austin	121	397	29	2015		office
1750	1900 Avenue of the Stars	Los Angeles	121	397	27	1969		office
1751	Qwest Tower	Phoenix	121	397	25	1989		office
1752	10 Park Avenue	New York City	120.9	397	28	1931		residential
1753	One Devonshire Place	Boston	120.7	396	42	1983		residential / office
1754	Cityfront Place	Chicago	120.7	396	40	1991	concrete	residential
1754	Harbor Towers II	Boston	120.7	396	40	1971	concrete	residential
1756	1500 Mission Street	San Francisco	120.7	396	39	2020	concrete	residential
1756	Courtyard and Residence Inn by Marriott	New York City	120.7	396	39	2019	concrete	hotel
1758	Ala Moana Hotel	Honolulu	120.7	396	38	1970	concrete	hotel
1758	Ariel East	New York City	120.7	396	38	2007	concrete	residential
1760	333 North Michigan	Chicago	120.7	396	34	1928	steel	office
1761	10 Rittenhouse Square	Philadelphia	120.7	396	33	2009	concrete	residential
1762	45 Broadway Atrium	New York City	120.7	396	32	1983		office
1762	One Exchange Plaza	New York City	120.7	396	32	1982		office
1764	One Commerce Square	Memphis	120.7	396	31	1973		office
1765	999 Peachtree	Atlanta	120.7	396	28	1987		office
1766	Metcalfe Federal Building	Chicago	120.7	396	27	1991	concrete	government
1767	Bank of the West Tower	Sacramento	120.7	396	25	2009	steel	office

#	Building Name	City	Height (m)	Height (ft)	Floors	Completion	Material	Use
768	Two Tower	Virginia Beach						
1769	Two Alliance Center	Atlanta	120.5	395	25	2009	steel/concrete	office
1770	House39	New York City	120.5	395	36	2017	concrete	residential
1771	The Pearson	Chicago	120.5	395	35	2003	concrete	residential
1772	Walton Colonnade	Chicago	120.4	395	44	1972	concrete	residential
1773	The Plaza on Dewitt	Chicago	120.4	395	43	1966	concrete	residential
1774	Evans View	New York City	120.4	395	39	1985		residential
1775	The Aldyn	New York City	120.4	395	38	2011	concrete	residential
1776	Embassy Suites by Hilton	Baltimore	120.4	395	37	1967		hotel
1777	Bayside at the Embarcadero	San Diego	120.4	395	36	2009	concrete	residential
1777	Westin Hotel at Copley Place	Boston	120.4	395	36	1983		hotel
1779	Mayfair Renaissance	Atlanta	120.4	395	35	2002		residential
1779	The Concorde Hotel	New York City	120.4	395	35	1985	concrete	hotel
1779	The Grand Sutton	New York City	120.4	395	35	1990	concrete	residential
1779	WaterMarke Tower	Los Angeles	120.4	395	35	2009	concrete	residential
1783	1000 Town Center	Southfield	120.4	395	28	1989		office
1784	Two Pierce Place	Itasca	120.4	395	26	1991	concrete	office
1785	Methodist Inpatient Hospital	Houston	120.4	395	17	2018	concrete	hospital
1786	Millennium Tower Residences	New York City	120.1	394	35	2007	concrete	residential
1787	Place 57	New York City	120.1	394	34	2006		office
1788	Katy Station	Dallas	120.1	394	30	2018	concrete	residential
1789	Carillon Tower	Charlotte	120.1	394	24	1991		office
1790	1110 North Lake Shore Drive	Chicago	120	394	40	1970	concrete	residential
1791	Brittany Apartments	New York City	120	394	36	1995	concrete	residential
1792	100 High Street	Boston	120	394	28	1988		office
1792	One Wilshire Building	Los Angeles	120	394	28	1968	steel	office
1794	171 17th Street	Atlanta	120	394	23	2004		office
1795	Aqua Skyline at Island Colony	Honolulu	119.8	393	44	1978	concrete	residential / hotel
1796	Sandridge Center	Oklahoma City	119.8	393	30	1973	concrete	office
1797	Avalon Fort Greene	New York City	119.8	393	41	2010	concrete	residential
1798	Avenue Hotel	Chicago	119.8	393	40	1973	concrete	hotel / office
1799	222 Broadway	New York City	119.8	393	31	1961		office
1799	325 LEX	New York City	119.8	393	31	2015	concrete	residential
1801	150 North Wacker	Chicago	119.8	393	30	1970		office
1802	McNamara Federal Building	Detroit	119.8	393	27	1976		government
1803	Federal Reserve Bank Building	Richmond	119.8	393	26	1978		office
1804	One Hudson Yards	New York City	119.8	393	33	2017	concrete	residential
1805	225 West Washington Street	Chicago	119.8	393	28	1987	steel	office
1806	Walker Tower	New York City	119.6	392	24	2013	steel	residential
1807	The Kent	New York City	119.6	392	28	2018	concrete	residential
1808	Bellagio Spa Tower	Las Vegas	119.5	392	33	2004	concrete	hotel
1809	James K. Polk State Office Building	Nashville	119.5	392	24	1981		office / government
1810	Plaza 400 Apartments	New York City	119.5	392	40	1967	concrete	residential
1811	1500 Broadway	New York City	119.5	392	33	1972		office
1812	Adler Building	New York City	119.5	392	30	1929		office
1813	Graybar Building	New York City	119.5	392	29	1927		office
1814	Chase Tower	Rochester	119.5	392	27	1973		office
1815	Riverside Church	New York City	119.5	392	19	1930		office / religious
1816	Marriott Hotel City Center	Minneapolis	119.4	392	32	1983	steel	hotel
1817	East Point	Chicago	119.2	391	43	1967	concrete	residential
1818	Three Waterline Square	New York City	119.2	391	34	2019	concrete	residential
1819	450 Park Avenue	New York City	119.2	391	33	1972		office
1820	420 5th Avenue	New York City	119.2	391	30	1989	steel	office
1820	Park Row Building	New York City	119.2	391	30	1899	steel	office
1822	Rand Building	Buffalo	119.2	391	29	1929		office
1823	11 Penn Plaza	New York City	119.2	391	26	1924	steel	office
1824	The Parklane	Houston	119	390	36	1983	concrete	residential
1825	The Metropolitan at the 9	Cleveland	119	390	28	2015	composite	residential / hotel
1826	4545 Center Boulevard	New York City	118.9	390	40	2013	concrete	residential
1827	The Ritz-Carlton	Denver	118.9	390	38	1983		hotel / residential

#	Building Name	City	Height (m)	Height (ft)	Floors	Completion	Material	Use
1828	200 Broad Street	Philadelphia	118.9	390	39	2000	steel	residential
1829	Planet Hollywood Las Vegas	Las Vegas	118.9	390	39	2000	steel	hotel / casino
1830	200 Water Street	New York City	118.9	390	31	1971		residential
1830	75 State Street	Boston	118.9	390	31	1988		office
1830	CEB Tower	Arlington	118.9	390	31	2018		office
1833	AT&T City Center	Birmingham (AL)	118.9	390	30	1972	steel	office
1833	Regions Center	Birmingham (AL)	118.9	390	30	1972	composite	office
1835	20 Broad Street	New York City	118.9	390	23	1956	steel	office
1836	Coda at Tech Square	Atlanta	118.9	390	21	2019		office / education / retail
1836	United States Federal Courthouse	Seattle	118.9	390	21	2004	steel	office / government
1838	Kaiser Center	Oakland	118.7	389	28	1960	steel	office
1839	40 Broad Street	New York City	118.6	389	32	1982		residential / office
1840	US Bank Tower	Denver	118.6	389	26	1975		office
1841	VYV	Jersey City	118.6	389	35	2017		residential
1842	Aria	Philadelphia	118.6	389	33	1929	steel	office
1843	Hanover Bank Building	New York City	118.6	389	30	1962		office
1844	Five Post Oak Park	Houston	118.6	389	28	1982		office
1844	Unigard Financial Center	Seattle	118.6	389	28	1972	composite	office
1846	Century Square	Honolulu	118.5	389	37	1982		residential / office
1847	The Chandler	Chicago	118.5	389	36	2008	concrete	residential
1848	The Lex	Chicago	118.3	388	35	2010	concrete	residential
1849	110 West 7th Building	Tulsa	118.3	388	28	1971		office
1850	Union Bank of California Building	San Diego	118.3	388	27	1969	steel	office
1851	The Carlyle	Chicago	118.3	388	40	1967	concrete	residential
1852	Westin Bonaventure Hotel	Los Angeles	118.3	388	35	1976	composite	hotel
1853	Alfred E. Smith State Office Building	Albany	118.3	388	34	1930	steel	office
1854	Marine Midland Bank Building	New York City	118.3	388	32	1959		office
1855	250 Broadway	New York City	118.3	388	29	1963		office
1856	Charlotte Plaza	Charlotte	118.3	388	27	1982		office
1857	Sam Nunn Federal Center	Atlanta	118.3	388	24	1997		office
1858	DoubleTree by Hilton Grand Hotel Biscayne Bay	Miami	118.3	388	42	1978	concrete	residential / hotel
1859	Somerset Apartments	New York City	118.3	388	37	1977		residential
1860	Loews Midtown	Atlanta	118.2	388	39	2010	concrete	residential / hotel
1861	Wells Street Tower	Chicago	118.1	388	35	2002		residential
1862	Forty-One East Eighth	Chicago	118.1	387	33	2003		
1863	7Seventy7	Milwaukee	118	387	34	2018	concrete	residential
1864	8 NEMA	San Francisco	118	387	37	2014		residential
1865	Chelsea Tower	New York City	118	387	33	2003	concrete	residential
1866	1132 Bishop Street	Honolulu	118	387	31	1991	steel	office
1867	The Aurora	New York City	118	387	30	2003	concrete	residential
1868	Third + Shoal	Austin	118	387	28	2018	concrete	office
1869	John F. Kennedy Federal Building	Boston	118	387	26	1967	steel	government
1870	Monarch Tower	Atlanta	118	387	24	1997		office
1871	The Superior Court of California - San Diego	San Diego	118	387	22	2017	steel	government
1872	New York Marriott East Side	New York City	118	387	34	1924	steel	hotel
1873	The Aurora Midtown East	New York City	118	387	31	2003		residential
1874	Bank of America Plaza	San Antonio	118	387	28	1983		office
1875	111 Main	Salt Lake City	118	387	25	2016	composite	office
1875	1412 Broadway	New York City	118	387	25	1927	steel	office
1877	The Fairbanks at Cityfront Plaza	Chicago	117.9	387	31	2008	composite	residential
1878	1812 North Moore Street	Arlington	117.8	387	30	2014	concrete	office
1879	Civil Courts Building	St. Louis	117.7	386	13	1929	steel	government
1880	Hyatt Regency Waikiki Diamond Head Tower	Honolulu	117.7	386	39	1976	concrete	hotel
1880	Hyatt Regency Waikiki Ewa Tower	Honolulu	117.7	386	39	1976	concrete	hotel
1882	Tower 12	Seattle	117.7	386	35	2017	concrete	residential
1883	The Centria	New York City	117.7	386	34	2006	concrete	residential

#	Building Name	City	Height (m)	Height (ft)	Floors	Completion	Material	Use
1884	Tower 56	New York City	117.7	386	32	1982		office
1885	Endeavour Clear Lake	Pasadena-TX	117.7	386	30	2007		residential / hotel
1886	Houston Police Dept. Headquarters	Houston	117.7	386	28	1967		government
1886	Priatek Plaza	St. Petersburg (FL)	117.7	386	28	1990		office
1888	U.S. Trust Building	New York City	117.7	386	26	1989		office
1889	LaSalle Plaza	Minneapolis	117.6	386	28	1991	concrete	office
1890	Executive Center	Honolulu	117.6	386	41	1984		residential / hotel / office
1891	JW Marriott Nashville	Nashville	117.6	386	35	2018	concrete	hotel
1892	The Setai Hotel and Residences	Miami Beach	117.5	385	38	2004	concrete	hotel / residential
1893	Northwestern Medicine 259 East Erie	Chicago	117.5	385	26	2014	steel/concrete	hospital
1894	621 17th Street	Denver	117.4	385	28	1957	steel	office
1895	Avalon Riverview North	New York City	117.4	385	39	2007	concrete	residential
1895	Channel Club Condominiums	New York City	117.4	385	39	1987		residential
1897	The Elm at Clark	Chicago	117.4	385	37	1989		
1898	The Wyndham Grand Chicago Riverfront	Chicago	117.4	385	36	1960		hotel
1899	Archstone Murray Hill	New York City	117.4	385	34	1975		residential
1900	Liberty Tower	New York City	117.4	385	33	1910	steel	office
1901	Charles Towers South Apartments	Baltimore	117.4	385	30	1969	concrete	residential
1902	KeyBank Tower	Dayton	117.4	385	27	1976		office
1903	200 Madison Avenue	New York City	117.4	385	25	1926	steel	office
1904	Verizon Building	New York City	117.4	385	24	1967		office
1905	Renaissance Nashville Hotel	Nashville	117.3	385	35	1987	concrete	hotel
1906	Hilton San Diego Bayfront	San Diego	117.3	385	32	2008	concrete	hotel
1907	Alliance Bank Tower	Phoenix	117.3	385	27	2010	concrete	office
1908	2626 North Lakeview	Chicago	117.1	384	44	1970		
1908	2650 North Lakeview	Chicago	117.1	384	44	1973		
1910	Bank of America Plaza	St. Louis	117.1	384	31	1981		office
1911	PECO Building	Philadelphia	117.1	384	25	1970		office
1912	Lumen at Tyson	Tysons Corner	117	384	32	2019		residential
1913	Colorado Apartments	New York City	117	384	35	1987	concrete	residential
1914	33 Beekman Street	New York City	117	384	34	2015	concrete	residential
1915	1600 Glenarm Place	Denver	117	384	32	1967		residential
1916	1650 Arch Street	Philadelphia	117	384	27	1975		office
1917	The Forge	New York City	116.9	384	33	2017	concrete	residential
1918	Carnegie Towers Apartments	New York City	116.7	383	38	1973		residential
1919	Continental Towers	New York City	116.7	383	36	1975		residential
1920	Atlanta Hilton Hotel	Atlanta	116.7	383	30	1974		hotel
1920	Everett McKinley Dirksen United States Courth...	Chicago	116.7	383	30	1964	steel	office / government
1922	Otis Research Center	Bristol (CT)	116.7	383	29	1986	steel	industrial
1923	Connecticut Financial Center	New Haven	116.7	383	27	1990		office
1924	Russell Federal Building	Atlanta	116.7	383	26	1978		office
1925	The Morgan at Provost Square	Jersey City	116.7	383	38	2015	concrete	residential
1926	1100 Alakea Plaza	Honolulu	116.5	382	32	1993	concrete	office
1927	33 New Montgomery	San Francisco	116.5	382	21	1986	steel	office
1928	Boston Marriott Copley Place	Boston	116.4	382	39	1984		hotel
1929	Harris Tower	Atlanta	116.4	382	31	1975		office
1930	230 Peachtree Building	Atlanta	116.4	382	29	1965	steel	office
1931	BP West Lake One	Houston	116.4	382	28	1982		office
1932	The Beach Club	Galveston	116.4	382	27	2007	concrete	residential
1932	The Trade Winds	Galveston	116.4	382	27	2007	concrete	residential
1934	The Lumen	Cleveland	116.4	382	34	2020	concrete	residential
1935	101 Federal Street	Boston	116.3	382	31	1988	steel	office
1936	The Milan Condominium	New York City	116.3	381	31	2005	concrete	residential
1937	Guardian Life Building	New York City	116.2	381	27	1983		office
1938	Tower 53 Condominiums	New York City	116.1	381	38	1967		residential / office
1939	950 3rd Avenue	New York City	116.1	381	32	1971		office

#	Building Name	City	Height (m)	Height (ft)	Floors	Completion	Material	Use
1939	Marine City	Miami	116.1	381	52	2010	concrete	residential
1941	Century Square	Seattle	116.1	381	30	1986	steel	office
1942	Rosslyn Twin Tower One	Arlington	116.1	381	27	1980		office
1943	Rosslyn Twin Tower Two	Arlington	116.1	381	26	1982		office
1944	Signature Place	St. Petersburg (FL)	116.1	381	36	2009	concrete	residential / office / retail
1945	The Mark	San Diego	116.1	381	33	2007	concrete	residential
1946	Hewlett-Packard Building	Brookhaven	116.1	381	27	1995		office
1947	One Hundred	St. Louis	116.1	381	36	2020	concrete	residential
1948	8500 Tower	Bloomington	116.1	381	24	1988	concrete	office
1949	Century Park Plaza Tower A	Pearl City (Oahu)	116	381	43	1975	concrete	residential
1949	Century Park Plaza Tower B	Pearl City (Oahu)	116	381	43	1975	concrete	residential
1951	Four Longfellow Place	Boston	116	381	37	-		residential
1951	One Longfellow Place	Boston	116	381	37	-		residential
1953	First National Bank Center	San Diego	116	381	27	1982	steel	office
1954	801 Tower	Los Angeles	116	381	24	1992	steel	office
1955	Hotel Palomar	Chicago	115.8	380	36	2010		hotel / residential
1956	Element	New York City	115.8	380	33	2008		residential
1957	AT&T Communications Building	Atlanta	115.8	380	14	1929		office
1958	Liberty View Towers West	Jersey City	115.8	380	38	2002		residential
1959	Carnegie Mews Apartments	New York City	115.8	380	36	1979		residential
1959	Liberty View Towers East	Jersey City	115.8	380	36	2002		residential
1961	44 Monroe	Phoenix	115.8	380	34	2008	concrete	residential
1962	The Residences Providence	Providence	115.8	380	31	2007		residential
1963	40 Fulton Street	New York City	115.8	380	29	1989		office
1964	Park Tower	Sacramento	115.8	380	26	1991	composite	office
1965	Harbor Court	Honolulu	115.8	380	41	1994	concrete	hotel / office
1966	Tracey Towers Apartments II	New York City	115.8	380	38	1974		residential
1967	Oakwood Yacht Club at Brickell	Miami	115.8	380	36	1998	concrete	residential
1967	The Millennium	Sunny Isles Beach	115.8	380	36	1998	concrete	residential
1969	33 Tehama	San Francisco	115.8	380	35	2017		residential
1970	The Aurelien	Chicago	115.8	380	33	2017	concrete	residential
1971	Sapphire Tower	San Diego	115.8	380	32	2008	concrete	residential
1972	Phoenix West II	Orange Beach	115.8	380	31	2012	concrete	residential
1973	Centene Plaza Two	Clayton	115.8	380	28	2020		office / retail
1973	Hilton Cleveland	Cleveland	115.8	380	28	2016	concrete/steel	hotel
1975	500 Walnut	Philadelphia	115.8	380	26	2017	concrete	residential
1976	Kilbourn Tower	Milwaukee	115.8	380	33	2005	concrete	residential
1977	212 South Meramec	Clayton	115.8	380	27	2017	concrete	residential
1978	Oak Tower	Kansas City	115.5	379	28	1913	concrete	office
1979	Equinox Hotel	Los Angeles	115.5	379	20	2021		hotel
1980	Century Center	Honolulu	115.5	379	41	1978		residential
1981	NINE at Mary Brickell Village	Miami	115.5	379	34	2015	concrete	residential
1982	Siena Condominiums	New York City	115.5	379	31	1997		residential
1983	535 Mission Street	San Francisco	115.4	379	26	2015	composite	office
1984	Alta at K Station - West Tower	Chicago	115.3	378	37	2010	concrete	residential
1985	One Sherman Square	New York City	115.2	378	42	1972		residential
1986	Parker Meridien Hotel	New York City	115.2	378	37	1981		hotel
1987	Outer Drive East	Chicago	115.2	378	36	1963	concrete	residential
1988	Buffalo City Hall	Buffalo	115.2	378	32	1931	steel	government
1989	Marquis I	Atlanta	115.2	378	30	1985		office
1989	Marquis II	Atlanta	115.2	378	30	1986		office
1991	Shell Building	San Francisco	115.2	378	29	1929	steel	office
1992	The Alfred	New York City	115.2	378	37	1987		residential
1993	The Grand Beekman	New York City	115.2	378	32	2003	concrete	residential
1994	Jehovah`s Witnesses Dormitory	New York City	115.2	378	30	1995	concrete	residential
1995	Ally Charlotte Center	Charlotte	115.2	378	26	2020	steel	office
1996	Harris County Civil Justice Center	Houston	115.2	378	18	2005		government
1997	Waterside Apartments I	New York City	115.2	378	39	1974		residential

Year	Building Name	City	Height (m)	Height (ft)	Floors	Completion	Material	Use
1998	Yokohama	Nashville	115.2	378	31	2006		residential
1999	Pierce Boston	Boston	115.2	378	30	2018	concrete	residential
2000	456 Montgomery Street	San Francisco	115.2	378	26	1986		office
2000	Smith Tower at Methodist Hospital	Houston	115.2	378	26	1988		education / hospital
2002	505 West 37th Street West Tower	New York City	115	377	34	2008	concrete	residential
2003	University Club Towers	Tulsa	115	377	32	1966		residential
2004	Austin Hilton Covention Center Hotel	Austin	114.9	377	31	2004	concrete	hotel
2005	485 Lexington Avenue	New York City	114.9	377	30	1956		office
2005	99 West City Creek Condominium Tower	Salt Lake City	114.9	377	30	2011	concrete	residential
2007	Endeavor Condominium	Honolulu	114.9	377	42	1976	concrete	residential
2007	Resolution Condominium	Honolulu	114.9	377	42	1976	concrete	residential
2009	Academy House	Philadelphia	114.9	377	37	1975		residential
2010	55 West on the Esplanade	Orlando	114.9	377	32	2008	concrete	residential / retail
2010	Turquoise Place East	Orange Beach	114.9	377	32	2009	concrete	residential
2012	Museum Tower	Miami	114.9	377	30	1986	concrete	office
2013	565 5th Avenue	New York City	114.9	377	29	1993		office
2014	25 Park Place	Atlanta	114.9	377	28	1971		education
2015	Coastal States Insurance Building	Atlanta	114.9	377	27	1971	steel	office
2016	Canadian Pacific Plaza	Minneapolis	114.8	377	28	1960	steel	office
2017	JW Marriott Indianapolis Downtown	Indianapolis	114.7	376	34	2011	concrete	hotel
2018	Skyline on Brickell	Miami	114.7	376	34	2004	concrete	residential
2019	1700 East 56th Street	Chicago	114.6	376	38	1968	concrete	residential
2020	Xerox Building	New York City	114.6	376	32	1965		office
2021	Peachtree Center International Tower	Atlanta	114.6	376	30	1972		office
2022	New York Hospital Cornell Medical Center	New York City	114.6	376	27	1932	steel	hospital
2023	461 5th Avenue	New York City	114.6	376	28	1988		office
2024	Mutual of New York Building	New York City	114.6	376	27	1950	steel	office
2025	5 Houston Center	Houston	114.5	376	27	2003	concrete	office
2026	Avalon on the Sound East	New Rochelle	114.3	375	39	2008	concrete	residential
2027	Bally` s Atlantic City	Atlantic City	114.3	375	37	1989		hotel / casino
2028	Tapa Tower	Honolulu	114.3	375	36	1982	concrete	hotel
2029	The One	Jersey City	114.3	375	35	2015	concrete	residential
2029	The Pinnacle Honolulu	Honolulu	114.3	375	35	2008	concrete	residential
2031	1400 Museum Park	Chicago	114.3	375	34	2008	concrete	residential
2031	Omni San Diego Hotel and The Metropolitan	San Diego	114.3	375	34	2004	concrete	residential / hotel
2033	One Riverside Park	New York City	114.3	375	33	2015	concrete	residential
2034	888 Olive	Los Angeles	114.3	375	32	2015		residential
2034	The Drake	Philadelphia	114.3	375	32	1998		residential
2034	Two Illinois Center	Chicago	114.3	375	32	1972		office
2037	Azure	Dallas	114.3	375	31	2007		residential
2037	SunTrust International Center	Miami	114.3	375	31	1973	concrete	office
2037	Symphony House	Philadelphia	114.3	375	31	2007		residential
2040	Westgate Las Vegas Resort & Casino	Las Vegas	114.3	375	30	1969		hotel / casino
2041	33 West Monroe	Chicago	114.3	375	29	1980	steel	office
2042	One Financial Plaza	Fort Lauderdale	114.3	375	28	1973		office
2043	2 Federal Reserve Plaza	New York City	114.3	375	27	1986		office
2043	633 North St. Clair	Chicago	114.3	375	27	1991		hotel / office
2045	388 Market Street	San Francisco	114.3	375	26	1985	steel	residential / office
2045	Mellon Bank Center	Los Angeles	114.3	375	26	1982	steel	office
2047	222 East 41st Street	New York City	114.3	375	25	2002		office
2047	600 Washington	St. Louis	114.3	375	25	1986		office
2047	BB&T Tower	Atlanta	114.3	375	25	2009		office
2050	Bank of America Plaza	Little Rock	114.3	375	24	1969		office
2051	CHOP Research Tower	Philadelphia	114.3	375	23	2017	composite	office / hospital
2052	One Shoreline Plaza North Tower	Cornus Christi	114.3	375	22	1988		office

#	Building Name	City	Height (m)	Height (ft)	Floors	Completion	Material	Use
2053	Penn Mutual Towers	Philadelphia	114.3	375	20	1972		office
2054	Sam Gibbons Federal Courthouse	Tampa	114.3	375	17	1997		government
2055	LPM Apartments	Minneapolis	114.1	374	36	2014	concrete	residential
2056	The Westin San Francisco Market Street	San Francisco	114	374	34	1984		hotel
2057	Denver Financial Center Tower 1	Denver	114	374	32	1981		office
2057	One Lincoln Park	Denver	114	374	32	2009	concrete	residential
2059	Chase Tower	Amarillo	114	374	31	1971		office
2059	Le Rivage	New York City	114	374	31	1931		residential
2061	Bleu Ciel	Dallas	114	374	30	2018	concrete	residential / retail
2062	Renaissance Mobile Riverview Plaza Hotel	Mobile	114	374	28	1983		hotel
2063	DTE Energy Plaza	Detroit	114	374	25	1971		office
2064	Viad Tower	Phoenix	114	374	24	1991	steel/concrete	office
2065	Lincoln Financial Building	Greensboro	114	374	20	1990		office
2066	77 Water Street	New York City	113.9	374	26	1970		office
2067	Astoria Tower	Chicago	113.9	374	30	2009	concrete	residential
2068	Capitol Place	Honolulu	113.7	373	39	2008	concrete	residential
2069	The Watermark Waikiki	Honolulu	113.7	373	37	2008	concrete	residential
2070	Prysmian Copper Wire Tower	Abbeville	113.7	373	30	2009		industrial
2071	City-County Building	Indianapolis	113.5	372	28	1962	steel	government
2072	The Windsor	Honolulu	113.4	372	44	1983	concrete	residential
2073	2800 North Lake Shore Drive	Chicago	113.4	372	43	1968	concrete	residential
2074	Honolulu Park Place	Honolulu	113.4	372	40	1989	concrete	residential
2075	Clinton Towers	New York City	113.4	372	39	1975		residential
2076	Hilton Cincinnati Netherland Plaza	Cincinnati	113.4	372	31	1931		hotel
2076	Hyde Midtown	Miami	113.4	372	31	2017	concrete	residential / hotel
2078	Two Renaissance Square	Phoenix	113.4	372	28	1990	steel	office
2079	Wells Fargo Plaza	Phoenix	113.4	372	27	1971	steel	office / Museum
2080	Brookdale Plaza	Chicago	113.4	372	38	1990	concrete	residential
2081	Renaissance Tower	Sacramento	113.4	372	28	1989	steel	office
2082	Fox Tower	Portland	113.4	372	27	2000	steel	office
2083	Joe Serna Junior California EPA Building	Sacramento	113.4	372	25	2000	steel	office
2084	Three AT&T Plaza	Dallas	113.4	372	24	1928	steel	office
2085	303 West Madison	Chicago	113.4	372	26	1988		office
2086	Aris Market Square	Houston	113.1	371	32	2017	concrete	residential
2087	Meridian Condominiums	San Diego	113.1	371	28	1985	concrete	residential
2088	Lake Merritt Plaza	Oakland	113.1	371	27	1988		office
2089	Sheraton Seattle Hotel	Seattle	113.1	371	34	1982	steel	hotel
2090	Ritz-Carlton Central Park	New York City	113.1	371	33	1930		hotel
2091	Marriott Marquis Houston	Houston	113.1	371	28	2016	concrete	hotel
2092	One Georgia Center	Atlanta	113.1	371	24	1968	steel	office
2093	Camden City Hall	Camden	113.1	371	18	1931	steel	government
2094	Bristol Tower	Miami	113	371	41	1993	concrete	residential
2095	Waikiki Beach Tower	Honolulu	113	371	39	1978		residential
2096	Brickell Bay Tower	Miami	113	371	30	1985		office
2097	The House	Dallas	113	371	28	2008	concrete	residential
2098	Western Union Building	New York City	113	371	24	1930	steel	office
2099	Crystal Pavilion	New York City	113	371	29	1983		office
2100	2000 Town Center	Southfield	112.9	371	28	1986		office
2101	Mayfair Tower Condominiums	Atlanta	112.8	370	34	1990		residential
2102	Park Belvedere Condominiums	New York City	112.8	370	35	1986		residential
2103	Archstone 101 West End	New York City	112.8	370	33	2000	concrete	residential
2104	11 West 42nd Street	New York City	112.8	370	32	1927	steel	office
2105	Omni Louisville Hotel	Louisville	112.8	370	30	2018	concrete	residential / hotel
2106	222 Second Street	San Francisco	112.8	370	26	2015	steel/concrete	office
2107	Claridge Tower at Bally's	Atlantic City	112.8	370	23	1930	steel	hotel
2108	MD Anderson Cancer Center	Houston	112.8	370	22	2009		hospital

#	Building Name	City	Height (m)	Height (ft)	Floors	Completion	Material	Use
2109	Evans Tower Condominiums	New York City	112.8	370	36	1986		residential
2110	Franklin Towers	Honolulu	112.8	370	41	1982	concrete	residential
2111	Canterbury Place	Honolulu	112.8	370	40	1978	concrete	residential
2111	Honolulu Tower	Honolulu	112.8	370	40	1982		residential
2113	Royal Kuhio	Honolulu	112.8	370	39	1976		residential
2114	Domen East	New York City	112.8	370	36	1967		residential
2115	Biltmore Plaza Apartments	New York City	112.8	370	34	1980		residential
2115	North Shore Towers - Beaumont Tower	New York City	112.8	370	34	1975		residential
2117	The Alexander	Philadelphia	112.8	370	32	2018	concrete	residential
2118	Terminus 200	Atlanta	112.7	370	25	2009	concrete	office
2119	Broderick Tower Lofts	Detroit	112.6	369	35	1928	steel	office
2120	Ohana Maile Sky Court	Honolulu	112.5	369	44	1984	concrete	hotel
2121	2121 Ala Wai Boulevard	Honolulu	112.5	369	41	1977		residential
2122	Pacific Beach Hotel, Oceanarium Tower	Honolulu	112.5	369	38	1979	concrete	hotel
2123	NeoVertika	Miami	112.5	369	35	2006	concrete	residential
2124	Normandie Court Apartments I	New York City	112.5	369	34	1987	concrete	residential
2124	Normandie Court Apartments II-IV	New York City	112.5	369	34	1986	concrete	residential
2126	8th Avenue Residence	Fort Lauderdale	112.5	369	29	2016	concrete	residential
2127	AT&T Switching Center	New York City	112.5	369	21	1964		telecommunications
2128	310 Greenwich Street	New York City	112.5	369	39	1975		residential
2128	376 Greenwich Street	New York City	112.5	369	39	1975		residential
2128	40 Harrison Street	New York City	112.5	369	39	1975		residential
2131	Hudsonview Terrace	New York City	112.5	369	38	1976		residential
2132	Georgetown Plaza Apartments	New York City	112.5	369	33	1965		residential
2133	919 Milam	Houston	112.5	369	24	1956		office
2133	Prudential Plaza	Newark	112.5	369	24	1960		office
2135	Arkadia Tower	Chicago	112.4	369	33	2015	concrete	residential
2136	Sheraton Chicago Hotel & Towers	Chicago	112.3	369	33	1992	concrete	hotel
2137	1720 South Michigan	Chicago	112.2	368	32	2008	concrete	residential
2138	Bay Parc Plaza	Miami	112.2	368	39	2000	concrete	residential
2139	The Parker 86th	New York City	112.2	368	36	1974		residential
2139	Treasure Island Hotel & Casino	Las Vegas	112.2	368	36	1993	concrete	hotel / casino
2141	Chiquita Center	Cincinnati	112.2	368	29	1984	steel	office
2142	Dominion Plaza	Denver	112.2	368	28	1983		office
2143	National City Bank Building	Toledo	112.2	368	27	1932	steel	office
2144	Phoenix City Hall	Phoenix	112.2	368	20	1994	concrete	
2145	Grand Waikikian	Honolulu	112.2	368	38	2008	concrete	residential / hotel
2146	Chelsea Landmark	New York City	112.2	368	36	2007	concrete	residential
2147	The Admiral at the Lake	Chicago	112.2	368	32	2012	concrete	residential
2148	The Towers at Park Lane	San Antonio	112.2	368	23	1988		residential
2149	New United States Mission to the United Nations	New York City	112.2	368	26	2009	concrete	government
2150	Paris Las Vegas	Las Vegas	112.1	368	34	1999		hotel / casino
2151	211 West Fort Street	Detroit	112.1	368	27	1963		office
2152	Trump International Hotel Waikiki Beach Walk	Honolulu	112.1	368	39	2009	concrete	hotel
2153	Pauahi Tower	Honolulu	112	367	28	1984		office
2154	Roybal Federal Building	Los Angeles	112	367	22	1991	steel	office
2155	509 West 38th Street	New York City	111.9	367	30	2017	concrete	residential
2156	Hawthorne House	Chicago	111.9	367	42	1966	concrete	residential
2157	Waterside Apartments II	New York City	111.9	367	38	1974		residential
2158	The Future Condominiums	New York City	111.9	367	35	1991		residential
2159	1111 South Wabash	Chicago	111.9	367	34	2004	concrete	residential
2160	177 Huntington	Boston	111.9	367	28	1973	concrete	office
2161	Standard Insurance Center	Portland	111.9	367	27	1970	steel	office
2162	The Campanile	Atlanta	111.9	367	20	1987		office
2163	45 Province Street	Boston	111.9	367	31	2009		residential
2164	Kellogg Square Apartments	St. Paul	111.6	366	32	1972		residential
2165	Harold Center	Denver	111.6	366	30	1973		office

#	Building Name	City	Height (m)	Height (ft)	Floors	Completion Year	Material	Use
2165	Lincoln Center Buhl Building	Detroit	111.6	366	29	1925	steel	office
2167	One Columbus Center	Columbus	111.6	366	26	1987		office
2168	One East Delaware	Chicago	111.6	366	36	1989	concrete	residential
2168	Trump Plaza	New York City	111.6	366	36	1984		residential
2170	Hotel Inter-Continental Miami	Miami	111.6	366	34	1982	concrete/steel	hotel
2171	K2 at K Station	Chicago	111.6	366	33	2013	concrete	residential
2172	12 East 48th Street	New York City	111.6	366	31	2019	concrete	hotel
2172	29 Broadway	New York City	111.6	366	31	1931		office
2172	St. James' Tower	New York City	111.6	366	31	1982		residential
2175	Eastman Kodak Building	Rochester	111.6	366	19	1913		office
2176	Two Lincoln Square	New York City	111.6	366	36	1975		residential
2177	Abington House on the Highline	New York City	111.6	366	33	2014	concrete	residential
2178	Left Bank at K Station	Chicago	111.4	366	36	2006	concrete	residential
2179	Kinzie Park Tower	Chicago	111.3	365	34	2001	concrete	residential
2180	Des Moines Marriott	Des Moines	111.3	365	33	1981		hotel
2180	Hyatt Regency Chicago West Tower	Chicago	111.3	365	33	1974		hotel
2182	1221 Brickell Building	Miami	111.3	365	27	1986		office
2183	123 William Street	New York City	111.3	365	26	1957		office
2183	Augustus Tower	Las Vegas	111.3	365	26	2005		hotel
2185	Holiday Inn New York City - Times Square	New York City	111.3	365	35	2015	concrete	hotel
2186	A Condominiums	Jersey City	111.3	365	33	2008		residential
2187	San Francisco Hilton Hotel Financial District	San Francisco	111.3	365	30	1971		hotel
2188	Sterick Building	Memphis	111.3	365	29	1930	steel	office
2189	Hillsborough County Center	Tampa	111.3	365	28	1990	concrete	office
2190	199 Fremont Street	San Francisco	111.3	365	27	2000		office
2190	The Towne House	New York City	111.3	365	27	1930		residential
2192	Lyric Center	Houston	111.3	365	26	1984		office
2193	500 Boylston Street	Boston	111.3	365	25	1985		office
2194	Ohio Bell Huron Building	Cleveland	111.3	365	22	1927	steel	office
2195	Avenue Southeast First Tower	Miami	111.2	365	35	2007	concrete	residential
2196	McKnight Tower Apartments	Minneapolis	111.1	365	39	1973	concrete	residential
2197	Beaudry Center	Los Angeles	111	364	29	1986		office
2197	Blair House	Los Angeles	111	364	29	1989		residential
2199	5670 Wilshire Boulevard	Los Angeles	111	364	28	1967		office
2200	Steuart Tower	San Francisco	111	364	27	1976	steel	office
2201	10100 Santa Monica Boulevard	Los Angeles	111	364	26	1971		office
2202	Regions Tower	Shreveport	111	364	25	1986		office
2203	50 Post Office Square	Boston	111	364	20	1947		office
2204	MacMillan Building	New York City	111	364	31	1966		office
2205	Medical Tower Building	Philadelphia	111	364	30	1930		office
2205	Moxy Hotel	New York City	111	364	30	2018	concrete	hotel
2207	General Telephone Building	New York City	111	364	28	1959		office
2208	One Light Street	Baltimore	111	364	26	2019	concrete	residential / office
2209	300 Ashland	New York City	110.9	364	32	2016	concrete	residential / Museum
2210	One Skyline Tower	Arlington	110.9	364	26	1988		office
2211	Echelon at K Station	Chicago	110.7	363	36	2008	concrete	residential
2212	Warwick Hotel	New York City	110.6	363	36	1927		hotel
2213	Manhattan Place	New York City	110.6	363	35	1985	concrete	residential
2213	Park Lane Tower	New York City	110.6	363	35	1967		residential
2215	InterContinental New York Times Square	New York City	110.6	363	34	2010	concrete	hotel
2216	125 Park Avenue	New York City	110.6	363	30	1923	steel	office
2217	B & W Tower	Louisville	110.6	363	26	1982		office
2217	Meidinger Tower	Louisville	110.6	363	26	1982		office
2219	1 Times Square	New York City	110.6	363	25	1996	steel	office / retail
2220	88 Kearny Street	San Francisco	110.6	363	22	1986	steel	office
2221	Rhodes Tower	Cleveland	110.6	363	20	1971	steel	education

#	Building Name	City	Height (m)	Height (ft)	Floors	Year	Completion	Material	Use
2222	Building Name	Honolulu		363		1978			residential
2223	Cosmopolitan Condominiums	New York City	110.6	363	35	1986			residential
2224	110 Wall Street	New York City	110.6	363	28	1965			residential
2225	1125 17th Street	Denver	110.6	363	25	1980			office
2225	Bellevue Hospital Center	New York City	110.6	363	25	1974			hospital
2227	Wilshire at Westwood	Los Angeles	110.6	363	24	1971			office
2228	Royal Capitol Plaza	Honolulu	110.4	362	39	1987	concrete		residential
2229	240 Riverside Boulevard at Trump Place	New York City	110.4	362	31	2004	concrete		residential
2230	View 34	New York City	110.4	362	36	1985	concrete		residential
2231	Hawaiian Monarch Hotel	Honolulu	110.4	362	43	1979	concrete		residential / hotel
2232	Royal Iolani Diamond Head Tower	Honolulu	110.3	362	38	1978	concrete		residential
2232	Royal Iolani Ewa Tower	Honolulu	110.3	362	38	1978	concrete		residential
2234	The Waverly at South Beach	Miami Beach	110.3	362	36	2001	concrete		residential
2235	Bally's North Tower	Las Vegas	110.3	362	26	1973			hotel / casino
2235	Bally's South Tower	Las Vegas	110.3	362	26	1981			hotel / casino
2237	Vita	Tysons Corner	110.3	362	32	2014			residential
2238	The Chicagoan	Chicago	110.3	362	37	1990	concrete		residential / retail
2239	Chartwell House Condominium	New York City	110.3	362	33	2001			residential
2240	One Illinois Center	Chicago	110.3	362	30	1970	concrete		office
2241	225 Baronne Street	New Orleans	110.3	362	29	1965			hotel
2242	Riverwood 100 Tower	Vinings	110.3	362	26	1989			office
2243	Warwick Towers	Houston	110	361	30	1984			residential
2244	Bay House Miami Residences	Miami	110	361	38	2015	concrete		residential
2244	Edgewater Plaza North	Chicago	110	361	38	1968	concrete		residential
2246	Candlewood Suites Times Square South	New York City	110	361	32	2009			hotel
2246	The Bryant	New York City	110	361	32	2017	concrete		residential / hotel
2248	City Point Tower I	New York City	110	361	27	2015	concrete		residential
2248	Hyatt Regency New Orleans	New Orleans	110	361	27	1976			hotel
2250	San Diego Marriott Marquis & Marina Tower 1	San Diego	110	361	25	1984	steel		hotel
2250	San Diego Marriott Marquis & Marina Tower 2	San Diego	110	361	25	1987	steel		hotel
2252	Center West	Los Angeles	110	361	23	1990			office
2253	Edith Green-Wendell Wyatt Federal Building	Portland	110	361	18	2013	steel		office
2254	101 West Ohio	Indianapolis	109.8	360	22	1987	concrete		office
2255	Makai Tower	Honolulu	109.8	360	30	1979			office
2255	Mauka Tower	Honolulu	109.8	360	30	1981			office
2257	1201 North Market Street	Wilmington	109.8	360	23	1988	steel		office
2258	Hampton Inn Manhattan/Times Square South	New York City	109.7	360	36	2009	concrete		hotel
2259	Ocean Club Condominiums - East Tower	Atlantic City	109.7	360	34	1984			residential
2259	Ocean Club Condominiums - West Tower	Atlantic City	109.7	360	34	1984			residential
2261	The Royalton at River Oaks	Houston	109.7	360	33	2003			residential
2261	The Visionaire	New York City	109.7	360	33	2008			residential
2263	Halcyon	New York City	109.7	360	32	2015	concrete		residential
2264	Blaustein Building	Baltimore	109.7	360	30	1962			office
2265	520 Pike Tower	Seattle	109.7	360	29	1983	steel		office
2266	Emigrant Savings Bank	New York City	109.7	360	28	1969			office
2266	Tower Square	Springfield (MA)	109.7	360	28	1971			office
2266	West 8th	Seattle	109.7	360	28	2009	steel		office
2269	777 Main Street	Hartford	109.7	360	26	1967			office
2269	80 Park Plaza	Newark	109.7	360	26	1980			office
2269	Herald Towers Apartments	New York City	109.7	360	26	1912			residential / hotel
2272	The Allerton Hotel Chicago	Chicago	109.7	360	25	1924	steel		hotel
2273	250 West Pratt Street	Baltimore	109.7	360	24	1986	steel		office
2274	AC Hotel/Residence Inn Downtown	Dallas	109.7	360	22	2016			hotel

Rank #	Building Name	City	Height (m)	Height (ft)	Floors	Completion	Material	Use
2275	2 East Oak Street	Chicago	109.7	360	39	1967	concrete	residential
2276	Chestnut Tower	Chicago	109.7	360	36	2000	concrete	residential
2276	Holiday Inn Express Times Square	New York City	109.7	360	36	2008		hotel
2278	Adaire	Tysons Corner	109.7	360	34	2016	concrete	residential
2278	Hilary Gardens	New York City	109.7	360	34	1972		residential
2280	Monte Carlo Las Vegas	Las Vegas	109.7	360	32	1996		hotel / casino
2280	Sheraton Phoenix Downtown	Phoenix	109.7	360	32	2008	concrete/steel	hotel
2282	Walton on the Park	Chicago	109.7	360	31	2010	concrete	residential
2283	Escala	Seattle	109.7	360	30	2009	concrete	residential
2284	Entergy Tower	New Orleans	109.7	360	28	1983		office
2284	Miami-Dade County Courthouse	Miami	109.7	360	28	1928	concrete	government
2286	200 West Jackson	Chicago	109.7	360	27	1970		office
2286	45 Wall Street	New York City	109.7	360	27	1959		office
2286	650 Madison Avenue	New York City	109.7	360	27	1987		office / retail
2289	City Center East	Bellevue	109.7	360	26	2009		office
2290	1111 Broadway	Oakland	109.7	360	24	1990		office
2290	Pacific Corporate Towers III	El Segundo	109.7	360	24	1984		office
2292	Bank of America Tower	Phoenix	109.7	360	23	2000	concrete/steel	office
2293	The Magellan	New York City	109.4	359	34	2003		residential
2294	Camden Post Oak	Houston	109.4	359	33	2003		residential
2295	461 Dean	New York City	109.4	359	32	2016	steel	residential
2296	Renaissance Apartments	New York City	109.4	359	31	1931		residential
2297	425 California Street	San Francisco	109.4	359	27	1967		office
2298	New York University Langone Medical Center - ...	New York City	109.4	359	21	2018	steel	hospital
2299	One Nashville Place	Nashville	109.4	359	23	1985		office
2300	Montage	Houston	109.1	358	29	2009		residential
2300	Mosaic 1	Houston	109.1	358	29	2007		residential
2302	Federated Tower	Pittsburgh	109.1	358	27	1982		office
2303	One Moody Plaza	Galveston	109.1	358	23	1972		office
2304	L'Ecole	New York City	109.1	358	34	1979		residential
2305	City Center	Bellevue	109.1	358	27	1986	composite	office
2306	Ovation	St. Petersburg (FL)	109.1	358	26	2009	concrete	residential
2306	Seneca Niagara Casino Tower	Niagara Falls (NY)	109.1	358	26	2006	steel	hotel / casino
2308	The New York Tower	New York City	109	358	36	1982		residential
2309	Atlantic House	Atlanta	109	358	32	2016	concrete	residential
2310	Figueroa Tower	Los Angeles	109	358	28	1989	steel	office
2311	FNB Tower	Raleigh	109	358	22	2019	concrete	residential / office
2312	Regents Park South	Chicago	108.9	357	37	1972	concrete	residential
2313	1600 Museum Park	Chicago	108.9	357	32	2009	concrete	residential
2314	Jacksonville Center	Jacksonville	108.8	357	24	1989		office
2315	Exhibit on Superior	Chicago	108.8	357	34	2017	concrete	residential
2316	Corning Glass Building	New York City	108.8	357	28	1959		office
2317	Park Central Hotel	New York City	108.8	357	25	1927		hotel
2318	215 East 68th Street	New York City	108.8	357	33	1962		residential
2319	New World Tower	Miami	108.8	357	30	1965	steel	office
2319	Solaire at the Plaza	Orlando	108.8	357	30	2006	concrete	residential
2321	World Trade Center II	Denver	108.8	357	29	1980		office
2322	Lorillard Building	New York City	108.8	357	28	1959		office
2323	Columbus Center	Columbus	108.8	357	25	1965		office
2324	United Western Financial Center	Denver	108.8	357	24	1961		office
2325	Sofitel New York Hotel	New York City	108.6	356	30	2000	concrete	hotel
2326	Eaton Center	Cleveland	108.5	356	28	1983	concrete	office
2326	Towers at Harbor Court	Baltimore	108.5	356	28	1987		residential
2328	100 Montgomery Street	San Francisco	108.5	356	25	1955		office
2329	University Tower	Durham	108.5	356	17	1986		office
2330	211 East 70th Street	New York City	108.5	356	35	1976		residential
2331	2116 Chestnut	Philadelphia	108.5	356	34	2013	concrete	residential
2332	Dynabook Centre	Orlando	108.5	356	21	2008		residential / office

#	Building Name	City	Height (m)	Height (ft)	Floors	Completion	Material	Use
2332	Courtyard New York Downtown	New York City	108.5	356	30	2016	concrete	residential / office hotel
2333	Manhattan/World T...							
2334	3300 North Central Avenue	Phoenix	108.5	356	27	1980	steel	office
2334	NoMo SoHo Hotel	New York City	108.5	356	27	2008		hotel
2336	360 Madison Avenue	New York City	108.5	356	26	2002	steel	office
2337	Resurgens Plaza	Atlanta	108.5	356	25	1988		office
2338	Fifth Street Towers I	Minneapolis	108.4	356	26	1987	composite	office
2339	Westinghouse Tower	Pittsburgh	108.2	355	23	1970	steel	office
2340	Waterside Apartments III	New York City	108.2	355	37	1974		residential
2341	Grand Hyatt San Francisco	San Francisco	108.2	355	35	1972		hotel
2341	The Columbia	New York City	108.2	355	35	1983	concrete	residential
2341	The Fontaine	New York City	108.2	355	35	1982		residential
2344	The Confluence	Denver	108.2	355	34	2017		residential
2345	Central Place Residential Tower	Arlington	108.2	355	31	2017		residential
2346	Gateway One	Newark	108.2	355	30	1971		office
2347	ParkShore Plaza	St. Petersburg (FL)	108.2	355	29	2006	concrete	residential
2347	The Christopher at the Union	Dallas	108.2	355	29	2018	concrete	residential
2349	261 Madison Avenue	New York City	108.2	355	28	1952		office
2350	Esquire Plaza	Sacramento	108.2	355	22	1999	steel	office
2351	Capitol One Bank Building	New Orleans	108.2	355	20	1921		office
2352	RiverCourt	New York City	108.1	355	36	1975		residential
2353	The Landmark	New York City	108	354	36	1971		residential
2354	Grand Tower	Los Angeles	108	354	28	1989	concrete	residential
2355	PNC Center	Cincinnati	108	354	27	1979		office
2356	101 Second Street	San Francisco	108	354	26	1999	steel	office
2357	Amegy Tower	Houston	108	354	24	2016	concrete	office
2357	Imperial Bank Tower	San Diego	108	354	24	1982		office
2359	Broward County Judicial Complex	Fort Lauderdale	108	354	20	2015		government
2360	Manhattan Detention Complex	New York City	108	354	18	1941		government
2361	One City Place	White Plains	107.9	354	35	2004	concrete	residential
2361	Trump Tower at City Center	White Plains	107.9	354	35	2005	concrete	residential
2363	160 Riverside Boulevard at Trump Place	New York City	107.9	354	33	2001	concrete	residential
2363	Alta Roosevelt	Chicago	107.9	354	33	2018	concrete	residential
2365	Carnegie Hill Tower	New York City	107.9	354	32	1982		residential
2366	Fox Plaza	San Francisco	107.9	354	29	1967		residential / office
2367	UBS Tower	Nashville	107.9	354	28	1978		office
2368	Three Galleria Tower	Dallas	107.9	354	26	1991		
2369	Hammer Health Sciences Building	New York City	107.9	354	18	1976		education
2370	The Sutton	New York City	107.7	353	31	2016	concrete	residential
2371	Hale Kaheka	Honolulu	107.6	353	38	1982		residential
2372	New York Marriott Downtown	New York City	107.6	353	37	1991		hotel
2373	200 Central Park South	New York City	107.6	353	35	1964		residential
2374	230 West Monroe Street	Chicago	107.6	353	29	1970		office
2375	One Fifth Avenue	New York City	107.6	353	27	1927		residential
2376	Grand Sierra Resort & Casino	Reno	107.6	353	26	1978		hotel / casino
2377	Glendale Plaza	Glendale	107.6	353	25	1999	steel	office
2378	Azure	New York City	107.3	352	32	2010	concrete	residential
2379	Post Toscana Apartments	New York City	107.3	352	31	2003	concrete	residential
2380	Florsheim Tower	Chicago	107.3	352	30	1984		office
2380	Springfield Hilton	Springfield (IL)	107.3	352	30	1973		hotel
2382	Phoenix West I	Orange Beach	107.3	352	28	2009	concrete	residential
2383	1600 Broadway	Denver	107.3	352	26	1972		office
2384	Warner Center Plaza III	Los Angeles	107.3	352	25	1991		office
2385	Cozumel at Cape Marco in Marco Island	Marco Island	107.3	352	24	1996	concrete	residential
2386	Atelier	Los Angeles	107.3	352	33	2017		residential
2387	Four Seasons Baltimore & Residences	Baltimore	107.3	352	28	2011	concrete	residential / hotel

Rank	Building Name	City	Height (m)	Height (ft)	Floors	Completion	Material	Use
2387	Midwest Life Building	Kansas City	107.3	352	28	1958		hotel
2387	Sheraton Dallas Hotel South Tower	Dallas	107.3	352	28	1958		hotel
2390	Yacht Harbor Tower II	Honolulu	107	351	38	1973	concrete	residential
2391	Crowne Plaza Hotel Downtown Seattle	Seattle	107	351	34	1980	composite	hotel
2392	Trump International Beach Resort	Sunny Isles Beach	107	351	32	2004	concrete	residential / hotel
2393	Atrium Two	Cincinnati	107	351	28	1984	concrete	office
2393	KPMG Center	Los Angeles	107	351	28	1991	steel	office
2395	Key Bank Tower	Salt Lake City	107	351	27	1976		office
2396	527 Madison Avenue	New York City	107	351	26	1986		office
2396	US Bank Tower/Westin Hotel	Cincinnati	107	351	26	1981		hotel / office
2398	580 California Street	San Francisco	107	351	23	1984		office
2399	Albuquerque Plaza	Albuquerque	107	351	22	1990		office
2400	3300 Main	Houston	107	351	28	2020	concrete	residential
2401	300 East 34th Street	New York City	107	351	36	1975		residential
2402	Dominion at Post Oak	Houston	107	351	31	2004		residential
2403	Three Alliance Center	Atlanta	107	351	29	2017	concrete	office
2404	1360 Post Oak Tower	Houston	107	351	25	1985		office
2404	Capitol Square	Sacramento	107	351	25	1992	concrete	office
2404	Wells Fargo Tower	Houston	107	351	25	1983		office
2407	1400 Spring Garden Street	Philadelphia	107	351	19	1958		office
2408	Regency Tower	Honolulu	106.7	350	42	1974	concrete	residential
2409	Malibu Condominiums	Chicago	106.7	350	39	1969	concrete	residential
2409	The Aqua Waikiki Marina Towers	Honolulu	106.7	350	39	1984	concrete	residential
2411	Waikiki Banyan Mauka Tower	Honolulu	106.7	350	38	1979		hotel
2411	Yacht Harbor Tower I	Honolulu	106.7	350	38	1972	concrete	residential
2413	LUMINA II	San Francisco	106.7	350	37	2015		residential
2413	The Ritz-Carlton Residences Waikiki Beach	Honolulu	106.7	350	37	2016	concrete	hotel
2415	The Infinity I	San Francisco	106.7	350	35	2008	concrete	office
2416	Clermont Towers	New York City	106.7	350	34	1964		residential
2416	Stratford Apartments	New York City	106.7	350	34	1969		residential
2418	4 Midtown	Miami	106.7	350	33	2008	concrete	residential
2419	4540 Center Boulevard	New York City	106.7	350	32	2013	concrete	residential
2419	Millennium Hotel Cincinnati	Cincinnati	106.7	350	32	1977		hotel
2419	Parc 55 San Francisco	San Francisco	106.7	350	32	1984		hotel
2419	Samuel B. & David Rose Building	New York City	106.7	350	32	1990		residential / education
2419	Sierra Towers	West Hollywood	106.7	350	32	1966		residential
2424	Luxor Pyramid	Las Vegas	106.7	350	30	1993	steel	hotel / casino
2424	Marriott Riverwalk	San Antonio	106.7	350	30	1979	concrete	hotel
2424	Pacific Tower	Honolulu	106.7	350	30	1972		office
2424	The Curtis – a Doubletree	Denver	106.7	350	30	1974		hotel / residential
2424	The Metropolitan	New York City	106.7	350	30	2004	concrete	residential
2429	Three Illinois Center	Chicago	106.7	350	28	1979		office
2430	Capitol Square	Columbus	106.7	350	26	1984	steel	office
2431	Executive Complex	San Diego	106.7	350	25	1963	steel	office
2431	St. Paul Plaza	Baltimore	106.7	350	25	1989		office
2433	Exelon Tower	Baltimore	106.7	350	20	2016	concrete	residential / office
2434	Trump Parc Stamford	Stamford	106.7	350	35	2009		residential
2435	29-07 Queens Plaza North	New York City	106.7	350	32	2016	concrete	residential / hotel
2435	Trump Park Avenue	New York City	106.7	350	32	1929	steel	hotel
2437	10 West End	New York City	106.7	350	31	2007	concrete	residential
2437	Winstar Building and Addition	New York City	106.7	350	31	1976		office
2439	Chamber of Commerce Building	New York City	106.7	350	30	1926	steel	office
2440	201 North Charles Street Building	Baltimore	106.7	350	28	1967		office
2441	625 North Michigan	Chicago	106.7	350	27	1971		office
2441	Charles Towers North Apartments	Baltimore	106.7	350	27	1967	concrete	residential
2443	Main Place Tower	Buffalo	106.7	350	26	1969		office
2444	Legg Mason Tower	Baltimore	106.7	350	24	2009	concrete	office
2444	One Utah Center	Salt Lake City	106.7	350	24	1991	steel	office

Rank	Building Name	City	Height (m)	Height (ft)	Floors	Completion	Material	Use
2446	Trinity Building	New York City	106.7	350	22	1905	steel	office
2448	Robert T. Matsui Federal Courthouse	Sacramento	106.7	350	16	1992	steel	office / government
2449	Chateau Waikiki	Honolulu	106.4	349	39	1975		residential
2450	Continental Place	Seattle	106.4	349	34	1981	concrete	residential
2451	First Hill Plaza	Seattle	106.4	349	33	1982	concrete	residential
2452	Westin Book-Cadillac Detroit	Detroit	106.4	349	31	1924	steel	hotel
2453	Bunker Hill Towers	Los Angeles	106.4	349	32	1968	steel	office
2454	2 Park Avenue	New York City	106.4	349	28	1928		office
2454	280 Trumbull Street	Hartford	106.4	349	28	1984		office
2456	Capitol Center	Columbia	106.4	349	25	1987		office
2457	601 California Street	San Francisco	106.4	349	22	1960	steel	office
2458	Northwestern Mutual Tower	Milwaukee	106.4	349	19	1990		office
2459	Falcon Towers	New York City	106.2	348	31	1987		residential
2460	LINEA	Chicago	106.2	348	33	2017	concrete	residential
2461	Mercedes House	New York City	106.1	348	32	2012	concrete	residential
2462	Cityplex West Tower	Tulsa	106.1	348	30	1981		hospital
2462	Greektown Casino Hotel	Detroit	106.1	348	30	2009	concrete	hotel
2464	Continental Center	Columbus	106.1	348	26	1973		office
2465	AT&T Building	San Diego	106.1	348	20	1982		office
2466	Eight O Five	Chicago	106.1	348	33	2015	concrete	residential
2467	The Century	New York City	106.1	348	32	1931	steel	residential
2468	The Moderne	Milwaukee	106.1	348	30	2013	concrete	residential
2469	BellTel Lofts	New York City	106.1	348	27	1931		residential
2470	Bank of America Building	New York City	106.1	348	26	1983	steel	office
2471	33 North Dearborn	Chicago	106.1	348	25	1966		office
2472	City National Bank Building	Los Angeles	106.1	348	24	1968	steel	office
2473	Harrah's Las Vegas - Carnival Tower	Las Vegas	106	348	35	1989	concrete	hotel / casino
2474	Pavillion Apartments	New York City	106	348	33	1963		residential
2475	Hilton San Francisco Union Square Tower II	San Francisco	106	348	23	1987		hotel
2476	Park Alexandria	Chicago	105.8	347	32	2003	concrete	residential
2477	Hyatt Regency Chicago East Tower	Chicago	105.8	347	33	1980		hotel
2478	Hawaii Prince I	Honolulu	105.8	347	32	1990	concrete	hotel
2478	Hawaii Prince II	Honolulu	105.8	347	32	1990	concrete	hotel
2480	One Renaissance Square	Phoenix	105.8	347	26	1986	concrete	office
2481	Henry W. Oliver Building	Pittsburgh	105.8	347	25	1910	steel	office
2482	2555 Grand Avenue	Kansas City	105.8	347	24	2003	steel	office
2483	Sofitel Chicago Water Tower	Chicago	105.8	347	33	2002	concrete	hotel
2484	Le Premier	New York City	105.8	347	32	1980		residential
2485	Drake Tower	Chicago	105.8	347	30	1929		residential
2486	10960 Wilshire Boulevard	Los Angeles	105.8	347	24	1971		office
2487	Century Park Plark Plaza	Los Angeles	105.8	347	24	1973		office
2488	National City Center	Troy	105.6	346	25	1975		office
2489	Edgewater Plaza South	Chicago	105.5	346	38	1971	concrete	residential
2490	Southampton Apartments	Jersey City	105.5	346	36	2000	concrete	residential
2491	North Shore Towers - Amherst Tower	New York City	105.5	346	34	1975		residential
2491	North Shore Towers - Coleridge Tower	New York City	105.5	346	34	1975		residential
2493	The Eagle	New York City	105.5	346	32	2018	concrete	residential
2494	777 Avenue of the Americas	New York City	105.5	346	31	2001	concrete	residential
2495	The Gallery at Harborplace	Baltimore	105.5	346	28	1988		office
2496	Amazon Tower IV	Seattle	105.5	346	25	2020	composite	office
2497	Hilcorp Energy Tower	Houston	105.5	346	23	2016	concrete	office
2498	Plaza Towers Apartments	New York City	105.5	346	33	1964	concrete	residential
2499	Beau Rivage Casino Hotel	Biloxi	105.5	346	32	1999		hotel / casino
2500	The Eldorado	New York City	105.5	346	30	1931		residential
2501	The Metropolitan	New York City	105.5	346	30	1931	steel	residential

#	Building Name	City	Height (m)	Height (ft)	Floors	Completion	Material	Use
2501	The Majestic	New York City	105.2	345	29	1931	steel	residential
2502	The Wellesley	New York City	105.2	345	35	1983		residential
2503	29 Park Madison	New York City	105.2	345	34	2008	concrete	residential
2503	New Yorker East Apartments	New York City	105.2	345	34	1975	concrete	residential
2503	The Regent	New York City	105.2	345	34	1981		residential
2506	Zeckendorf Towers I	New York City	105.2	345	27	1987		residential / office
2506	Zeckendorf Towers II	New York City	105.2	345	27	1987		residential / office
2506	Zeckendorf Towers III	New York City	105.2	345	27	1987		residential / office
2506	Zeckendorf Towers IV	New York City	105.2	345	27	1987		residential / office
2510	Financial Center	Des Moines	105.2	345	25	1973	concrete	office
2510	Westlake Center	Seattle	105.2	345	25	1988	steel	office / retail
2512	Federal Building & J.W. McCormack Post	Boston	105.2	345	22	1931	steel	government
2512	Nigerian Mission to the United Nations	New York City	105.2	345	22	1992		office
2514	Plaza Towers	Grand Rapids	105.2	345	34	1991	concrete	residential / hotel
2515	SoBro	Nashville	105.2	345	32	2016		residential
2515	The Palms 2	Fort Lauderdale	105.2	345	32	1999	concrete	residential
2517	West Sixth Tempe Tower 2	Tempe	105.2	345	30	2011	concrete	residential
2518	West Ocean Condominiums I	Long Beach	105.2	345	29	2007	concrete	residential
2519	UT Health Center	Houston	105.2	345	25	1974		education / hospital
2520	La Gorce Palace	Miami Beach	105.1	345	34	1996	concrete	residential
2520	Ruppert-Yorkville Towers	New York City	105.1	345	34	1975		residential
2522	Marriott AC Hotel	New York City	105	344	33	2018	concrete	hotel
2522	Nine O Nine Kapiolani	Honolulu	105	344	33	2007	concrete	residential
2524	Eleven40	Chicago	105	344	31	2018	concrete	residential
2525	Sessanta	New York City	105	344	27	2009	concrete	residential
2526	Fourth & Blanchard Building	Seattle	105	344	25	1979		office
2527	1801 North Lynn Street	Arlington	105	344	24	2002		residential / office
2528	Three PNC Plaza	Pittsburgh	105	344	23	2010	steel/concrete	residential / hotel / office
2529	The Heritage I	New York City	104.9	344	35	1975		residential
2529	The Heritage II	New York City	104.9	344	35	1975		residential
2531	Astor Terrace	New York City	104.9	344	32	1986		residential
2532	Three Gateway Center	Pittsburgh	104.9	344	24	1952	steel	office
2533	360 East 72nd Street	New York City	104.9	344	34	1963		residential
2534	The Avery	New York City	104.9	344	30	2008	concrete	residential
2535	The Wilshire	Los Angeles	104.9	344	27	1990	concrete	residential
2536	111 Wall Street	New York City	104.9	344	24	1966		office
2536	The Proscenium	Atlanta	104.9	344	24	2001		office
2538	Land Title Building Annex	Philadelphia	104.9	344	22	1902	steel	office
2539	The Atlantic	Jersey City	104.8	344	35	1998	concrete	residential
2540	Hyatt Regency McCormick Place	Chicago	104.8	344	33	1998	concrete	hotel
2541	414 Water Street	Baltimore	104.8	344	33	2008	concrete	residential
2542	1800 Larimer	Denver	104.7	344	22	2010		office
2543	The Helux	New York City	104.6	343	33	1998		residential
2544	Hyatt Hotel	Dallas	104.6	343	30	1978		hotel
2545	450 Sutter Street	San Francisco	104.6	343	26	1929		office
2546	5 Penn Plaza	New York City	104.6	343	24	1916	steel	office
2547	Waipuna Apartments	Honolulu	104.5	343	38	1972		residential
2548	The Wellington	New York City	104.5	343	30	1965		residential
2549	Philtower	Tulsa	104.5	343	24	1927	steel	residential / office
2550	Avalon Brooklyn Bay	New York City	104.5	343	28	2017	concrete	residential
2551	HarborView Condominium	Baltimore	104.4	343	29	1993	concrete	residential
2552	301 East 50th Street	New York City	104.4	342	29	2015	concrete	residential
2553	DoubleTree by Hilton Hotel New York Times Squ...	New York City	104.3	342	35	2017	concrete	hotel
2554	Fairfield Inn & Suites by Marriott New York M...	New York City	104.3	342	33	2009		hotel
2554	Four Points by Sheraton - Midtown Times Square	New York City	104.3	342	33	2009	concrete	hotel

#	Building Name	City	Height (m)	Height (ft)	Floors	Completion	Material	Use
2556	Hunter's Point South Crossing	New York City	104.3	342	32	2015	concrete	residential
2557	Mill Rock Plaza	New York City	104.3	342	31	1977	concrete	residential
2558	30 East 85th Street	New York City	104.3	342	30	1987		residential
2559	M.I.T. Kendall Square Dorm	Cambridge	104.3	342	29	2020		residential
2560	Connaught Tower	New York City	104.2	342	34	1974		residential
2561	210 West Rittenhouse Square	Philadelphia	104.2	342	33	1989		hotel
2562	Affinia Manhattan	New York City	104.2	342	31	1930		hotel
2563	The Palms 1	Fort Lauderdale	104.2	342	30	2001	concrete	residential
2564	Broadway Plaza	Rochester, MN	104.2	342	29	2004	concrete	residential
2564	Peck Plaza	Daytona Beach Shores	104.2	342	29	1974	concrete	residential
2566	222 North LaSalle	Chicago	104.2	342	26	1926		office
2567	1250 Poydras Plaza	New Orleans	104.2	342	24	1979		office
2568	Regents Park North	Chicago	104.2	342	36	1974	concrete	residential
2569	Freeport-McMoRan Center	Phoenix	104.1	342	26	2009	steel/concrete	office
2570	Waikiki Banyan Makai Tower	Honolulu	104	341	36	1978		residential
2571	Tower East Apartments	New York City	104	341	34	1962	concrete	residential
2572	Tivoli Towers	New York City	104	341	33	1974		residential
2573	1515 Poydras	New Orleans	104	341	29	1984		office
2573	Hilton New Orleans Riverside	New Orleans	104	341	29	1977		hotel
2575	Nouvelle	Tysons Corner	104	341	27	2015	concrete	residential
2576	Taino Towers Apartments III	New York City	103.9	341	35	1979	concrete	residential
2577	Hilton Hotel at 54th	New York City	103.9	341	34	2013	concrete	hotel
2578	High Point I	Fort Myers	103.9	341	33	2007	concrete	residential
2579	Two Shell Plaza	Houston	103.9	341	26	1971		office
2580	Candler Building	New York City	103.9	341	24	1912		office
2581	333 Market Street	Harrisburg	103.9	341	22	1979		office
2582	Waikiki Sunset	Honolulu	103.9	341	37	1979		residential / hotel
2583	Grovenor House	Miami	103.9	341	33	2006	concrete	residential
2583	The Yacht Club at Portofino	Miami Beach	103.9	341	33	1999	concrete	residential
2585	Distrikt Hotel	New York City	103.9	341	32	2009	concrete	hotel
2586	Hampton House Apartments	New York City	103.9	341	31	1985		residential
2587	Seaholm Residences	Austin	103.9	341	30	2016		residential
2588	Center City Tower	Pittsburgh	103.9	341	26	1971		office
2588	First National Building	Detroit	103.9	341	26	1930	steel	office
2588	Phoenix Corporate Center	Phoenix	103.9	341	26	1965	concrete	office
2591	Wall Street Exchange Building	New York City	103.9	341	25	1903	steel	office
2592	100 Washington Square	Minneapolis	103.8	341	22	1981	concrete	office
2593	High Point II	Fort Myers	103.6	340	33	2007	concrete	office
2594	Courtyard by Marriott New York Times Square S...	New York City	103.6	340	32	1998		hotel
2594	Morgan Court	New York City	103.6	340	32	1984		residential
2594	Oasis I	Fort Myers	103.6	340	32	2008	concrete	residential
2597	Ariel West	New York City	103.6	340	31	2008	concrete	residential
2598	Chicago Hilton & Towers	Chicago	103.6	340	29	1927	steel	hotel
2599	Cosmopolitan on the Park	Portland	103.6	340	28	2016	concrete	residential
2600	Dominion Tower	Norfolk	103.6	340	26	1987	steel	office
2601	Biltmore Tower	Los Angeles	103.6	340	25	1987		office
2601	Merchandise Mart	Chicago	103.6	340	25	1930	steel	
2601	Waterfront Plaza I	Louisville	103.6	340	25	1991		office
2601	Waterfront Plaza II	Louisville	103.6	340	25	1993		office
2605	Hyatt Regency Atlanta	Atlanta	103.6	340	24	1967		hotel
2606	135 Main Street	San Francisco	103.6	340	22	1990		office
2606	The Kirby Collection Residential Tower	Houston	103.6	340	22	2017	concrete	residential / retail
2608	AT&T Building	Detroit	103.6	340	20	1927		office
2609	400 North Broad Street	Philadelphia	103.6	340	18	1924		residential
2610	Contessa Apartments	Honolulu	103.6	340	38	-		residential
2611	Tower 58	New York City	103.6	340	34	1969		residential
2612	30 Lincoln Plaza	New York City	103.6	340	33	1978		residential
2612	Paoakalani Tower	Honolulu	103.6	340	33	1979		hotel

#	Building Name	City	Height (m)	Height (ft)	Floors	Completion	Material	Use
2612	Pointe of St. Paul Condominiums	St. Paul	103.6	340	33	1988		residential
2615	The InterContinental San Francisco	San Francisco	103.6	340	31	2008	concrete	hotel
2616	37 Blue Slip	New York City	103.6	340	30	2018	concrete	residential
2617	The Cielo	New York City	103.6	340	27	2006		residential
2617	The Plaza	Des Moines	103.6	340	27	1985	concrete	residential
2619	Munson Building	New York City	103.6	340	26	1921		residential
2619	Two Rector Street	New York City	103.6	340	26	1907	steel	office
2621	William S. Moorhead Federal Building	Pittsburgh	103.6	340	23	1964		government
2622	Oasis II	Fort Myers	103.6	340	32	2008	concrete	residential
2623	Renaissance Center 500 Tower	Detroit	103.4	339	21	1981		office
2623	Renaissance Center 600 Tower	Detroit	103.4	339	21	1981		office
2625	3150 North Lake Shore Drive	Chicago	103.3	339	38	1963	concrete	residential
2626	Fairmont Apartments	New York City	103.3	339	33	1979		residential
2627	The Dorchester	Philadelphia	103.3	339	32	1963		residential
2628	Windsor on the Lake	Austin	103.3	339	31	2008	concrete	residential
2629	501 Madison Avenue	New York City	103.3	339	30	1930		office
2630	Cleveland Marriott Downtown at Key Center	Cleveland	103.3	339	28	1991		hotel
2631	National City Center	Fort Wayne	103.3	339	26	1970		office
2632	Laurence G. Payson House	New York City	103.3	339	35	1966		residential
2633	The Grand Tier	New York City	103.3	339	30	2004		residential
2634	Comerica Bank Building	San Diego	103.3	339	24	1974		office
2635	Verizon Building	Pittsburgh	103.3	339	21	1931	steel	office
2636	99 John Street	New York City	103.1	338	28	1933		residential
2637	US Bank Building	St. Paul	103.1	338	25	1975		office
2638	Hilton Alexandria Mark Center	Alexandria (VA)	103	338	30	1985	concrete	hotel
2639	140 Riverside Boulevard at Trump Place	New York City	103	338	26	2003		residential
2640	1550 North Lake Shore Drive Apartments	Chicago	103	338	34	1960	concrete	residential
2641	Co-Op City Building 13	New York City	103	338	33	1970		residential
2641	Co-Op City Building 19	New York City	103	338	33	1970		residential
2641	Co-Op City Building 25	New York City	103	338	33	1970		residential
2641	Co-Op City Building 34	New York City	103	338	33	1970		residential
2641	Co-Op City Building 7	New York City	103	338	33	1970		residential
2646	Flamingo Resort Residences III	Miami Beach	103	338	32	2001	concrete	residential
2647	255 East 74th Street	New York City	103	338	30	2009	concrete	residential
2648	AVA Theatre District Tower	Boston	103	338	29	2015	composite	residential
2648	Beacon	Cleveland	103	338	29	2019	concrete	residential
2650	University Hall	Chicago	103	338	28	1965	concrete	education / office
2651	Catalyst	Charlotte	103	338	27	2009		residential
2652	71 Stevenson Street	San Francisco	103	338	26	1986		office
2652	Bank of Tokyo Building	New York City	103	338	26	1896	steel	office
2654	Le Meridien Hotel	Houston	103	338	25	2017	concrete	hotel
2654	Wells Fargo Plaza	Tacoma	103	338	25	1970	concrete	office
2656	1001 Woodward	Detroit	103	338	23	1965	steel	office
2656	The Bryant Park Hotel	New York City	103	338	23	1924	steel	hotel
2658	2400 Chestnut Street Apartments	Philadelphia	102.7	337	34	1979		residential
2659	Lefcourt Clothing Center	New York City	102.7	337	26	1928		office
2660	ParkWest Tower I	Houston	102.7	337	25	1984		office
2660	Wortham Tower	Houston	102.7	337	25	1965		office
2662	J Condominium	New York City	102.7	337	31	2007		residential
2663	Circus Circus West Tower	Las Vegas	102.7	337	35	1996	concrete	hotel / casino
2663	The Concerto	New York City	102.7	337	35	1991	concrete	residential
2663	The St. Tropez	New York City	102.7	337	35	1964		residential
2666	The Floridian	Miami Beach	102.7	337	33	1997	concrete	residential
2667	The Empire	New York City	102.7	337	32	2001		residential
2668	200 East Delaware	Chicago	102.4	336	36	1972	concrete	residential
2669	Centurv Tower	Chicago	102.4	336	28	1930	concrete	residential

#	Building Name	City	Height (m)	Height (ft)	Floors	Completion	Material	Use
2670	Loop Transportation Center	Chicago	102.4	336	27	1985	concrete	office
2671	Main Tower	Dallas	102.4	336	26	1973		
2671	Twelve Atlantic Station	Atlanta	102.4	336	26	2005	concrete	residential / hotel
2673	Bank of America Center	Austin	102.4	336	25	1975		office
2673	The Packard Grande	Philadelphia	102.4	336	25	1924		residential
2675	Frost Bank Building	Corpus Christi	102.4	336	23	1983		office
2676	One Dayton Centre	Dayton	102.4	336	20	1989	concrete	office
2677	Courts Brickell Key	Miami	102.4	336	34	2002	concrete	residential
2678	The Clarendon	Boston	102.4	336	32	2009	concrete	residential
2679	International Plaza Apartments	New York City	102.4	336	28	1984		residential
2680	401 Broadway	New York City	102.4	336	26	1930		office
2681	101 Huntington Avenue	Boston	102.4	336	25	1973		office
2681	875 Avenue of the Americas	New York City	102.4	336	25	1927	steel	office
2681	Kaiser Engineering Building	Oakland	102.4	336	25	1984		office
2684	One Financial Plaza	Hartford	102.1	335	26	1975		office
2685	Elm Street Plaza	Chicago	102.1	335	33	1974	concrete	residential
2686	Imperial Palace Casino Hotel	Biloxi	102.1	335	32	1998	concrete	hotel / casino
2687	The Oliver Cromwell	New York City	102.1	335	30	1927	concrete	residential
2688	1 Beekman Street	New York City	102.1	335	25	2019	concrete	residential
2689	BMO Harris Financial Center	Milwaukee	102.1	335	23	2019	concrete	office
2690	The Villa on Eaton Square	Honolulu	102.1	335	37	1975		residential
2691	800 5th Avenue	New York City	102.1	335	33	1978		residential
2691	East Winds Condominium	New York City	102.1	335	33	1974		residential
2693	Cielo	Seattle	102.1	335	32	2015	composite	residential
2693	Larimer Place	Denver	102.1	335	32	1981		residential
2693	The Veneto	New York City	102.1	335	32	2007	concrete	residential
2696	The Mirage	Las Vegas	102.1	335	31	1989		hotel / casino
2697	World's Tower Building	New York City	102.1	335	30	1914		office
2698	499 Park Avenue	New York City	102.1	335	27	1980		office
2699	Michigan Plaza North	Chicago	102.1	335	25	1981		office
2700	410 Building	Denver	102.1	335	24	1978	steel/concrete	office
2701	The Grandview	Atlanta	102	335	36	1990	concrete	residential
2702	990 North Lake Shore Drive	Chicago	102	335	33	1973	concrete	residential
2702	Andover Apartments	New York City	102	335	33	1975		residential
2702	Columbus House Apartments	New York City	102	335	33	1970		residential
2705	The Lausanne	New York City	102	335	32	1977		residential
2706	The Marmara Manhattan	New York City	102	335	31	1991		hotel
2707	1919 Market	Philadelphia	102	335	29	2016		residential
2707	World Trade Center I	Denver	102	335	29	1980		office
2709	Carlton Park Apartments	New York City	102	335	27	1974		residential
2710	3 Columbus Circle	New York City	102	335	26	2011	steel	office
2711	Wilshire Landmark I	Los Angeles	102	335	24	1986		office
2712	1000 Wilshire	Los Angeles	102	335	21	1987		office
2713	Beneficial Financial Group Tower	Salt Lake City	102	335	20	1998	steel	office
2714	Arlo NoMad	New York City	101.9	334	31	2016	concrete	hotel
2715	The Bristol	New York City	101.8	334	33	1974		residential
2716	Staybridge Suites Times Square - New York Cit...	New York City	101.8	334	32	2009	concrete	hotel
2717	The Impala	New York City	101.8	334	31	2001	concrete	residential
2718	The Mark	Houston	101.8	334	30	2001		residential
2719	One Cardinal Way	St. Louis	101.8	334	29	2020	concrete	residential
2720	Catalyst	Houston	101.8	334	28	2017	concrete	residential
2721	285 Madison Avenue	New York City	101.8	334	27	1926		office
2721	Kratter Building	New York City	101.8	334	27	1954		office
2723	35xv	New York City	101.8	334	25	2016	concrete/steel	residential / education
2723	Saint Ann Court	Dallas	101.8	334	25	2009		residential
2725	Transunion Building	Chicago	101.8	334	24	1961	concrete	office
2726	Newport Lofts	Las Vegas	101.8	334	23	2007	steel	residential / retail
2727	Hartford Plaza	Hartford	101.8	334	22	1967		office

#	Building Name	City	Height (m)	Height (ft)	Floors	Completion	Material	Use
2728	Taino Towers Apartments I	New York City	101.8	334	35	1979	concrete	residential
2728	Taino Towers Apartments II	New York City	101.8	334	35	1979	concrete	residential
2728	Taino Towers Apartments IV	New York City	101.8	334	35	1979	concrete	residential
2731	365 Nicollet	Minneapolis	101.7	334	30	2018	concrete	residential
2732	Ala Wai Plaza Skyrise	Honolulu	101.5	333	38	1972		residential
2733	1212 North Lake Shore Drive	Chicago	101.5	333	36	1969	concrete	residential
2733	Marco Polo Residences	Honolulu	101.5	333	36	1971		residential
2735	2500 North Lakeview	Chicago	101.5	333	35	1974	concrete	residential
2736	Dorchester Towers	New York City	101.5	333	34	1964		residential
2737	Kukui Plaza Diamond Ewa Tower	Honolulu	101.5	333	33	1976	concrete	residential
2737	Kukui Plaza Diamond Head Tower	Honolulu	101.5	333	33	1976	concrete	residential
2739	Bayfront Tower	St. Petersburg (FL)	101.5	333	29	1975	concrete	residential
2740	Canada House	New York City	101.5	333	27	1957		office
2741	Bank of America Center	Richmond	101.5	333	26	1974	steel	office
2741	One Galleria Tower I	Dallas	101.5	333	26	1983		
2743	Galleria Tower I	Houston	101.5	333	25	1973		office
2744	55 East Jackson	Chicago	101.5	333	24	1962	steel	office
2745	Liberty Building	Buffalo	101.5	333	23	1925	steel	office
2746	U.S. Federal Courthouse	San Diego	101.5	333	16	2012	steel	office
2747	Bridgeview	San Francisco	101.4	333	26	2002	concrete	residential / retail
2748	200 Cadman Plaza	New York City	101.4	333	33	1973		residential
2749	Arkes Family Pavilion	Chicago	101.4	333	25	1979		hospital
2750	Inland Steel Building	Chicago	101.3	332	19	1958	steel	office
2751	Plaza Venetia Hotel	Miami	101.2	332	33	1979	concrete	residential / hotel
2752	Miami Marriott Biscayne Bay	Miami	101.2	332	31	1979	concrete	hotel
2753	220 West 41st Street	New York City	101.2	332	30	2015	concrete	hotel
2754	Alina I	Los Angeles	101.2	332	28	2011	concrete	residential
2755	1st Tennessee Bank Building	Memphis	101.2	332	25	1964	steel	office
2755	Chase Tower	South Bend	101.2	332	25	1971		hotel / office
2757	Concord City Centre	Chicago	101.2	332	23	1927	steel	residential
2758	Mayfair Towers	New York City	101.2	332	36	1964	steel	residential
2759	270 Broadway	New York City	101.2	332	28	1930	steel	office
2760	Peachtree Center South	Atlanta	101.2	332	27	1969		office
2761	Renaissance City Club Apartments	Detroit	101.1	332	33	1985		residential
2762	Banyan Tree Plaza	Honolulu	101	331	35	1974	concrete	residential
2763	Tropicana Casino & Resort Atlantic City - Hav...	Atlantic City	101	331	33	2004		hotel
2764	The Octavia	New York City	101	331	32	1985	concrete	residential
2765	Madison Green Condominiums	New York City	101	331	30	1982		residential
2766	Morongo Casino Tower	Cabazon	101	331	27	2004		hotel / casino
2767	667 Madison Avenue	New York City	101	331	24	1989		office
2768	AT&T Longlines Building	Kansas City	101	331	20	1973		office
2769	Park Regis	New York City	100.9	331	33	1974		residential
2770	The Grand Millennium	New York City	100.9	331	32	1996		residential / retail
2771	W Downtown Atlanta Hotel & Residences	Atlanta	100.9	331	28	2009	concrete	residential / hotel
2772	Wells Fargo Plaza	San Diego	100.9	331	23	1984		office
2773	Phoenix Plaza One	Phoenix	100.9	331	20	1988		office
2773	Phoenix Plaza Two	Phoenix	100.9	331	20	1990		office
2775	Gold Coast Galleria	Chicago	100.9	331	32	1991	concrete	residential
2776	Peachtree Center North	Atlanta	100.9	331	27	1967		office
2777	American Center	Southfield	100.9	331	25	1975	steel	office
2778	40 West 4th Centre	Dayton	100.9	331	22	1969		office
2779	180 Montague Street	New York City	100.9	331	33	2000	concrete	residential
2780	AT&T Building	Pittsburgh	100.7	330	16	1969		telecommunications / office
2781	Park East Tower	St. Louis	100.7	330	26	2007	concrete	residential
2782	Belmont Apartments	New York City	100.6	330	33	1981		residential
2783	Trump Plaza I	West Palm Beach	100.6	330	32	1986	concrete	residential
2783	Trump Plaza II	West Palm Beach	100.6	330	32	1986	concrete	residential
----			----	----	----	----		

2785	Post Oak	Houston	100.6	330	29	2014	concrete	residential
2786	Clorox Building	Oakland	100.6	330	24	1976	steel	office
2787	200 Carondelet	New Orleans	100.6	330	23	1929	steel	residential
2788	2 Wall Street	New York City	100.6	330	22	1933	steel	office
2789	1001 17th Street	Denver	100.6	330	21	1977		office
2790	Frick Building	Pittsburgh	100.6	330	20	1902	steel	office
2791	Suffolk County Courthouse	Boston	100.6	330	19	1939	steel	government
2792	Ecolab Building	St. Paul	100.6	330	17	1991		office
2793	888 Grand Hope Lofts	Los Angeles	100.6	330	34	2018		residential
2794	Cosmopolitan	Seattle	100.6	330	33	2007	concrete	residential
2795	FirstMerit Tower	Akron	100.6	330	27	1931	steel	office
2796	525 West Monroe Street	Chicago	100.6	330	25	1983	concrete	office
2796	Charles Center South	Baltimore	100.6	330	25	1975	steel	office
2796	Sage Plaza	Houston	100.6	330	25	1983		office
2796	Wells Fargo Tower	Baltimore	100.6	330	25	1985		office
2800	Bank of America Building	Midland	100.6	330	24	1976		office
2800	Grand America Hotel	Salt Lake City	100.6	330	24	2001		hotel
2802	ADA Building	Chicago	100.6	330	23	1965	composite	office
2802	UniSource Energy Tower	Tucson	100.6	330	23	1986	steel	office
2804	500 West Fifth Street	Winston-Salem	100.6	330	21	1980	steel	office
2805	525 North Tryon	Charlotte	100.6	330	19	1999		office
2806	Aquablu	Jersey City	100.6	330	33	2009		residential
2807	150 East 57th Street	New York City	100.6	330	32	1999		residential
2808	Montebello	Houston	100.6	330	30	2004	concrete	residential
2809	Four Seasons Hotel	Houston	100.6	330	29	1981		hotel
2809	Sheraton Philadelphia Downtown Hotel	Philadelphia	100.6	330	29	1980		hotel
2811	1133 South Hope Street	Los Angeles	100.6	330	28	2019		residential
2812	55 Second Street	San Francisco	100.6	330	25	2002	steel	office
2813	Avenue of the Americas Plaza	New York City	100.6	330	24	1989		office
2813	Royal Towers Apartments	San Francisco	100.6	330	24	1964		residential
2815	150 California Street	San Francisco	100.6	330	23	1999	steel	office
2815	Standard & Poor's Building	New York City	100.6	330	23	1921		office
2817	65 Broadway	New York City	100.6	330	22	1917		office
2818	One Penn Center	Philadelphia	100.6	330	20	1930		office
2819	Museum Park Place 2	Chicago	100.4	329	30	2009	concrete	residential
2820	South Shore Beach Apartments	Chicago	100.3	329	34	1965	concrete	residential
2821	Adams Tower	New York City	100.3	329	32	1968		residential
2821	Glenn Gardens Apartments	New York City	100.3	329	32	1975		residential
2823	San Francisco Marriott Union Square	San Francisco	100.3	329	29	1972		hotel
2824	292 Madison Avenue	New York City	100.3	329	25	1923	steel	office
2825	Two Northside Piers	New York City	100.3	329	30	2009	concrete	residential
2826	The Regatta	Philadelphia	100.3	329	29	2006		residential
2827	Hilton Memphis	Memphis	100.3	329	27	1975		hotel
2828	The Westin Providence	Providence	100.3	329	25	1993		hotel
2829	44 Wall Street	New York City	100.3	329	22	1926	steel	office
2830	840 North Lake Shore Drive	Chicago	100.2	329	27	2004	concrete	residential
2831	East River Tower Apartments	New York City	100	328	33	1971		residential
2831	Michigan Terrace Condominiums	Chicago	100	328	33	1963	concrete	residential
2833	Aloft Austin Downtown and Element Austin Down...	Austin	100	328	31	2017	concrete	hotel
2833	Country Club Tower East	Denver	100	328	31	2017	concrete	residential
2833	Country Club Tower West	Denver	100	328	31	2017	concrete	residential
2833	The Laurel	New York City	100	328	31	2009	concrete	residential
2837	Keith Plaza Apartments	New York City	100	328	30	1975		residential
2837	The Aurora	New York City	100	328	30	1996		residential
2839	Hilton Garden Inn Financial Center	New York City	100	328	29	2017	concrete	hotel
2839	Master Apartments	New York City	100	328	29	1929	steel	residential
2841	Forte Condominiums	New York City	100	328	28	2007	concrete	residential

Rank	Building Name	City	Height (m)	Height (ft)	Floors	Completed	Material	Use
2842	One Brickell Square	Miami	100	328	26	1985		office
2844	300 Park Avenue	New York City	100	328	25	1955		office
2844	LVMH Tower	New York City	100	328	25	1999	steel	office
2844	World Savings Center	Los Angeles	100	328	25	1983		office
2847	Bechtel Building	San Francisco	100	328	23	1967		office
2847	E.ON U.S. Center	Louisville	100	328	23	1989	composite	office
2847	Elihu M. Harris State Office Building	Oakland	100	328	23	1998	steel	government
2850	225 Bush Street	San Francisco	100	328	22	1922	steel	office
2851	Eighteen Eighty Eight Building	Los Angeles	100	328	21	1971	steel	office
2852	Premier Health Center	Dayton	100	328	20	1989	steel	office
2853	5000 Town Center	Southfield	100	328	33	1984	concrete	residential
2854	1240 North Lake Shore Drive	Chicago	100	328	32	1971	concrete	residential
2855	Victory Place	Dallas	100	328	25	2017	concrete	residential
2856	Capital One Plaza	Houston	100	328	22	1982		office
2857	45 West 67th Street	New York City	100	328	32	1984		residential
2858	ThreeTen East 53	New York City	100	328	30	2007	concrete	residential
2859	One Riverway	Houston	100	328	25	1978		office
2860	300 West 6th Street	Austin	100	328	23	2002	concrete	office
2861	Union Pacific Center	Omaha	100	328	19	2004		office
2862	Brickell City Tower	Miami	99.9	328	33	1986	concrete	office
2863	530 North Lake Shore Drive	Chicago	99.9	328	29	2003	concrete	residential
2864	Michael DiSalle Building	Toledo	99.8	327	22	1983		office
2865	Marquette Place	Minneapolis	99.8	327	36	1985	concrete	residential
2866	Audubon Tower	New York City	99.7	327	32	1964	concrete	residential
2866	Court Plaza	New York City	99.7	327	32	1974		residential
2866	Park Tower	New York City	99.7	327	32	1964	concrete	residential
2866	St. Nicholas Tower	New York City	99.7	327	32	1964	concrete	residential
2866	Wadsworth Tower	New York City	99.7	327	32	1964	concrete	residential
2871	Harrah`s New Orleans - Poydras Street Hotel	New Orleans	99.7	327	26	2006	concrete	hotel
2872	545 8th Avenue	New York City	99.7	327	23	1927	steel	office
2872	The Tower	Los Angeles	99.7	327	23	1988	composite	office
2874	The 400 Building	St. Paul	99.7	327	21	1982		office
2875	Plaza Tower	Knoxville	99.7	327	27	1979		office
2876	Adolphus Tower	Dallas	99.7	327	27	1954		
2877	Bank of New York Building	New York City	99.7	327	26	1958		office
2878	43 Exchange Place	New York City	99.7	327	25	1903	steel	office
2879	Herald Square Building	New York City	99.7	327	24	1930		office
2880	Park Central III	Dallas	99.7	327	20	1975		
2881	AT&T Annex	Detroit	99.7	327	17	1973		office
2882	Two Gotham Center	New York City	99.6	327	22	2011	composite	office
2883	Landmark Tower	St. Paul	99.6	327	26	1983	steel	residential / office / retail
2884	The Seville	New York City	99.4	326	31	2002	concrete	residential
2885	Hanover Montrose	Houston	99.4	326	30	2016	concrete	residential
2886	MyBrickell	Miami	99.4	326	25	2014	concrete	residential
2887	222 2nd Avenue South	Nashville	99.4	326	26	2017	concrete	office
2888	Columbus Square	New York City	99.4	326	30	2010	concrete	residential / retail
2889	Tampa Marriott Waterside Hotel & Marina	Tampa	99.4	326	27	2000		hotel
2890	Bell Telephone Building	Dallas	99.4	326	23	1964		office
2891	One Newark Center	Newark	99.4	326	22	1992		office
2892	101 Wall Street	New York City	99.2	325	27	1931	steel	residential
2893	MGM Grand at Foxwoods	Ledyard Center	99.1	325	26	2007		hotel / casino
2894	500 North Michigan Avenue	Chicago	99.1	325	24	1968	concrete	office
2895	University of Washington Plaza	Seattle	99.1	325	22	1975	composite	office
2896	HUB Tower	Des Moines	99.1	325	21	1986		office / retail
2897	Daniels & Fisher Tower	Denver	99.1	325	20	1910	steel	office
2897	Rocky Mountain Tower	Glendale	99.1	325	20	1984		office

Year	Building Name	City	Height (m)	Height (ft)	Floors	Completion	Material	Use
1899	Equi Insurance Building	Des Moines	99.1	325	16	1897		
1900	The Breakers at Edgewater Beach	Chicago	99.1	325	33	1987	concrete	residential
1901	The John Ross Tower	Portland	99.1	325	32	2007	concrete	residential
1902	Holiday Inn	Houston	99.1	325	30	1971		hotel
1902	Mirabella	Portland	99.1	325	30	2010	concrete	residential
1902	The Ardea	Portland	99.1	325	30	2008	concrete	residential
1905	Fairmont San Francisco	San Francisco	99.1	325	29	1961		hotel
1906	TradeMark	Charlotte	99.1	325	28	2007	concrete	residential
1907	City Federal Condominiums	Birmingham (AL)	99.1	325	27	1913		residential
1908	Galt House	Louisville	99.1	325	25	1972		hotel
1909	4 Greenspoint Plaza	Houston	99.1	325	24	1983		office
1909	Two Galleria Tower	Dallas	99.1	325	24	1985		
1909	Wyndham San Antonio Riverwalk	San Antonio	99.1	325	24	2006		hotel
1912	101 Barclay Street	New York City	99.1	325	23	1985		office
1912	101 North Wacker	Chicago	99.1	325	23	1980		office
1912	German House	New York City	99.1	325	23	1995		office
1915	Chase Bank Tower	Austin	99.1	325	22	1974		office
1915	Lewisohn Building	New York City	99.1	325	22	1915		office
1915	Magnolia Hotel - Houston	Houston	99.1	325	22	1926		hotel
1918	Harris County Criminal Justice Center	Houston	99.1	325	21	1999		government
1919	Mobile Marriott Hotel	Mobile	99.1	325	20	1979		hotel
1920	515 West 59th Street	New York City	99	325	33	1973		residential
1920	Park Ten	New York City	99	325	33	1969		residential
1922	Asten House Apartments	New York City	99	325	32	1982	concrete	residential
1922	Instrata Gramercy	New York City	99	325	32	1992	concrete	residential
1922	Promenade Apartments	New York City	99	325	32	1973		residential
1922	The Beaumont	New York City	99	325	32	1983		office / residential
1926	Fairfield Inn New York/Manhattan Financial Di...	New York City	99	325	31	2015	concrete	hotel
1927	Renaissance Seattle Hotel	Seattle	99	325	28	1983		hotel
1928	One Penn Square West	Philadelphia	99	325	25	1985		office
1929	Apparel Center	Chicago	99	325	24	1977		hotel / office
1929	Edison Building	Philadelphia	99	325	24	1927		education
1929	Old Republic Building	Chicago	99	325	24	1925	steel	office
1932	Union Bank Building	San Francisco	99	325	23	1977		office
1933	15 Metrotech Center	New York City	99	325	21	2003		office
1934	888 Boylston Street	Boston	99	325	18	2017	steel	office
1935	360 Market Square	Indianapolis	98.9	324	28	2017	concrete	residential
1936	The Lancaster	Chicago	98.8	324	30	2005	concrete	residential
1937	Vetro	Chicago	98.8	324	31	2008	concrete	residential
1938	235 Pine Street	San Francisco	98.8	324	26	1990		office
1938	American Towers Condominiums North Tower	Salt Lake City	98.8	324	26	1982	concrete	residential / retail
1938	American Towers Condominiums South Tower	Salt Lake City	98.8	324	26	1982	concrete	retail / residential
1938	Liberty Terrace	New York City	98.8	324	26	1986		residential
1942	Broward Financial Center	Fort Lauderdale	98.8	324	24	1985		office
1942	Hilton Americas Hotel	Houston	98.8	324	24	2003		hotel
1942	Occidental Tower	Dallas	98.8	324	24	1985		office
1945	90 West Street	New York City	98.8	324	23	1907	steel	residential
1946	T. Boone Pickens Academic Tower	Houston	98.8	324	21	2008		education / office
1947	Pier 1 Place	Fort Worth	98.8	324	20	2004		
1948	Multnomah County Central Courthouse	Portland	98.8	324	17	2019		government
1949	111 John Street	New York City	98.8	324	27	1929		office
1950	Williams Center Tower II	Tulsa	98.7	324	23	1983		office
1951	200 Spectrum Center Drive	Irvine	98.7	324	20	2016	steel	office
1952	Chrysler House	Detroit	98.6	323	23	1913	steel	office
1953	400 Spectrum Center Drive	Irvine	98.6	323	20	2017	steel	office

#	Building Name	City	Height (m)	Height (ft)	Floors	Completion	Material	Use
2954	Condominiums	Honolulu						residential
2955	600 Madison Avenue	New York City	98.5	323	25	1965	steel	office
2956	Kennedy House	New York City	98.5	323	33	1964		residential
2957	Carnegie Park	New York City	98.5	323	32	1987		residential
2958	The Lara	New York City	98.5	323	30	2014	concrete	residential
2959	The Monarch	Austin	98.5	323	29	2008		residential
2960	Westin Music City	Nashville	98.5	323	27	2016		hotel
2961	99 Park Avenue	New York City	98.5	323	26	1954		office
2961	Lefcourt State Building	New York City	98.5	323	26	1928	steel	office
2963	Davis Building	Dallas	98.5	323	20	1926		
2964	260 Franklin Street	Boston	98.4	323	23	1985		office
2965	Midtown21	Seattle	98.3	322	21	2016	concrete	office
2966	Hunter-Dulin Building	San Francisco	98.3	322	22	1926	steel	office
2967	Harris Bank Addition I	Chicago	98.2	322	23	1960	steel	office
2968	Tower at Two Midtown	Miami	98.2	322	30	2007	concrete	residential
2969	Lefcourt Normandie Building	New York City	98.2	322	23	1928		office
2969	State Capitol Tower	Tallahassee	98.2	322	23	1977	steel	government
2971	Macy's Addition	New York City	98.2	322	19	1924	steel	retail
2972	15 Washington Street	Newark	98.2	322	16	1930	steel	office
2973	Astoria	Houston	98.1	322	25	2016	concrete	residential
2974	New York Athletic Club	New York City	98.1	322	21	1930		other
2975	PPL Building	Allentown	98	322	24	1928	steel	office
2976	Americana Towers	Chicago	98	322	34	1970	concrete	residential
2977	1212 South Michigan	Chicago	98	322	30	1982	concrete	residential
2978	36 East Seventh Street	Cincinnati	98	322	26	1989	concrete	office
2978	St. Luke`s Episcopal Hospital	Houston	98	322	26	1970		hospital
2980	McCormack Building	Boston	98	322	22	1975	steel	office
2981	River View I	Chicago	98	321	27	2000	concrete	residential
2982	1133 North Dearborn	Chicago	97.9	321	33	1988	concrete	residential
2983	US Bank Plaza II	Minneapolis	97.9	321	23	1981	concrete	office
2984	Trump Plaza Hotel	Atlantic City	97.8	321	39	1984		hotel / casino
2985	Flagler on the River	Miami	97.8	321	32	2014	concrete	residential / retail
2985	The Avalon Riverview	New York City	97.8	321	32	2002	concrete	residential
2987	Gotham West	New York City	97.8	321	31	2013	concrete	residential
2988	370 Lexington Avenue	New York City	97.8	321	26	1929		office
2989	Courthouse Tower	Miami	97.8	321	25	1974		office
2989	Harcourt, Brace & World Building	New York City	97.8	321	25	1964		office
2991	Three Post Oak Central	Houston	97.8	321	24	1981		office
2991	Two Post Oak Central	Houston	97.8	321	24	1979		office
2993	Millinery Building	New York City	97.8	321	23	1927	steel	office
2994	AT&T Building	Indianapolis	97.8	321	22	1932	steel	office
2995	The Cooper	Chicago	97.8	321	29	2018	concrete	residential
2996	Knights of Columbus Tower	New Haven	97.7	321	23	1969	composite	office
2997	Waikiki Landmark	Honolulu	97.5	320	38	1993		residential
2998	Allure Waikiki	Honolulu	97.5	320	35	2009		residential
2999	Liberty Luxe	New York City	97.5	320	32	2011	concrete	residential
3000	Westin Michigan Avenue	Chicago	97.5	320	27	1972	concrete	hotel
3001	261 5th Avenue	New York City	97.5	320	26	1929		office
3002	Gateway Center IV	Chicago	97.5	320	25	1983	steel	office
3002	Kroger Building	Cincinnati	97.5	320	25	1954	concrete	office
3004	First Citizens Plaza	Charlotte	97.5	320	23	1987		office
3005	100 Clifton Place	Jersey City	97.5	320	22	1936		residential
3005	100 Congress Avenue	Austin	97.5	320	22	1987		office
3005	Epic Center	Wichita	97.5	320	22	1989		office
3005	World Trade Center at City Creek	Salt Lake City	97.5	320	22	1986	steel	office / retail
3009	Travis Tower	Houston	97.5	320	21	1955		
3009	Wells Fargo Tower	Roanoke	97.5	320	21	1991	concrete	office
3011	East Hampton	Jersey City	97.5	320	32	1999	concrete	residential
3012	Four Points by Sheraton New York Downtown	New York City	97.5	320	30	2015		hotel

#	Building Name	City	Height (m)	Height (ft)	Floors	Completion	Material	Use
3013		San Francisco	97.5	320	24	1927	steel	residential
3014	519 8th Avenue	New York City	97.5	320	24	1927	steel	office
3014	Great American Tower	Phoenix	97.5	320	24	1985		office
3016	Mickey Leland Federal Building	Houston	97.5	320	22	1983		office / government
3017	1 North Dearborn	Chicago	97.5	320	17	1905	steel	office / retail
3018	Sayan Condominium	Sunny Isles Beach	97.3	319	30	2006	concrete	residential
3019	Manor House	Dallas	97.2	319	26	1966		
3020	1845 Walnut Street	Philadelphia	97.2	319	25	1972		office
3020	Marriott Residence Inn Hotel Center City Phil...	Philadelphia	97.2	319	25	1930		hotel
3022	101 Avenue of the Americas	New York City	97.2	319	24	1992		office
3023	522 5th Avenue	New York City	97.2	319	23	1960		office
3024	71 Broadway	New York City	97.2	319	22	1898	steel	office
3025	Oakland City Hall	Oakland	97.2	319	18	1914	steel	government
3026	The Vermont West Tower	Los Angeles	97.1	319	29	2014	concrete	residential
3027	LondonHouse Chicago	Chicago	97	318	22	2016	steel	hotel
3028	McGladrey Plaza	Minneapolis	97	318	20	1969		office
3029	The Riverside	Jersey City	97	318	32	1998	concrete	residential
3030	W Hotel	Seattle	97	318	27	1999		hotel
3031	Leverett Saltonstall Building	Boston	97	318	26	1965		office / residential
3032	Tysons Tower	Tysons Corner	97	318	22	2014		office
3032	United States Realty Building	New York City	97	318	22	1907	steel	office
3034	555 West 57th Street	New York City	97	318	20	1973		office
3035	Amway Grand Plaza Hotel - Glass Tower	Grand Rapids	96.9	318	29	1983		hotel
3036	Turtle Bay Towers	New York City	96.9	318	26	1929		residential
3037	One Post Oak Central	Houston	96.9	318	25	1975		office
3038	Central Plaza	San Francisco	96.9	318	23	1987		office
3039	Equitable Building	Des Moines	96.9	318	19	1924		office
3040	Seattle Tower	Seattle	96.9	318	27	1929	steel	office
3041	Bryant Building	Kansas City	96.9	318	26	1931	steel	office
3042	Regions Plaza	Jackson	96.9	318	22	1975		office
3043	Macy's Building	Cincinnati	96.7	317	21	1978		office
3044	Courtyard Chicago Magnificent Mile	Chicago	96.6	317	23	2003	concrete	hotel
3045	Gold Strike Casino Hotel	Tunica	96.6	317	31	1998		hotel / casino
3046	309 Madison Avenue	New York City	96.6	317	26	1917	steel	office
3047	37 Wall Street	New York City	96.6	317	25	1907	steel	office
3047	570 Broome Street	New York City	96.6	317	25	2019	concrete	residential
3049	160 Water Street	New York City	96.6	317	24	1970		office
3050	The Strand	Jacksonville	96.6	317	28	2006	concrete	residential
3051	Gramercy Place	New York City	96.6	317	27	1988	concrete	residential
3052	PNC Bank Building	Columbus	96.6	317	24	1977		office
3053	Coleman A. Young Municipal Center	Detroit	96.6	317	19	1955		office
3054	100 Bellevue Place	Chicago	96.3	316	31	1971	concrete	residential
3055	4705 Center Boulevard	New York City	96.3	316	30	2008	concrete	residential
3056	Preston Tower	Dallas	96.3	316	29	1966		
3057	Radisson Lexington Hotel	New York City	96.3	316	28	1928		hotel
3058	Anatole Hotel	Dallas	96.3	316	27	1983		hotel
3059	2 North LaSalle Street	Chicago	96.3	316	26	1979		office
3060	130 John Street	New York City	96.3	316	24	1970		office
3061	City West Place 2	Houston	96.3	316	23	2001		office
3061	School of Law and McKeon Residence Hall, Ford...	New York City	96.3	316	23	2014	steel	residential / education
3063	500 Jefferson Building	Houston	96.3	316	21	1963		
3064	Prentice Women's Hospital	Chicago	96.3	316	18	2007	composite	hospital
3065	Kimberly Apartments	New York City	96.3	316	29	1990		hotel
3066	525 7th Avenue	New York City	96.3	316	22	1925	steel	office
3067	2101 North Pearl Tower II	Dallas	96.3	316	19	2018		office
3068	PNC Center	Akron	96.3	316	23	1969	steel	office
3069	The Churchill	Minneapolis	96.2	315	33	1981		residential

#	Building Name	City	Height (m)	Height (ft)	Floors	Completion	Material	Use
3070	The Parker	Chicago	96	315	29	2018	concrete	residential
3071	80 Maiden Lane	New York City	96	315	26	1912		office
3072	Cosmopolitan	Houston	96	315	24	2008		residential
3073	222 South Main	Salt Lake City	96	315	22	2009		office
3073	Cambria Downtown Dallas	Dallas	96	315	22	1931	steel	office
3073	M & T Bank Building	Baltimore	96	315	22	1972		office
3076	520 Newport Center Drive	Newport Beach	96	315	20	2015	steel	office
3076	Feigin Center	Houston	96	315	20	2008		hospital / office
3078	Feigin Center West Tower	Houston	96	315	19	2001		hospital
3079	444 2nd Avenue	New York City	96	315	35	1970		residential
3080	Co-Op City Building 12	New York City	96	315	33	1970		residential
3080	Co-Op City Building 14	New York City	96	315	33	1970		residential
3080	Co-Op City Building 17	New York City	96	315	33	1970		residential
3080	Co-Op City Building 18	New York City	96	315	33	1970		residential
3080	Co-Op City Building 23	New York City	96	315	33	1970		residential
3080	Co-Op City Building 24	New York City	96	315	33	1970		residential
3080	Co-Op City Building 33	New York City	96	315	33	1970		residential
3080	Co-Op City Building 35	New York City	96	315	33	1970		residential
3080	Co-Op City Building 6	New York City	96	315	33	1970		residential
3080	Co-Op City Building 8	New York City	96	315	33	1970		residential
3080	W San Francisco	San Francisco	96	315	33	1999		hotel
3091	The Summit	San Francisco	96	315	32	1965	concrete	residential
3092	254 East 68th Street	New York City	96	315	31	1975		residential
3092	Maison East	New York City	96	315	31	1985		residential
3092	Park Towers Apartments	New York City	96	315	31	1973		residential
3092	Sterling Plaza	New York City	96	315	31	1984		residential
3092	Trafalgar House	New York City	96	315	31	1986		residential
3097	100 West Chestnut	Chicago	96	315	30	1983	concrete	residential
3097	One Lincoln Square	New York City	96	315	30	1995		residential / retail
3097	One Tequesta Point	Miami	96	315	30	1995	concrete	residential
3097	St. George Hotel	New York City	96	315	30	1930		hotel
3101	1776 Curtis	Denver	96	315	28	2018	concrete	residential
3102	250 West 57th Street	New York City	96	315	26	1921	steel	office
3103	Colony Square 100	Atlanta	96	315	24	1969		office
3104	40 East 52nd Street	New York City	96	315	23	1986		office
3105	Second & Seneca Building	Seattle	96	315	22	1991	composite	office
3105	Sir Francis Drake Hotel	San Francisco	96	315	22	1928		hotel
3105	The Union Dallas	Dallas	96	315	22	2018	concrete	office
3108	1455 Market Street	San Francisco	96	315	21	1977		office
3108	One M&T Plaza	Buffalo	96	315	21	1966	steel	office
3110	1525 Locust Street	Philadelphia	96	315	19	1991		office
3111	8th and Main Tower	Boise	96	315	18	2014	concrete/steel	office
3112	Bowling Green Offices	New York City	96	315	-	1898		office
3113	The NOMA	New York City	96	315	25	2018	concrete	residential
3114	717 South Clark Street	Chicago	95.9	315	29	2020	concrete	residential
3115	1000 South Clark	Chicago	95.9	315	29	2016	concrete	residential
3116	Michigan Avenue Tower I	Chicago	95.8	314	29	2005	concrete	residential
3117	Reynolds Building	Winston-Salem	95.7	314	21	1929	steel	residential / hotel
3118	Heron Tower	New York City	95.7	314	26	1987		office
3118	Miranova Condominiums	Columbus	95.7	314	26	2000		residential
3120	505 LaGuardia Place	New York City	95.7	314	31	1966	concrete	residential
3121	Camargue Apartments	New York City	95.7	314	30	1977		residential
3122	215 Chrystie Street	New York City	95.7	314	28	2017	concrete	residential / hotel
3123	Bank of California Building	San Francisco	95.7	314	21	1967	steel	office
3124	McCormick Building	Chicago	95.7	314	20	1912	steel	residential / office
3125	Richmond City Hall	Richmond	95.7	314	19	1971		government
3126	Burnham Pointe	Chicago	95.7	314	28	2008	concrete	residential
3127	Sibley Tower	St. Paul	95.6	314	33	1986		residential / office
3128	Libya House	New York City	95.6	314	24	1982		office
3129	Park Plaza Apartments	St. Louis	95.5	313	27	1931	steel	residential / hotel

#	Building Name	City	Height (m)	Height (ft)	Floors	Completion	Material	Use
3129	W Hoboken Hotel and Residential Condominiums	Hoboken	95.3	313	27	2009	concrete	residential / hotel
3131	The Miles at Lexington Heights	New York City	95.4	313	32	1974	concrete	residential
3132	The Revere	New York City	95.4	313	31	1972		residential
3133	The Chesapeake	New York City	95.4	313	29	2000	concrete	residential
3134	Hotel Palomar Philadelphia	Philadelphia	95.4	313	24	1930		hotel
3135	1500 Walnut Street	Philadelphia	95.4	313	23	1927		office
3135	353 Sacramento Street	San Francisco	95.4	313	23	1983		office
3135	State Tower Building	Syracuse	95.4	313	23	1928	steel	office
3138	AT&T Center	Milwaukee	95.4	313	19	1924	steel	office
3139	Turnberry Tower	Arlington	95.3	313	27	2009	concrete	residential
3140	The James Monroe	Jersey City	95.1	312	34	1988		residential
3141	Marriott Courtyard Hotel	New York City	95.1	312	29	2018	concrete	hotel
3142	1 East 35th Street	New York City	95.1	312	28	2007	concrete	residential
3143	777 South State	Chicago	95.1	312	27	1984	concrete	residential
3144	550 St. Clair	Chicago	95.1	312	26	2008	concrete	residential
3144	The Gotham	New York City	95.1	312	26	1991		residential
3146	Adolphus Hotel	Dallas	95.1	312	25	1912		
3146	Roberts Tower at Mayfair Plaza	St. Louis	95.1	312	25	2010	concrete	residential
3146	The Benjamin	New York City	95.1	312	25	1927		hotel
3149	95 Wall Street	New York City	95.1	312	24	1970		residential
3149	Garment Center South Building	New York City	95.1	312	24	1921	steel	office
3149	Landmark Square	Long Beach	95.1	312	24	1991		office
3149	Ritz Carlton Residence Club	San Francisco	95.1	312	24	2006	steel	residential / hotel
3153	6500 Wilshire Boulevard	Los Angeles	95.1	312	23	1987		office
3153	Lincoln National Bank Building	Fort Wayne	95.1	312	23	1930		office
3155	111 Livingston Street	New York City	95.1	312	22	1969		residential / office
3155	Riverfront Plaza East Tower	Richmond	95.1	312	22	1990		office
3155	Riverfront Plaza West Tower	Richmond	95.1	312	22	1990		office
3158	Philip Burton Federal Building	San Francisco	95.1	312	21	1959		office / government
3159	600 Jefferson Street	Houston	95.1	312	20	1971		office
3160	Hilton Suites Chicago	Chicago	95	312	29	1990	concrete	hotel
3161	Alina II	Los Angeles	95	312	28	2018	concrete	residential
3162	Windsor Tower	New York City	95	312	26	1928		residential
3163	455 Central Park West	New York City	95	312	25	2004	concrete	residential
3164	BB&T Building	Louisville	95	312	24	1972		office
3164	Sheraton Los Angeles Downtown Hotel	Los Angeles	95	312	24	1973		hotel
3164	The Sevens Building	Clayton	95	312	24	1969		office
3167	4Marq	Minneapolis	95	312	30	2015	concrete	residential
3168	La Rive Condominiums	Minneapolis	95	312	29	1987		residential
3169	The Vanguard Chelsea	New York City	94.8	311	30	2000	concrete	residential
3170	Cirque	Dallas	94.8	311	28	2007	concrete	
3171	555 Market Street	San Francisco	94.8	311	22	1964		office
3171	Wells Fargo Center	Tampa	94.8	311	22	1985		office
3173	Scurlock Tower	Houston	94.8	311	20	1981		office
3174	theWit Hotel	Chicago	94.8	311	26	2009	concrete	hotel
3175	380 Madison Avenue	New York City	94.8	311	25	1953		office
3176	Capital Center South Tower	Indianapolis	94.8	311	22	1987	precast	office
3177	Briar Lake Plaza	Houston	94.8	311	20	2000		
3178	Rand Tower	Minneapolis	94.7	311	27	1929	steel	office
3179	Michigan Avenue Tower II	Chicago	94.7	311	28	2009	concrete	residential
3180	Hilton Homewood Suites and Wabash Suites Hote...	Chicago	94.6	310	29	2019	concrete	residential / hotel
3181	1300 Lafayette East Coop	Detroit	94.5	310	30	1964		residential
3181	5th On The Park	New York City	94.5	310	30	2009	concrete	residential / religious
3183	McAllister Tower Apartments	San Francisco	94.5	310	28	1930	steel	residential
3183	The Azure	New York City	94.5	310	28	2017	concrete	residential
3183	W Atlanta-Midtown	Atlanta	94.5	310	28	1974		hotel
3183	West 57th Street by Hilton Club	New York City	94.5	310	28	2009	concrete	hotel














































#	Building Name	City	Height (m)	Height (ft)	Floors	Completion	Material	Use
3187	Renaissance New York Times Square Hotel	New York City	94.5	310	25	1991	concrete	hotel
3188	Kalia Tower	Honolulu	94.5	310	24	2001	steel	residential
3188	The Arlington	Charlotte	94.5	310	24	2002		residential
3190	125 Summer Street	Boston	94.5	310	23	1990		office
3191	Skye Building	Charlotte	94.5	310	22	2013	steel	residential / hotel
3191	Yale Club	New York City	94.5	310	22	1915	steel	other
3193	Prudential Headquarters Tower A	Newark	94.5	310	20	2015		office
3194	33 Washington Street	Newark	94.5	310	18	1970		office
3195	Milford Plaza Hotel	New York City	94.5	310	29	1927		hotel
3196	Houstonian Condominiums	Houston	94.5	310	28	1982		residential
3197	1900 McKinney	Dallas	94.5	310	26	2008		
3198	One American Place	Baton Rouge	94.5	310	24	1974		office
3199	1 Empire State Plaza	Albany	94.5	310	23	1973	steel	government
3199	2 Empire State Plaza	Albany	94.5	310	23	1973	steel	government
3199	3 Empire State Plaza	Albany	94.5	310	23	1973	steel	government
3199	4 Empire State Plaza	Albany	94.5	310	23	1974	steel	government
3199	Penobscot Building Addition	Detroit	94.5	310	23	1916	steel	office
3199	Tower Residences at the Ritz-Carlton	Dallas	94.5	310	23	2009		residential
3205	3D International Tower	Houston	94.5	310	22	1980		office
3205	One James River Plaza	Richmond	94.5	310	22	1978		office
3207	San Jacinto Center	Austin	94.5	310	21	1987		office
3208	Tribune Tower	Oakland	94.5	310	20	1923	steel	office
3209	3601 Market Street	Philadelphia	94.3	309	28	2015	concrete	residential
3210	Omni Hotel CNN Center Expansion	Atlanta	94.3	309	28	2003	concrete	hotel
3211	Midtown Five	Miami	94.2	309	24	2016	concrete	residential
3212	200 Gateway Plaza	New York City	94.2	309	34	1983		residential
3212	400 Gateway Plaza	New York City	94.2	309	34	1983		residential
3214	Society Hill Towers I	Philadelphia	94.2	309	31	1964	concrete	residential
3214	Society Hill Towers II	Philadelphia	94.2	309	31	1964	concrete	residential
3214	Society Hill Towers III	Philadelphia	94.2	309	31	1964	concrete	residential
3217	The Bristol	Houston	94.2	309	27	1983		residential
3218	1440 Broadway	New York City	94.2	309	25	1925	steel	office
3219	ICON	Philadelphia	94.2	309	24	1929	steel	office
3220	525 Vine Center	Cincinnati	94.2	309	23	1985		office
3221	222 Berkeley Street	Boston	94.2	309	22	1991		office
3221	4 New York Plaza	New York City	94.2	309	22	1969		office
3223	First Federal Plaza	Rochester	94.2	309	21	1976	steel	office
3224	Bank of America Center - Annex Building	San Francisco	94.2	309	16	1923	steel	office
3225	One Ten Grant	Minneapolis	94.2	309	32	1985		residential
3226	Wyndham Atlantic City at Skyline Tower	Atlantic City	94	308	32	1983		residential
3227	Plymouth Towers Apartments	New York City	94	308	30	1977	concrete	residential
3228	201 Pearl Street	New York City	94	308	28	2009	concrete	residential
3228	EnV	Chicago	94	308	28	2010	concrete	residential
3230	Halo LIC	New York City	94	308	25	2015	concrete	residential
3231	Museum Tower at Centennial Hill	Atlanta	94	308	24	2002	concrete	residential
3231	Pierre LaCade Center 2	Clayton	94	308	24	1970		office
3233	RiverCenter I	Covington	94	308	19	1990	steel	office
3234	Colony Square 400	Atlanta	93.9	308	22	1973		office
3235	James R. Thompson Center	Chicago	93.9	308	17	1985	steel	office
3236	Landmark West Loop	Chicago	93.9	308	30	2017	concrete	residential
3237	90 Washington Street	New York City	93.9	308	26	1970		office
3238	245 5th Avenue	New York City	93.9	308	25	1926		office
3238	76 Beaver Street	New York City	93.9	308	25	1930		office
3240	65 East Wacker Place	Chicago	93.9	308	24	1928	steel	office / retail
3240	Fairmont Hotel	Dallas	93.9	308	24	1968		hotel
3242	McDonald Investment Center	Cleveland	93.9	308	23	1968	steel	office

#242	Building Name	Exchange Building	City	York City	Height (m)	Height (ft)	Floors	Completion	Material	Use
3244	Berks County Courthouse		Reading		93.9	308	21	1932		office / government
3245	One Bush Street		San Francisco		93.9	308	20	1959	steel	office
3246	L' Auberge Du Lac Hotel & Casino		Lake Charles		93.9	308	26	2005		hotel / casino
3247	Grove at Grand Bay North Tower		Miami		93.8	308	21	2016	concrete	residential
3247	Grove at Grand Bay South Tower		Miami		93.8	308	21	2016	concrete	residential
3249	The Harrison		New York City		93.8	308	28	2017	concrete	residential
3250	University of Texas Tower		Austin		93.6	307	29	1937	steel	office
3251	27 on 27th		New York City		93.6	307	27	2011	concrete	residential
3252	Blue Cross Blue Shield of Michigan Building		Detroit		93.6	307	22	1971		office
3253	Dobie Center		Austin		93.6	307	29	1971		residential
3253	Trinity House Apartments		New York City		93.6	307	29	1969		residential
3255	Allegro Condominiums & Office Building		New York City		93.6	307	26	1989		residential / office
3256	345 7th Avenue		New York City		93.6	307	24	1929		office
3256	714 Main		Fort Worth		93.6	307	24	1921		
3258	Wilco Building		Midland		93.6	307	22	1958	steel	office
3259	Lever House		New York City		93.6	307	21	1952	steel	office
3260	Tropicana Casino & Resort Atlantic City - Wes...		Atlantic City		93.5	307	32	1996		hotel
3261	301 Howard Street		San Francisco		93.5	307	23	1988	steel	office
3262	PG&E Headquarters		San Francisco		93.5	307	18	1925	steel	office
3263	Ellison Building		Boston		93.4	306	24	1992	composite	hospital
3264	The Imperial		Miami		93.3	306	31	1983		residential
3265	Socony-Vacuum Building		Chicago		93.3	306	27	1930	steel	residential / office
3266	Atlantic Terminal Houses 1		New York City		93.3	306	31	1976	concrete	residential
3267	The Vue Harbor East		Baltimore		93.3	306	30	2007	concrete	residential / hotel
3268	Ten Penn Center		Philadelphia		93.3	306	27	1981		office
3269	Commerce Towers		Houston		93.3	306	24	1929		office
3270	Bricklen Broadway Building		New York City		93.3	306	23	1927	steel	office
3270	Hyatt Centric The Loop Chicago		Chicago		93.3	306	23	1927	steel	office
3272	301 Congress Avenue		Austin		93.3	306	22	1986		office
3272	City West Place 1		Houston		93.3	306	22	2001		office
3274	640 5th Avenue		New York City		93.3	306	21	2004		office
3275	The St. Regis		New York City		93.3	306	18	1904		hotel
3276	San Francisco Tower		Kansas City		93.3	306	32	1976		residential
3277	Bayard House Apartments		New York City		93.3	306	27	1965		residential
3278	Skirball Institute of Biomolecular Medicine		New York City		93.3	306	25	1993		education / hospital
3279	Mark Hopkins Hotel		San Francisco		93.3	306	19	1926	steel	hotel
3280	SoNo West Tower		Chicago		93.2	306	27	2009	concrete	residential
3281	Dunhill Condominiums		New York City		93.2	306	28	1985		residential
3282	W Boston Hotel and Residences		Boston		93.2	306	27	2009	steel	residential / hotel
3283	Metropolitan Tower		Seattle		93	305	31	2001	steel	residential
3283	Towers of Bay Ridge West		New York City		93	305	31	1972	concrete	residential
3285	Jeffersonian Apartments		Detroit		93	305	30	1965		residential
3286	Circus Circus Skyrise Tower		Las Vegas		93	305	29	1986	concrete	hotel
3287	Harrah's Bayview Tower		Atlantic City		93	305	25	2002		hotel / casino
3287	Trinity Place Building A		San Francisco		93	305	25	2009		residential
3289	Four Gateway Center		Pittsburgh		93	305	22	1960	steel	office
3290	Gonda Building		Rochester, MN		93	305	21	2001	steel	hotel / hospital
3290	Metro Center Tower		Foster City		93	305	21	1986		
3292	625 West Adams		Chicago		93	305	20	2018	steel/concrete	office
3292	Ecolab Corporate Center		St. Paul		93	305	20	1968		office
3294	Midtown Towers		Pittsburgh		93	305	18	1907	steel	residential
3295	UBS Plaza		St. Paul		93	305	25	1980	concrete	office
3296	The Churchill		New York City		93	305	33	1967		residential
3297	Lincoln Plaza Towers		New York City		93	305	30	1973		residential
3298	Hotel ZaZa & Apartments		Austin		93	305	24	2019	concrete	residential / hotel

#	Building Name	City	Height (m)	Height (ft)	Floors	Completed	Material	Use
299	Bank of America Tower	Richmond	93	305	23	1986		office
3299	Main Street Centre	Richmond	93	305	23	1986		office
3301	Omni William Penn Hotel	Pittsburgh	93	305	26	1916	steel	hotel
3302	Riverfront Towers - Tower 200	Detroit	92.9	305	29	1983	concrete	residential
3302	Riverfront Towers - Tower 300	Detroit	92.9	305	29	1983	concrete	residential
3304	Tilden Towers II	New York City	92.7	304	30	1971		residential
3305	360 Lexington Avenue	New York City	92.7	304	26	1958		office
3305	Fashion Tower	New York City	92.7	304	26	1925		office
3305	Turquoise Place	Orange Beach	92.7	304	26	2008	concrete	residential
3308	Look Building	New York City	92.7	304	25	1950		office
3309	350 Madison Avenue	New York City	92.7	304	24	1922	steel	office
3310	32 Court Street	New York City	92.7	304	23	1917		office
3310	Bank of America Center	Norfolk	92.7	304	23	1967	concrete	office
3312	Hotel Pennsylvania	New York City	92.7	304	20	1919		hotel
3313	Verizon Broad Street Building	New York City	92.7	304	17	1920		office
3314	International Financial Tower	Jersey City	92.4	303	19	1989		office
3315	Waterside Apartments IV	New York City	92.4	303	31	1974		residential
3316	The Monterey	New York City	92.4	303	30	1992	concrete	residential
3317	1136-1140 South Wabash Avenue	Chicago	92.4	303	26	2018	concrete	residential
3317	James A. Byrne - U.S. Federal Courthouse	Philadelphia	92.4	303	26	1970		government
3319	Control Data Center	Houston	92.4	303	22	1971		office
3319	Overtown Transit Village South Tower	Miami	92.4	303	22	2009		office
3321	The National	Chicago	92.4	303	20	1907	steel	office
3322	City Walk	Dallas	92.4	303	17	1957		
3323	Watermark LIC	New York City	92.1	302	27	2017	concrete	residential
3324	The Riverhouse	New York City	92.1	302	31	2008	concrete	residential
3325	Boca Raton Club Tower	Boca Raton	92.1	302	27	1969	concrete	hotel
3326	Riverside Plaza	Chicago	92.1	302	26	1929	steel	office
3327	Mayfair @ Turtle Creek	Dallas	92.1	302	24	2000		
3328	120 South LaSalle	Chicago	92.1	302	22	1928		office
3328	JW Marriott Houston Downtown	Houston	92.1	302	22	1925	steel	office
3328	M & W Tower	Dallas	92.1	302	22	1951		
3328	Mills Tower	San Francisco	92.1	302	22	1931	steel	office
3332	City Tower	Orange	92.1	302	21	1988		office
3332	Fifth Third Center	Columbus	92.1	302	21	1998		office
3334	231 South LaSalle	Chicago	92.1	302	20	1924	steel	office
3334	30 South 17th Street	Philadelphia	92.1	302	20	1975		office
3336	Hilton Indianapolis	Indianapolis	92.1	302	18	1971	concrete	hotel
3336	Mary Catherine Bunting Building at Mercy Medi...	Baltimore	92.1	302	18	2010		hospital
3338	Laurence Tower Apartments	New York City	92	302	31	1972		residential
3339	Temple University - Morgan Hall North	Philadelphia	92	302	27	2013	concrete	residential
3340	Radian Apartments	Boston	92	302	26	2014		residential
3340	The XI East Tower	New York City	92	302	26	2019		residential / hotel
3342	66 Beaver Street	New York City	92	302	24	1961		office
3343	International Tower	Los Angeles	92	302	23	1985	steel	office
3344	Michigan Avenue Lofts	Chicago	92	302	20	1911	steel	residential
3344	People's Gas Building	Chicago	92	302	20	1911	steel	office
3346	Hotel Ivy + Residences	Minneapolis	91.9	302	25	2008	concrete	residential / hotel
3347	Hopkinson House	Philadelphia	91.8	301	35	1962		residential
3348	1111 North Dearborn	Chicago	91.8	301	32	1981	concrete	residential
3349	Clark Building	Pittsburgh	91.8	301	26	1928	steel	residential
3350	Kingsbury on the Park	Chicago	91.8	301	25	2004	concrete	residential / residential
3351	Delmonico Plaza	New York City	91.8	301	24	1986		office
3351	The Carlyle on Wilshire	Los Angeles	91.8	301	24	2009		residential
3353	Atlanta Center Building	Atlanta	91.8	301	23	1974		office
3353	Lake-Michigan Building	Chicago	91.8	301	23	1927	steel	office

#	Building Name	City	Height (m)	Height (ft)	Floors	Completion	Material	Use
3355	Loop Center Office Center	Charlotte	91.8	301	22	1929	steel	office
3355	Loop Center Building	Chicago	91.8	301	22	1929	steel	office
3357	Oliver Street Tower	Boston	91.8	301	21	1991	steel	office
3358	Omni Mandalay Hotel	Irving	91.7	301	27	1982		hotel
3359	Textron Tower	Providence	91.7	301	23	1972		office
3360	4 East Elm Street	Chicago	91.6	300	24	2016	concrete	residential
3361	Aqua Pacific Monarch Hotel	Honolulu	91.5	300	34	1979		hotel
3362	Ramada Renaissance	Atlantic City	91.5	300	30	1986		residential / hotel
3363	Montgomery - Washington Tower	San Francisco	91.5	300	26	1984		residential / office
3364	Barrington Plaza A	Los Angeles	91.5	300	25	1961		residential
3365	One State Street	Hartford	91.5	300	24	1983		office
3366	360 State Street	New Haven	91.4	300	31	2010	composite	residential
3366	Wyndham Midtown 45	New York City	91.4	300	31	2003		hotel
3368	Columbus Manor	New York City	91.4	300	30	1970		residential
3368	Greenway Condominiums Tower 1	Houston	91.4	300	30	1980		residential
3368	Greenway Condominiums Tower 2	Houston	91.4	300	30	1981		residential
3371	Virgin Hotels Chicago	Chicago	91.4	300	26	1928	steel	hotel
3372	299 Fremont	San Francisco	91.4	300	25	2016	concrete	residential
3373	180 Madison Avenue	New York City	91.4	300	24	1927		office
3373	Wells Fargo Plaza	Bloomington	91.4	300	24	1974		office
3375	Cambria Hotel Chicago Loop Theatre District	Chicago	91.4	300	23	1926	steel	office
3376	3 Greenway Plaza	Houston	91.4	300	22	1971		office
3376	55 Public Square	Cleveland	91.4	300	22	1958	concrete/steel	office
3376	BB&T Center	Charlotte	91.4	300	22	1974		office
3376	Merchandise Mart	Atlanta	91.4	300	22	1961		office / retail
3380	1528 Walnut Street	Philadelphia	91.4	300	21	1929		office
3380	260 Madison Avenue	New York City	91.4	300	21	1953		office
3380	Bank of America	Fort Worth	91.4	300	21	1962		
3380	Frost Bank Tower	San Antonio	91.4	300	21	1973		office
3380	Two James Center	Richmond	91.4	300	21	1987		office
3380	Wells Fargo Center	Houston	91.4	300	21	1981		office
3386	Prudential Building	Newark	91.4	300	20	1942		office
3386	Sante Fe Building	Dallas	91.4	300	20	1926		
3388	American Woolen Building	New York City	91.4	300	19	1909		office
3389	Two Turtle Creek Village	Dallas	91.4	300	18	1972		
3390	Two Waterview Place	Arlington	91.4	300	30	2007	concrete	residential / hotel
3391	Lanikea at Waikiki	Honolulu	91.4	300	29	2005		residential
3392	Sheraton Nashville Downtown	Nashville	91.4	300	27	1975		hotel
3393	One Light	Kansas City	91.4	300	25	2015	concrete	residential
3394	One Waterview Place	Arlington	91.4	300	24	2008	concrete	office / retail
3395	Ala Moana Building	Honolulu	91.4	300	23	1959		office / retail
3396	Burnham Center	Chicago	91.4	300	22	1915	steel	office
3396	Capital One Bank Tower	Lake Charles	91.4	300	22	1984		office
3396	The Carlyle	Pittsburgh	91.4	300	22	1906	steel	residential
3399	Commonwealth Building	Pittsburgh	91.4	300	21	1906	steel	office
3399	Michigan Boulevard Building	Chicago	91.4	300	21	1914	steel	office
3401	Pacific Corporate Towers I	El Segundo	91.4	300	20	1982		office
3402	Belfer Research Building	New York City	91.4	300	18	2014	concrete	hospital
3403	The Expo	Minneapolis	91.3	300	25	2021	concrete	residential
3404	Pacific Corporate Towers II	El Segundo	91.3	300	20	1982		office
3405	Pacific Building	Seattle	91.2	299	23	1971	steel	office
3406	Tribeca Park	New York City	91.2	299	27	1999		residential
3407	4720 Center Boulevard	New York City	91.1	299	31	2006	concrete	residential
3407	Windsor Court Aparments I	New York City	91.1	299	31	1988		residential
3407	Windsor Court Apartments II	New York City	91.1	299	31	1988		residential
3410	1800 JFK Boulevard	Philadelphia	91.1	299	20	1984		office
3410	1880 JFK Boulevard	Philadelphia	91.1	299	20	1984		office
3410	Gramercy Park Building	New York City	91.1	299	20	1912		office
3413	200 South Tryon Street	Charlotte	91.1	299	18	1961		office

#	Building Name	City	Height (m)	Height (ft)	Floors	Completion	Material	Use
3414	Next Downtown	Chicago	91.1	299	29	2016	concrete	residential
3415	NEXT	Chicago	91.1	299	29	2016	concrete	residential
3416	Hawthorne Plaza	San Francisco	91.1	299	20	1987		office
3417	Silver Tower I	New York City	91.1	299	31	1966	concrete	residential
3417	Silver Tower II	New York City	91.1	299	31	1966	concrete	residential
3419	200 Chambers Street	New York City	91.1	299	29	2007	concrete	residential
3419	Viceroy New York	New York City	91.1	299	29	2013	concrete	hotel
3421	Astor Tower	Chicago	91.1	299	25	1962	concrete	residential
3422	Nassau University Medical Center	Hempstead	91.1	299	19	1974		hospital
3423	Caesars Atlantic City Centurion Tower	Atlantic City	91	299	26	1997		hotel
3424	211 East 43rd Street	New York City	91	299	24	1928		office
3424	Georgia Power Company Headquarters	Atlanta	91	299	24	1981	steel	office
3426	W Hotel Chicago Lakeshore	Chicago	90.8	298	33	1964	concrete	hotel
3427	Woodstock Tower	New York City	90.8	298	32	1928		residential / hotel
3428	The Edge South Tower	New York City	90.8	298	30	2009	concrete	residential
3429	The Gateway	New Brunswick	90.8	298	22	2012	concrete	commercial / office / residential
3430	Central Tower	San Francisco	90.8	298	21	1938	steel	office
3430	Kaye Building	New York City	90.8	298	21	1915		office
3430	One Progress Plaza	Raleigh	90.8	298	21	1977		office
3433	5444 Westheimer Road	Houston	90.8	298	20	1979	steel	office
3434	363 North Belt Building	Houston	90.8	298	19	1982		office
3435	The Alexander at Rego Center	New York City	90.8	298	26	2015	concrete	residential / retail
3436	220 East 72nd Street Apartments	New York City	90.8	298	27	1972	concrete	residential
3437	The Landmark	Boston	90.8	298	24	1930		office
3438	Rosslyn Metro Center	Arlington	90.8	298	22	2002		office / retail
3439	Plummer Building	Rochester, MN	90.7	298	19	1928	steel	library / hospital
3440	River North Marriott Suites	Chicago	90.7	298	27	2008	concrete	hotel
3441	One Northside Piers	New York City	90.5	297	29	2008	concrete	residential
3442	475 5th Avenue	New York City	90.5	297	23	1925		office
3443	Feinberg Pavillion	Chicago	90.5	297	17	1999	composite	hospital / retail
3444	Bel Harbour	Chicago	90.5	297	30	1967	concrete	residential
3445	Beacon Tower	New York City	90.5	297	23	2007	steel/concrete	residential
3446	Lincoln Towers Apartments II	New York City	90.5	297	29	1964		residential
3446	Lincoln Towers Apartments III & VIII	New York City	90.5	297	29	1965		residential
3446	Lincoln Towers Apartments IV	New York City	90.5	297	29	1964		residential
3446	Lincoln Towers Apartments VII	New York City	90.5	297	29	1965		residential
3450	Liberty View	New York City	90.5	297	28	1991		residential
3451	The Olivian	Seattle	90.5	297	27	2009	concrete	residential
3452	575 8th Avenue	New York City	90.5	297	24	1926	steel	office
3452	Illili Midtown	Atlanta	90.5	297	24	2018	concrete	residential
3454	Boji Tower	Lansing	90.5	297	23	1931	steel	office
3455	Sunset Vine Tower	Los Angeles	90.5	297	20	2007	composite	residential
3456	1600 East 53rd Street	Chicago	90.5	297	27	2019	concrete	residential
3457	W. E. B. Du Bois Library	Amherst	90.3	296	26	1974		library
3458	1010 Market Street	St. Louis	90.3	296	20	1982		office
3459	717 Olympic	Los Angeles	90.3	296	26	2008	concrete	residential / retail
3460	City Center	Durham	90.2	296	27	2018	concrete	residential / office
3461	2016 Main	Houston	90.2	296	26	1965		
3461	The Harmony	New York City	90.2	296	26	1978		residential
3463	The Alexander	New York City	90.2	296	24	2010		residential
3464	Conoco-Phillips Building	Anchorage	90.2	296	22	1983	steel	office
3464	Nippon Club Tower	New York City	90.2	296	22	1987		residential
3464	Wells Fargo Plaza	El Paso	90.2	296	22	1971		office
3467	Takashimaya Building	New York City	90.2	296	20	1992		office
3468	Starrett-Lehigh Building	New York City	90.2	296	19	1931	steel	office
3469	Hyatt House New York/Chelsea	New York City	90.2	296	28	2016	concrete	residential / hotel

3470	 600 Gateway Plaza	New York City	90.3	296	24	1983		residential
3471	 Broadway at Center	Rochester, MN	90.1	296	23	2019	concrete	residential / retail / hotel
3472	 River Tower at Christina Landing	Wilmington	90	295	27	2007		residential
3473	 Lawyers Building	Chicago	90	295	25	1929	steel	office
3474	 Banco Santander Building	New York City	90	295	20	1991		office
3474	 Mayo Building	Rochester, MN	90	295	20	1955	composite	hospital
3476	 Cadman Towers	New York City	89.9	295	30	1973		residential
3476	 Riley Towers I	Indianapolis	89.9	295	30	1963	concrete	residential
3476	 Riley Towers II	Indianapolis	89.9	295	30	1963	concrete	residential
3479	 Noble Square Co-op	Chicago	89.9	295	28	1969	concrete	residential
3480	 11 Stone Street	New York City	89.9	295	27	2018	concrete	hotel
3481	 Hilton Grand Vacations Club I	Las Vegas	89.9	295	26	2003		serviced apartments
3482	 520 8th Avenue	New York City	89.9	295	24	1926		office
3483	 1001 Avenue of the Americas	New York City	89.9	295	23	1926		office
3483	 Mile High Tower	Denver	89.9	295	23	1984		office
3485	 Hess Building	New York City	89.9	295	21	1913	steel	office
3485	 One Landmark Square	Stamford	89.9	295	21	1973		office
3485	 The Rialto	Jersey City	89.9	295	21	1938		residential
3488	 650 Newport Center Drive PIMCO Headquarters	Newport Beach	89.9	295	20	2013		office
3488	 Texas Capital Bank Building	Dallas	89.9	295	20	2008		office
3490	 AT&T Building	Fort Worth	89.9	295	17	1958		office
3491	 455 West 37th Street	New York City	89.9	295	23	2009		residential
3492	 The Boulevard	New York City	89.9	295	23	1988		residential
3493	 North American Building	Chicago	89.9	295	19	1912	steel	residential
3494	 15 Cliff Street	New York City	89.8	295	30	2001	concrete	residential
3495	 Harris Bank Building	Chicago	89.7	294	20	1911		office
3496	 Grant Park Tower	Minneapolis	89.6	294	27	2004	concrete	residential
3496	 Hotel Riu Plaza New York Times Square	New York City	89.6	294	27	2016	concrete	hotel
3498	 Grand Hyatt New York	New York City	89.6	294	26	1980		hotel
3499	 Lazarus Building	New York City	89.6	294	24	1928	steel	office
3500	 145 Broadway	Cambridge	89.6	294	19	-		office
3501	 Key Center - North Tower	Buffalo	89.6	294	17	1990		office
3502	 US Federal Courthouse	Minneapolis	89.6	294	15	1997		government
3503	 Electric Tower	Buffalo	89.6	294	14	1912		office
3504	 Fantasea Resort Flagship	Atlantic City	89.6	294	32	1988		hotel
3505	 1213 Walnut	Philadelphia	89.6	294	26	2017	concrete	residential
3506	 Garland Building	Chicago	89.6	294	22	1914	steel	office
3507	 Galleria Tower II	Houston	89.6	294	21	1970		office
3508	 Park Grove Tower A	Miami	89.6	294	20	2018	concrete	residential
3509	 Wrigley Building North Addition	Chicago	89.6	294	18	1924	steel	office
3510	 The Ascent at Roebling` s Bridge	Covington	89.4	293	21	2007	steel/concrete	residential
3511	 NASCAR Plaza	Charlotte	89.3	293	20	2009		office
3512	 509 Madison Avenue	New York City	89.3	293	21	1929		office
3512	 Houston House	Houston	89.3	293	21	1965		
3514	 230 West 41st Street	New York City	89.3	293	20	1923	steel	office
3515	 Phoenix House	New York City	89.3	293	31	1969		residential
3516	 MGM Grand Resort & Casino	Las Vegas	89.3	293	30	1993		hotel / casino
3517	 Gateway Towers The Condominium	Pittsburgh	89.3	293	26	1964	concrete	residential
3518	 33 West End Avenue	New York City	89.3	293	25	2006	concrete	residential
3518	 Hilton Seattle	Seattle	89.3	293	25	1970	steel	hotel
3518	The Westin Charlotte	Charlotte	89.3	293	25	2003		hotel
3521	560 Lexington Avenue	New York City	89.3	293	22	1981		office
3522	3Eleven	Chicago	89.2	293	25	2018	concrete	residential
3523	8 East Huron	Chicago	89.2	293	26	2017	concrete	residential
3524	Marquee Michigan Avenue	Chicago	89.1	292	26	2008	concrete	residential
3525	Erie on the Park	Chicago	89.1	292	24	2002	steel	residential
3526	Wanamaker House	Philadelphia	89	292	33	1983		residential

#	Building Name	City	Height (m)	Height (ft)	Floors	Completion	Material	Use
3527	Bank One Tower	Honolulu	89	292	29	1968		residential
3528	1418 North Lake Shore Drive	Chicago	89	292	29	1983	concrete	residential
3528	Brevard Apartments	New York City	89	292	29	1981		residential
3528	Hotel Courtyard New York Manhattan/Fifth Aven...	New York City	89	292	29	1990		hotel
3528	Towers of Bay Ridge East	New York City	89	292	29	1972	concrete	residential
3532	22 River Terrace	New York City	89	292	28	2001	concrete	residential
3533	Rafter	Minneapolis	89	292	26	2020	concrete	residential / residential
3534	Vidorra I	San Antonio	89	292	25	2008	concrete	residential
3535	Sutton 57	New York City	89	292	24	2006	concrete	residential
3536	286 Madison Avenue	New York City	89	292	23	1918		office
3536	Randolph-Wells Building	Chicago	89	292	23	1928	steel	office
3538	77 West 66th Street	New York City	89	292	22	1989		office
3538	Rincon Center East Tower	San Francisco	89	292	22	1989		residential / office / retail
3538	Rincon Center West Tower	San Francisco	89	292	22	-		residential / office / retail
3541	19 Park Place Tribeca	New York City	89	292	21	2016	concrete	residential
3541	Gas and Electric Building	San Diego	89	292	21	1968		office
3541	Nestle Building	Glendale	89	292	21	1990	steel	office
3544	4th and Church Building	Nashville	89	292	20	1967		office
3544	Bank of America Plaza	Nashville	89	292	20	1977		office
3544	Chelsea Arts Tower	New York City	89	292	20	2007	concrete	other / office
3547	Masonic Hall	New York City	89	292	19	1909		other
3547	Phillips Petroleum Building	Bartlesville	89	292	19	1964	steel	office
3549	RiverCenter II	Covington	89	292	17	1998	steel	office
3550	Pennsylvania Place	Harrisburg	88.7	291	26	1973		residential
3551	Legacy at Memorial	Houston	88.7	291	25	2009	concrete	residential
3552	Park Place Tower	New York City	88.7	291	23	1895	steel	office
3553	Consumers Building	Chicago	88.7	291	22	1913	steel	office
3554	Great Southwest Building	Houston	88.7	291	19	1927		office
3555	Birchwood Towers - The Kyoto	New York City	88.4	290	28	1964		residential
3555	Birchwood Towers - The Toledo	New York City	88.4	290	28	1964		residential
3557	Greenwich West	New York City	88.4	290	27	2020	concrete	residential
3558	565 Broome SoHo	New York City	88.4	290	25	2019		residential
3559	50 Milk Street	Boston	88.4	290	21	1982		office
3559	Renaissance Blackstone	Chicago	88.4	290	21	1910	steel	hotel
3561	167 North Green	Chicago	88.4	290	17	2020		office
3562	The James Madison	Jersey City	88.4	290	34	1987		residential
3562	The Thomas Jefferson	Jersey City	88.4	290	34	1987		residential
3564	100 Maiden Lane	New York City	88.4	290	23	1929		residential
3565	3040 Post Oak Blvd.	Houston	88.4	290	22	1980		
3566	100 William Street	New York City	88.4	290	21	1972		office
3566	Detroit Executive Plaza	Detroit	88.4	290	21	1974		abandoned
3568	Eighth and Main Building	Richmond	88.4	290	20	1975		office
3569	551 West 21st Street	New York City	88.4	290	19	2015	concrete	residential
3570	1600 Broadway	New York City	88.3	290	26	2006		residential / retail
3571	The Ellington	New York City	88.3	290	27	1987		residential
3572	Astor House	Chicago	88.2	289	30	1969	concrete	residential
3573	MDA City Apartments	Chicago	88.2	289	24	1927	steel	office
3574	One Triple Three	Chicago	88.1	289	28	2017	concrete	residential
3575	1200 California Apartments	San Francisco	88.1	289	27	1974		residential
3576	Museum Pointe	Chicago	88.1	289	26	2005	concrete	residential
3577	Market East Tower	Bethesda	88.1	289	24	2010		residential
3578	Riverfront Apartments	Toledo	88.1	289	21	1915		residential
3579	KPMG Plaza	Dallas	88.1	289	18	2015		office
3580	Emerson Tower	Baltimore	88.1	289	15	1911	steel	office
3581	Skyview Downtown	Springfield (MA)	88.1	289	33	1975	concrete	residential
3582	Millennium Hotel Tower I	St. Louis	88.1	289	28	1968		hotel
3583	205 East 59th Street	New York City	88.1	289	27	2005	concrete	residential

#	Building Name	City	Height (m)	Height (ft)	Floors	Completion	Material	Use
3583	Metropolitan Correctional Center	Chicago	88.1	289	27	1975	concrete	other
3585	Nic on Fifth	Minneapolis	88.1	289	26	2014	concrete	residential
3586	The Peninsula	Philadelphia	88.1	289	25	2006		residential
3587	Everett Building	New York City	88.1	289	23	1915		office
3588	Huntington Bank Building	Cleveland	88.1	289	21	1924	steel	office
3589	Four Westlake Park	Houston	88.1	289	20	1992		
3590	Lincoln Towers Apartments I & VI	New York City	88	289	28	1963		residential
3591	The Pinnacle	New York City	88	289	27	1992		residential
3592	Longacre House Apartments	New York City	88	289	26	1998		residential
3593	Skyhouse Nashville	Nashville	88	289	25	2017	concrete	residential
3594	InterContinental Boston	Boston	88	289	21	2006		residential / hotel
3594	Warner Center Plaza I	Los Angeles	88	289	21	1983		office
3596	Four Seasons Hotel St. Louis	St. Louis	88	289	20	2007	concrete	hotel / retail
3597	One City Plaza	Raleigh	88	289	17	1985	concrete	office
3598	5000 East End Building	Chicago	87.8	288	28	1928		residential
3599	Rittenhouse 222	Philadelphia	87.8	288	27	1925		hotel
3600	Sky Mark Tower	Worcester	87.8	288	24	1991		residential
3600	The Sofia	New York City	87.8	288	24	1930		residential
3600	Worcester Plaza	Worcester	87.8	288	24	1974	steel	office
3603	Chase Tower	Milwaukee	87.8	288	22	1961		
3603	Sunset Media Tower	Los Angeles	87.8	288	22	1971	steel	office
3605	1800 West Loop South	Houston	87.8	288	21	1982		
3605	The Beekman Regent	New York City	87.8	288	21	2002		residential
3607	Gr333N	Chicago	87.8	288	19	2020		office
3608	Sunset Tower Hotel	West Hollywood	87.8	288	16	1930	steel	hotel
3609	The Orpheum	Jersey City	87.8	288	20	1931		residential
3610	Franklin County Municipal Court	Columbus	87.8	288	19	1979		government
3610	Presbyterian Hospital	New York City	87.8	288	19	1928	steel	hospital
3612	Beekman Tower Hotel	New York City	87.6	288	26	1929		serviced apartments / hotel
3613	300 East 39th Apartments	New York City	87.5	287	27	2001	concrete	residential
3614	The Falls and the Pinnacle	Minneapolis	87.5	287	26	1984		residential
3615	Park Grove Tower B	Miami	87.5	287	20	2020	concrete	residential
3616	Crowne Plaza St. Louis	St. Louis	87.5	287	28	1965		hotel
3616	Mansion House Apartments	St. Louis	87.5	287	28	1965		residential
3616	The Gentry's Landing	St. Louis	87.5	287	28	1965		residential
3619	575 Madison Avenue	New York City	87.5	287	25	1950		office
3620	Conrad Indianapolis & Residences	Indianapolis	87.5	287	23	2006	concrete	residential / hotel
3621	445 Park Avenue	New York City	87.5	287	22	1947		office
3622	208 South LaSalle Street	Chicago	87.5	287	21	1914	steel	hotel / office / retail
3623	Leer Tower	Birmingham (AL)	87.5	287	20	1929		abandoned
3623	Lord's Court	New York City	87.5	287	20	1896	steel	office
3623	Springs Building	New York City	87.5	287	20	1962		office
3626	U.S. Custom House	Philadelphia	87.5	287	17	1934		government
3627	Solstice on the Park	Chicago	87.3	286	26	2018	concrete	residential
3628	22 Skyview	Miami	87.2	286	31	2013	concrete	residential
3629	Lincoln Towers Apartments V	New York City	87.2	286	28	1963		residential
3630	Renaissance Chicago Downtown Hotel	Chicago	87.2	286	27	1991	concrete	hotel
3631	505 8th Avenue	New York City	87.2	286	25	1926	steel	office
3632	Lake Vista Apartments North	Chicago	87.2	286	19	1925		hospital
3632	Red Hat Tower	Raleigh	87.2	286	19	2004	concrete	office / retail
3634	Andrew Jackson State Office Building	Nashville	87.2	286	17	1969		office
3635	Wimbledon Apartments	New York City	87.2	286	28	1980		residential
3636	Lexington Tower	New York City	87.2	286	27	1927		office
3637	Horseshoe Casino Hotel	Bossier City	87.2	286	26	1997		hotel
3638	1105 North Market Street	Wilmington	87.2	286	22	1971		office
3638	Eastman Tower	Albany	87.2	286	22	1967		residential
3638	Ivy Hill Lithography Building	New York City	87.2	286	22	1928		office
3638	Liberty Tower	Albany	87.2	286	22	1965		residential

#	Building Name	City	Height (m)	Height (ft)	Floors	Completion	Material	Use
3638	Mohawk Tower	Albany	87.2	286	22	1972		residential
3638	Stuyvesant Tower	Albany	87.2	286	22	1964		residential
3644	Motorists Mutual Building	Columbus	87.2	286	21	1973		office
3644	U. S. Rubber Company Building	New York City	87.2	286	21	1912		office
3646	The Capital	Jersey City	87.2	286	20	1941		residential
3647	Hippodrome Building	New York City	87.2	286	19	1952	steel	office
3648	Continental Life Building	St. Louis	87.1	286	22	1930	steel	residential
3649	SkyHouse Denver	Denver	87.1	286	25	2016	concrete	residential
3650	Elliott Grand Hyatt Seattle	Seattle	87	285	30	2001	concrete	hotel
3651	Orlando World Center Marriott West Tower	Orlando	87	285	28	1986	concrete	hotel
3652	Denver Place North Tower	Denver	87	285	23	1981		office
3653	Mallers Building	Chicago	87	285	21	1910	steel	office / retail
3654	North Point Tower	Cleveland	87	285	20	1990		office
3655	Eight Eleven Uptown	Chicago	87	285	27	2018	concrete	residential
3656	Rittenhouse Claridge	Philadelphia	86.9	285	25	1951		residential
3657	525 Hawthorne	Chicago	86.9	285	31	1970	concrete	residential
3658	Kennedy House	Philadelphia	86.9	285	30	1969		residential
3659	30 Dalton	Boston	86.9	285	27	2016		residential
3660	115 Delancey Street	New York City	86.9	285	25	2018	concrete	residential / retail
3661	555 8th Avenue	New York City	86.9	285	23	1927		office
3661	Loring Green East	Minneapolis	86.9	285	23	1984	concrete	residential
3661	One Whitehall Street	New York City	86.9	285	23	1962		office
3664	1001 McKinney Building	Houston	86.9	285	22	1949	steel	office
3665	10 South Riverside Plaza	Chicago	86.9	285	21	1965	steel	office
3665	120 South Riverside Plaza	Chicago	86.9	285	21	1967	steel	office
3665	Flatiron Building	New York City	86.9	285	21	1902	steel	office
3665	Hobart Building	San Francisco	86.9	285	21	1914	steel	office
3665	One James Center	Richmond	86.9	285	21	1985		office
3670	50 Kennedy Plaza	Providence	86.9	285	20	1985		office
3670	5599 San Felipe Blvd.	Houston	86.9	285	20	1978		
3670	Bank of America	Abilene	86.9	285	20	1982		office
3673	Trinity Towers	Corpus Christi	86.9	285	19	1978		residential
3674	Transportation Building	Chicago	86.8	285	22	1911	steel	residential
3675	Horizon House	Chicago	86.7	284	30	1965	concrete	residential
3676	24-16 Queens Plaza South	New York City	86.7	284	26	2019	concrete	residential
3677	Nine15	Tampa	86.7	284	23	2017	concrete	residential
3678	The Nevada	New York City	86.6	284	29	1977		residential
3679	The Copley	New York City	86.6	284	28	1986		residential / retail
3680	SkyHouse River Oaks	Houston	86.6	284	25	2015	concrete	residential
3681	The Southmore	Houston	86.6	284	24	2017	concrete	residential
3682	Le Triomphe	New York City	86.6	284	30	1985		residential
3683	The Hub	Minneapolis	86.6	284	26	2018	concrete	residential
3684	AT&T 220 Building	Indianapolis	86.6	284	23	1974		office
3684	Eight Penn Center	Philadelphia	86.6	284	23	1981		office
3686	CIGNA Tower	Irving	86.6	284	22	1985		
3686	Proto	Cambridge	86.6	284	22	2018	concrete	residential
3688	237 Park Avenue	New York City	86.6	284	21	1983		office
3688	One HSBC Plaza	Rochester	86.6	284	21	1970	concrete	office
3690	John Hand Building	Birmingham (AL)	86.6	284	20	1912		residential / office
3690	One Warren Place	Tulsa	86.6	284	20	1983		office
3692	291 Broadway	New York City	86.6	284	19	1911	steel	office
3693	City Financial Tower	Honolulu	86.5	284	24	1989		office
3693	Edgecliff Point Condos	Cincinnati	86.5	284	24	1990	concrete	residential
3695	The Phoenix	Philadelphia	86.5	284	19	1925		office / residential
3696	Plaza Tower	Costa Mesa	86.3	283	21	1992		office
3697	Diamond National Building	New York City	86.3	283	24	1961		office
3698	462 7th Avenue	New York City	86.3	283	23	1925		office
3699	271 Madison Avenue	New York City	86.3	283	22	1926		office

#	Building Name	City	Height (m)	Height (ft)	Floors	Completed	Material	Use
3699		New York City						
3701	Archdiocese of New York	New York City	86.3	283	20	1972		office
3701	Daniel Building	Birmingham (AL)	86.3	283	20	1970		office
3701	Market Square Center	Indianapolis	86.3	283	20	1975	steel	office
3704	Townsend	New York City	86.3	283	27	2010	concrete	residential
3705	Cityscape Tower 2	Phoenix	86.3	283	26	2014	concrete	residential / hotel
3706	475 Sansome Street	San Francisco	86.3	283	21	1969	steel	office
3707	Majestic Building	Chicago	86.3	283	20	1905	steel	office
3708	480 2nd Avenue	New York City	86	282	27	1976		residential
3708	500 2nd Avenue	New York City	86	282	27	1976		residential
3708	80th At Madison Condominiums	New York City	86	282	27	1987		residential
3711	3737 Chestnut	Philadelphia	86	282	26	2015	concrete	residential / office
3712	Omni Dallas Hotel	Dallas	86	282	23	2011	concrete	hotel
3713	Court Square Building	New York City	86	282	21	1926	steel	office
3714	Warner Center Plaza VI	Los Angeles	86	282	20	1989		office
3715	29 East Madison Street	Chicago	86	282	18	1905		office
3715	555 Montgomery Street	San Francisco	86	282	18	1983		office / Museum
3717	Twin Towers 1	Peoria	86	282	29	1984	concrete	residential
3717	Twin Towers 2	Peoria	86	282	29	1984	concrete	residential
3719	Southbridge Towers I	New York City	86	282	28	1969		residential
3719	Southbridge Towers II	New York City	86	282	28	1969		residential
3721	Tribeca Bridge Tower	New York City	86	282	25	1998		residential
3722	6 North Michigan	Chicago	86	282	22	1899	steel	residential
3722	Central National Bank Building	Richmond	86	282	22	1930		office
3724	Alico Building	Waco	86	282	21	1911	steel	office
3725	80 8th Avenue	New York City	86	282	20	1930	steel	office
3725	99 Summer Street	Boston	86	282	20	1986		office
3727	Corrigan Tower	Dallas	86	282	17	1952		office
3728	500 Broadway Building	St. Louis	85.8	282	22	1970	concrete	office
3729	Wellington Hotel	New York City	85.7	281	27	1929		hotel
3730	The Westin Convention Center, Pittsburgh	Pittsburgh	85.7	281	26	1987		hotel
3731	be@Schmerhorn	New York City	85.7	281	25	2010	concrete	residential
3731	Lawyers Building	Pittsburgh	85.7	281	25	1928	steel	office
3733	550 7th Avenue	New York City	85.7	281	23	1925		office
3734	42 Broadway	New York City	85.7	281	21	1904		office
3734	W New York - Union Square	New York City	85.7	281	21	1911	steel	hotel
3736	1234 Market Street	Philadelphia	85.7	281	20	1974		office
3737	Eastchester Road Residence I	New York City	85.6	281	29	1972		residential
3738	One Hudson Square	New York City	85.6	281	18	1930		office
3739	Omni Nashville Hotel	Nashville	85.4	280	21	2013	concrete	hotel
3740	Hilton - St. Louis at the Ballpark East Tower	St. Louis	85.4	280	27	1976		hotel
3741	110 University Place	New York City	85.4	280	23	2019		residential
3741	200 West Monroe	Chicago	85.4	280	23	1973	concrete	office
3743	Midland Building	Columbus	85.4	280	21	1970		office
3743	The Sovereign	Houston	85.4	280	21	2014	concrete/steel	residential
3745	First Energy Building	Akron	85.4	280	19	1976		office
3746	Birchwood Towers - The Bel Air	New York City	85.3	280	28	1964		residential
3746	Horizon House - North Tower	Fort Lee	85.3	280	28	1966		residential
3746	Horizon House - South Tower	Fort Lee	85.3	280	28	1968		residential
3749	The Solaire	New York City	85.3	280	27	2003		residential
3750	Council House East	St. Louis	85.3	280	26	1969		residential
3751	The Beresford	New York City	85.3	280	23	1929	steel	residential
3752	112 Tryon Plaza	Charlotte	85.3	280	22	1927		office
3752	Franklin Exchange Building	Tampa	85.3	280	22	1966		office
3754	Plaza Tower Building	Tyler	85.3	280	21	1980		office
3754	The Tree House Residence Hall at Massachusetts...	Boston	85.3	280	21	2012	steel	residential
3756	Milam Building	San Antonio	85.3	280	20	1928		office

#	Building Name	City	Height (m)	Height (ft)	Floors	Completion	Material	Use
3756	Bank Tower I	Chicago	85.3	280	25	1972		residential
3758	Sonesta Philadelphia Downtown Rittenhouse Squ...	Philadelphia	85.3	280	25	1972		hotel
3759	Metropolitan Block	Chicago	85.3	280	22	1926	steel	office
3760	Aloha Lani Condominiums	Honolulu	85.3	280	33	1976		residential
3761	Blue Chip Casino Spa Blu Tower	Michigan City	85.2	280	23	2009	concrete	hotel
3762	Kansas City Convention Center Loews	Kansas City	85.1	279	23	2020	concrete	hotel
3763	River Park House	Philadelphia	85	279	25	1966		residential
3764	Four Penn Center	Philadelphia	85	279	22	1964	steel	office
3764	Frost Tower	Dallas	85	279	22	2015	concrete	office / retail
3766	Broadway San Antonio	San Antonio	85	279	20	2010		
3767	Aqua Midtown	Atlanta	85	279	24	2007		residential
3767	The Opera	New York City	85	279	24	1930		residential
3767	The Summit at University City	Philadelphia	85	279	24	2015	concrete	residential
3770	Ernst & Young Building	Cleveland	85	279	22	2013	composite	office
3771	601 Montgomery Street	San Francisco	85	279	20	1978		office
3771	Medical Center of Louisiana Charity Hospital	New Orleans	85	279	20	1939	steel	hospital
3771	Metropolitan Park East	Seattle	85	279	20	1988	steel	office
3771	Ward Memorial Building	Chicago	85	279	20	1926	steel	education
3775	Southtrust Building	Tampa	85	279	19	1981		office
3776	Figueroa Plaza I	Los Angeles	85	279	16	1984		office
3776	Figueroa Plaza II	Los Angeles	85	279	16	1991		office
3778	Austrian Cultural Forum New York	New York City	84.9	279	20	2002		library / exhibition / office
3779	Barbizon/63	New York City	84.8	278	23	1927	steel	residential
3780	Lake Park Plaza	Chicago	84.8	278	30	1969	concrete	residential
3781	615 Dean Street	New York City	84.8	278	26	-		residential
3782	Master Printers Building	New York City	84.8	278	18	1927	concrete	office
3783	10 Hanover Square	New York City	84.7	278	22	1971		office
3784	67 Livingston Street	New York City	84.7	278	26	1987	concrete	residential
3784	Seven Pines Tower	Yonkers	84.7	278	26	1975		residential
3786	220 Rittenhouse Square Apartments	Philadelphia	84.7	278	24	1956		residential
3786	Drury Plaza Hotel - San Antonio Riverwalk	San Antonio	84.7	278	24	1929		hotel
3788	Murano Hotel	Tacoma	84.7	278	26	1984		hotel
3789	Eastgate Married Student Housing	Cambridge	84.5	277	30	1967		residential
3790	Simon & Schuster Building	New York City	84.5	277	21	1939	steel	office
3791	St. Casimir Apartments	Yonkers	84.4	277	28	-		residential
3792	International Tower	Long Beach	84.4	277	27	1967		residential
3793	Avalon North Point	Cambridge	84.4	277	22	2008		residential
3794	BMO Harris Bank Building	Milwaukee	84.4	277	21	1969		office
3794	Cecil and Ida Green Center for Earth Sciences	Cambridge	84.4	277	21	1964	concrete	education
3794	Railway Exchange Building	St. Louis	84.4	277	21	1914	steel	office
3797	150 William Street	New York City	84.4	277	20	1927		office
3797	Broad-Exchange Building	New York City	84.4	277	20	1901		residential
3799	Villa Riviera	Long Beach	84.4	277	16	1929	steel	residential / residential
3800	CalSTRS Building	West Sacramento	84.4	277	15	2009	steel	office
3801	Grady Memorial Hospital	Atlanta	84.4	277	21	1958		hospital
3802	Chase Bank Building	Evanston	84.4	277	22	1969	concrete	office
3803	The Plaza	Orlando	84.3	277	17	2007		residential / office / retail
3804	Sherman Plaza	Evanston	84.2	276	25	2007	concrete	residential
3805	Cornell Village	Chicago	84.2	276	27	1968	concrete	residential
3806	101 Arch Street	Boston	84.1	276	20	1986		office
3807	The Whitney	New York City	84.1	276	28	1984		residential
3808	Coolidge Hall	Amherst	84.1	276	22	1966		residential
3808	John Adams Hall	Amherst	84.1	276	22	1966		residential

#	Building Name	City	Height (m)	Height (ft)	Floors	Completed	Material	Use
308	Williams Hall	Amherst						residential
3808	Kennedy Hall	Amherst	84.1	276	22	1966		residential
3808	Washington Hall	Amherst	84.1	276	22	1966		residential
3813	11 North Pearl Street	Albany	84.1	276	21	1927		office
3814	1010 Lamar St.	Houston	84.1	276	20	1981		
3814	IBM Building	Seattle	84.1	276	20	1964		office / commercial
3816	610 Newport Center Drive	Newport Beach	84.1	276	18	-		office
3817	The Plaza South Tower	Las Vegas	84.1	276	22	1981		hotel / casino
3818	River Place on the Park	Chicago	84.1	276	21	2006	concrete	residential
3819	22 West Washington	Chicago	84.1	276	17	2008	composite	office
3820	3150 North Sheridan	Chicago	84	276	29	1976	concrete	residential
3821	Mercy Medical Center Inpatient Tower	Baltimore	84	276	20	1963	steel	hospital
3821	One Gateway Center	Pittsburgh	84	276	20	1952	steel	office
3821	Two Gateway Center	Pittsburgh	84	276	20	1952	steel	office
3824	The Sterling Apartments	Philadelphia	83.8	275	31	1961		residential
3824	William Penn House	Philadelphia	83.8	275	31	1965		residential
3826	660 Washington Apartments	Boston	83.8	275	26	2006		residential
3827	Ascent South Lake Union	Seattle	83.8	275	25	2018	concrete	residential
3828	Archstone Clinton North	New York City	83.8	275	24	2007		residential
3828	Archstone Clinton South	New York City	83.8	275	24	2007		residential
3828	Citi Tower	Orlando	83.8	275	24	2017	concrete	residential / retail
3828	Hotel Beacon	New York City	83.8	275	24	1928		hotel
3828	SkyHouse Houston	Houston	83.8	275	24	2014	concrete	residential
3833	1212 Avenue of the Americas	New York City	83.8	275	23	1965		office
3833	265 West 37th Street	New York City	83.8	275	23	1925		office
3833	477 Madison Avenue	New York City	83.8	275	23	1953		office
3833	Chicago Board of Trade Addition	Chicago	83.8	275	23	1983		office
3833	Nix Professional Building	San Antonio	83.8	275	23	1931		hospital
3833	SkyHouse Channelside	Tampa	83.8	275	23	2015	concrete	residential
3839	Bank of America Tower	St. Louis	83.8	275	22	1976		office
3840	11 East 26th Street	New York City	83.8	275	21	1912		office
3840	550 North Brand Boulevard	Glendale	83.8	275	21	1989		office
3840	Atlantic Building	Philadelphia	83.8	275	21	1923		office
3843	101 North Brand Boulevard	Glendale	83.8	275	20	1991		office
3843	540 Broad Street	Newark	83.8	275	20	1929		office
3843	City Hall Plaza	Manchester (NH)	83.8	275	20	1992	steel	office
3843	Fisher Building	Chicago	83.8	275	20	1906	steel	office
3843	Mosaic Dallas	Dallas	83.8	275	20	1953		
3848	Ford Building	Detroit	83.8	275	19	1908	steel	office
3849	Loyola University Tower	Chicago	83.8	275	16	1994		education
3850	285 Lexington Avenue	New York City	83.8	275	26	1974		residential
3850	Silver Towers	New York City	83.8	275	26	1960		residential
3852	Trimont Plaza	Pittsburgh	83.8	275	25	1982		residential
3853	Veterans Administration Hospital	New York City	83.8	275	19	1954		hospital
3854	Chicago Athletic Association Annex	Chicago	83.6	274	20	1906	steel	other
3855	The Newport North Tower	Chicago	83.5	274	27	1963	concrete	residential
3855	The Newport South Tower	Chicago	83.5	274	27	1963	concrete	residential
3857	136 E South Temple	Salt Lake City	83.5	274	25	1966	concrete	office
3857	Hilton Milwaukee City Center	Milwaukee	83.5	274	25	1927	steel	hotel
3859	Metro Tower	Lubbock	83.5	274	20	1955	steel	office
3860	220 Central Park South Villa	New York City	83.5	274	18	2018	concrete	residential
3861	Custom House	St. Paul	83.5	274	17	1939	steel	office / government
3862	The South Star	New York City	83.5	274	27	1927		residential
3863	One Haven Plaza	New York City	83.5	274	26	1967		residential
3864	33 Bond Street	New York City	83.5	274	25	2017	concrete	residential
3865	Union Building	New York City	83.5	274	23	1929		office
3866	Borg-Warner Building	Chicago	83.5	274	22	1958		office
3866	Pennsylvania Building	New York City	83.5	274	22	1925		office
3868	Two Warren Place	Tulsa	83.5	274	19	1986		office

#	Building Name	City	Height (m)	Height (ft)	Floors	Completion	Material	Use
369	5 East 57th Street	New York City	83.3	273	22	1926		office
371	Southbridge Towers III	New York City	83.2	273	27	1969		residential
371	Southbridge Towers IV	New York City	83.2	273	27	1969		residential
373	Apogee South Beach	Miami Beach	83.2	273	22	2007		
373	The Paramount	Jersey City	83.2	273	22	1941		residential
375	SouthShore Condominiums Tower 1	Newport	83.2	273	21	2009	concrete	residential
375	Wilson Plaza West	Corpus Christi	83.2	273	21	1951		office
377	Hyatt at the Bellevue	Philadelphia	83.2	273	18	1904		office / hotel
378	Doubletree Guest Suites	Houston	83.2	273	26	1982	concrete	hotel
378	Parc East	New York City	83.2	273	26	1977		residential
380	100 Spear Street	San Francisco	83.2	273	22	1983		office
381	BB&T Financial Center	Winston-Salem	83.2	273	21	1986		office
382	594 8th Avenue	New York City	83.2	273	20	1925		office
383	Twelve West	Portland	83.2	273	17	2009	concrete	residential / office
384	2 MiamiCentral	Miami	83.1	273	16	2018	composite	office
385	Park Place	Seattle	83	272	21	1972	steel	office
386	Interco Tower	Clayton	83	272	19	1986		office
386	Rosewood Court	Dallas	83	272	19	2008		office
388	750 East Pratt Street	Baltimore	83	272	18	2002		office
389	Macy's at State Street	Chicago	83	272	13	1914	steel	retail
390	Hotel Novotel New York Times Square	New York City	82.9	272	26	1984		hotel
391	Le Meridien San Francisco	San Francisco	82.9	272	25	1988	steel	hotel
392	Two Light	Kansas City	82.9	272	24	2018	concrete	residential
393	Equitable Building	St. Louis	82.9	272	22	1971		office
394	First Interstate Center	Billings	82.9	272	20	1985	steel	office
395	102 5th Avenue	New York City	82.9	272	19	1912	steel	office
395	Crown Plaza Cincinnati	Cincinnati	82.9	272	19	1949	steel	hotel / residential
395	Mellie Esperson Building	Houston	82.9	272	19	1941		office
398	Eastchester Road Residence II	New York City	82.9	272	29	1972		residential
398	Eastchester Road Residence III	New York City	82.9	272	29	1972		residential
390	Quadrangle House	Chicago	82.9	272	28	1968	concrete	residential
3901	Holiday Inn Express New York City - Wall Stre...	New York City	82.9	272	26	2010	concrete	hotel
3901	Jones	Chicago	82.9	272	26	2014	concrete	residential
3903	Standard Security Life Building	New York City	82.9	272	25	1929		office
3904	One Franklin Plaza	Philadelphia	82.9	272	24	1980	steel	office
3905	1500 Walnut Street Annex	Philadelphia	82.9	272	22	1965		office
3905	Davies Building	New York City	82.9	272	22	1955		office
3905	Liberty Green	New York City	82.9	272	22	2011	concrete	residential
3905	The Plaza North Tower	Las Vegas	82.9	272	22	1971		hotel / casino
3909	Alliant Tower	Cedar Rapids	82.9	272	21	1972		office
3910	3 Riverway	Houston	82.9	272	20	1980		
3910	Madison Square Building	New York City	82.9	272	20	1912		office
3910	Millennium Tower	Seattle	82.9	272	20	2001	composite	residential / office
3913	David Whitney Building	Detroit	82.9	272	19	1916	steel	office
3914	Gateway Two	Newark	82.9	272	18	1972		office
3915	The Bernardin	Chicago	82.9	272	27	2005	concrete	residential
3916	Bridgewater Place	Grand Rapids	82.8	272	18	1993		office
3917	Admiral's Point	Chicago	82.6	271	27	2002	concrete	residential
3917	Le Meridien Sunny Isles Beach	Sunny Isles Beach	82.6	271	27	2005	concrete	residential / hotel
3917	St. Martin`s Tower	New York City	82.6	271	27	1971		residential
3920	Hyatt Regency Rochester	Rochester	82.6	271	25	1990		hotel
3920	The St. Moritz	Edgewater	82.6	271	25	2005		residential
3922	John A. Guinn Hall	Denton	82.6	271	24	1967		residential
3923	1430 Broadway	New York City	82.6	271	22	1956		office
3923	2 Washington Street	New York City	82.6	271	22	1971		office / education
3925	600 California Street	San Francisco	82.6	271	21	1991	steel	office
3925	State of Illinois Building	Chicago	82.6	271	21	1920	steel	office

#	Building Name	City	Height (m)	Height (ft)	Floors	Completion	Material	Use
3927	Westchester County Courthouse	White Plains	82.6	271	20	1974		government
3928	Bechtel Tower	Houston	82.6	271	19	1978		office
3928	Hotel Indigo at Metropolis	Los Angeles	82.6	271	19	2017	concrete	hotel
3930	412 West 15th Street	New York City	82.6	271	18	2017	concrete	office
3930	520 Broad Street	Newark	82.6	271	18	1957		office
3930	Two Memorial City Plaza	Houston	82.6	271	18	1983		
3933	Buffalo Central Terminal	Buffalo	82.6	271	17	1929		abandoned
3934	Prairie Pointe	Chicago	82.5	271	24	2006	concrete	residential
3935	Loews Minneapolis Hotel	Minneapolis	82.5	271	22	2003	steel/concrete	hotel
3936	Center City One	Philadelphia	82.3	270	30	1974		residential
3937	Hollywood Towers North	Chicago	82.3	270	29	1962	concrete	residential
3937	Hollywood Towers South	Chicago	82.3	270	29	1962	concrete	residential
3939	Bella Condominiums	Atlantic City	82.3	270	27	1988		residential
3940	860 North Lake Shore Drive	Chicago	82.3	270	26	1951	steel	residential
3940	880 North Lake Shore Drive	Chicago	82.3	270	26	1951	steel	residential
3940	Cornell Tech Residential	New York City	82.3	270	26	2017		residential
3940	The Wave	Seattle	82.3	270	26	2014		residential
3944	Cooper Gramercy	New York City	82.3	270	25	1976		residential / other
3944	Essex Skyline North Tower	Santa Ana	82.3	270	25	2009	concrete	residential
3944	Essex Skyline South Tower	Santa Ana	82.3	270	25	-	concrete	residential
3944	Golden Nugget Rush Tower	Las Vegas	82.3	270	25	2009		hotel / casino
3948	Lamar Tower	Houston	82.3	270	23	1965		residential
3948	Twelve Twelve	Nashville	82.3	270	23	2014	concrete	residential
3950	1515 Market Street	Philadelphia	82.3	270	20	1953		office
3950	W.T. Waggoner Building	Fort Worth	82.3	270	20	1921		
3952	The Tower at Park Lane	Dallas	82.3	270	19	2009	concrete	residential
3953	One Clearlake Centre	West Palm Beach	82.3	270	18	1986		office
3954	Block 18	Seattle	82.3	270	17	2020		office
3955	4000 Town Center	Southfield	82.3	270	20	1979		office
3955	Two Penn Center Plaza	Philadelphia	82.3	270	20	1958		office
3957	The Powhatan	Chicago	82.2	270	22	1929	concrete	residential
3958	Jefferson Tower	Birmingham (AL)	82.2	270	16	1940	steel	hospital
3959	River Towers B	Minneapolis	82.1	269	27	1966	concrete	residential
3960	San Jose Marriott	San Jose	82	269	28	2003	concrete	hotel
3961	Henry Hudson Hotel	New York City	82	269	27	1929	steel	hotel
3962	One Charles Center	Baltimore	82	269	25	1963	concrete	office
3962	Vilcek Hall	New York City	82	269	25	1984		residential
3964	Ebbets Field Apartments	New York City	82	269	24	1962		residential
3964	Lexington House	New York City	82	269	24	2010	concrete	hotel
3966	2900 Wilshire	Los Angeles	82	269	23	-		residential
3966	360 Residences	San Jose	82	269	23	2009		residential
3966	The Cumberland Apartments	Nashville	82	269	23	1999	concrete	residential
3969	363 7th Avenue	New York City	82	269	22	1931		office
3970	Lefcourt Empire Building	New York City	82	269	21	1930	steel	office
3971	Croisic Building	New York City	82	269	20	1910		office
3971	Plaza 600	Seattle	82	269	20	1969	steel	office
3973	Palmer Plaza	Nashville	82	269	18	1993		office
3973	Reynolds Plaza	Winston-Salem	82	269	18	1982		office
3973	The Plaza Residences	New York City	82	269	18	1909	steel	hotel / residential
3976	Chamber of Commerce Building	Pittsburgh	82	269	16	1917		office
3977	Astor Place	New York City	82	269	21	2005		residential
3978	Texas Children's Hospital Pavilion for Women	Houston	82	269	14	2012	concrete	hospital
3979	The St. James	Houston	81.7	268	25	1975	concrete	residential
3980	Avalon West Chelsea	New York City	81.7	268	27	2014	concrete	residential
3981	494 8th Avenue	New York City	81.7	268	23	1929		office
3981	Courtyard Fort Worth Downtown	Fort Worth	81.7	268	23	1929		
3981	Westinghouse Building	New York City	81.7	268	23	1924		office
3984	Crowne Plaza Hotel Dallas	Dallas	81.7	268	22	1969		hotel

#	Building Name	City	Height (m)	Height (ft)	Floors	Completion	Material	Use
3984	North Regional Indianapolis-PNC Center	Indianapolis	81.7	268	22	1977		office / hotel
3984	St. Paul Tower	Dallas	81.7	268	22	1983		
3984	The 88	San Jose	81.7	268	22	2008	concrete	residential
3988	850 3rd Avenue	New York City	81.7	268	21	1960		office
3989	303 5th Avenue	New York City	81.7	268	20	1910	masonry	office
3990	AXA Tower I	Syracuse	81.7	268	19	1966	steel	office
3990	AXA Tower II	Syracuse	81.7	268	19	1973		office
3990	Seven Penn Center	Philadelphia	81.7	268	19	1966		office
3990	Stanley S. Bergen Building	Newark	81.7	268	19	1958		hospital
3994	Texas Children's Hospital Center for Clinical...	Houston	81.7	268	18	2002		hospital
3995	400 Record Street	Dallas	81.7	268	16	1984	steel	office
3996	Glass House North	Denver	81.7	268	23	2005		residential
3996	Glass House South	Denver	81.7	268	23	2005		residential
3998	Rothenberg Tower	Philadelphia	81.7	268	22	1928		office
3999	410 Grand Street	New York City	81.4	267	26	1972		residential
4000	Harbor Steps Southeast	Seattle	81.4	267	25	1994		residential
4001	Via6 North Tower	Seattle	81.4	267	24	2013	concrete	residential
4001	Via6 South Tower	Seattle	81.4	267	24	2013	concrete	residential
4003	200 Eleventh Avenue	New York City	81.4	267	19	2010	concrete	residential
4004	Embassy Suites Philadelphia - Center City	Philadelphia	81.4	267	27	1964		hotel
4005	Hyatt Regency Miami	Miami	81.4	267	23	1982	concrete	hotel
4006	Carnegie Hill Place	New York City	81.4	267	22	2002		residential
4006	Doubletree Hotel Campbell Center	Dallas	81.4	267	22	1981		hotel
4006	Rolls Royce Building	New York City	81.4	267	22	1930		office
4009	Kheel Tower	New York City	81.4	267	21	1926	steel	residential
4009	North American Building	Philadelphia	81.4	267	21	1900		office
4011	The Condominiums at North Bank Park	Columbus	81.4	267	20	2007		residential
4011	Three Parkway	Philadelphia	81.4	267	20	1969		office
4011	US Bank Plaza	Boise	81.4	267	20	1978	steel	office
4014	New York Times Building	New York City	81.4	267	18	1931	steel	office
4015	589 8th Avenue	New York City	81.1	266	23	1927		office
4016	315 Park Avenue South	New York City	81.1	266	20	1911		office
4017	One White Flint North	Bethesda	81.1	266	18	1986		office
4018	730 North Milwaukee	Chicago	81.1	266	23	2019	concrete	residential
4019	14 East Jackson Boulevard	Chicago	81.1	266	19	1913	steel	education / retail
4020	Tremont on the Common	Boston	81	266	26	1969		residential
4021	Clayton on the Park	Clayton	81	266	23	2000		residential
4021	Conrad Fort Lauderdale Beach	Fort Lauderdale	81	266	23	2016		residential / hotel
4023	480 Main Street	New York City	81	266	21	2015	concrete	residential
4024	Midtown Plaza	Charlotte	81	266	17	1924	steel	office
4025	One Morningside Park	New York City	80.9	265	23	2012	concrete	residential
4026	Seattle Sheraton Union Street Tower	Seattle	80.8	265	25	2007		hotel
4027	1709 Chestnut	Denver	80.8	265	24	2018	concrete	residential
4028	240 Central Park South	New York City	80.8	265	28	1941		residential
4028	Detroit City Apartments	Detroit	80.8	265	28	1981		residential
4028	Optima Views	Evanston	80.8	265	28	2003	concrete	residential
4031	Houston Marriott Medical Center	Houston	80.8	265	26	1984		hotel
4031	The Bel Canto	New York City	80.8	265	26	1986		residential
4033	Emerald Green	New York City	80.8	265	24	2009	concrete	residential
4034	The Regent	Salt Lake City	80.8	265	23	2011	concrete	residential / office / retail
4035	Feil Hall	New York City	80.8	265	22	2005		residential
4036	400 Madison Avenue	New York City	80.8	265	21	1929		office
4036	Military Park Building	Newark	80.8	265	21	1926		office
4038	535 8th Avenue	New York City	80.8	265	20	1926		office
4038	Club Quarters Downtown Hotel	New York City	80.8	265	20	1903		hotel

#	Building Name	City	Height (m)	Height (ft)	Floors	Completion	Material	Use
4038	Goldsmiths and Silversmiths' Building	New York City	80.8	265	20	1907		office
4038	Robert B. Atwood Building	Anchorage	80.8	265	20	1983		government
4042	1325 J Street	Sacramento	80.8	265	19	1999	concrete	office
4042	Chase Tower	Irving	80.8	265	19	1984		
4044	300 Capitol Mall	Sacramento	80.8	265	18	1984	steel	office
4044	3535 Market Street	Philadelphia	80.8	265	18	1973		office
4044	Municipal Services Building	Philadelphia	80.8	265	18	1965		government
4047	AT&T Building	Omaha	80.8	265	16	1919		telecommunications / office
4048	Memorial Sloan-Kettering Cancer Center /Joise...	New York City	80.8	265	15	2015		hospital
4049	344 East 28th Street	New York City	80.8	265	26	1970		residential
4050	230 South Broad Street	Philadelphia	80.8	265	22	1922	steel	office
4051	Hyatt Regency San Francisco	San Francisco	80.8	265	20	1973	steel	hotel
4051	Kanawha Valley Building	Charleston	80.8	265	20	1929	steel	office
4053	Criminal Courts Administration Building	Chicago	80.8	265	16	1974		government
4054	2111 South Wabash	Chicago	80.7	265	24	2020	concrete	residential
4055	Park Pacific	St. Louis	80.7	265	23	1928	steel	residential
4056	100 11th Avenue	New York City	80.7	265	22	2010	concrete	residential
4057	Thrivent Financial Building	Minneapolis	80.5	264	17	1981	steel	office
4058	701 Building	Minneapolis	80.5	264	19	1984	concrete	office
4059	SkyHouse Uptown North Tower	Charlotte	80.5	264	24	2015	concrete	residential
4059	SkyHouse Uptown South Tower	Charlotte	80.5	264	24	2017	concrete	residential
4061	Skyhouse Raleigh	Raleigh	80.5	264	23	2015	concrete	residential
4062	Lawrence Hall	Pittsburgh	80.5	264	20	1929	steel	residential
4062	William Black Medical Research Building	New York City	80.5	264	20	1966		office / hospital
4064	National Naval Medical Center	Bethesda	80.5	264	19	1942	steel	hospital
4064	Rehabilitation Institute of Chicago	Chicago	80.5	264	19	1973	steel	hospital
4066	111 Eighth Avenue	New York City	80.5	264	17	1932	steel	office
4067	110 Central Park South	New York City	80.5	264	25	1927		residential
4068	307 7th Avenue	New York City	80.5	264	24	1927		residential
4068	The Royal Buckingham	Fort Lee	80.5	264	24	1994		residential
4070	SkyHouse Austin	Austin	80.5	264	23	2013	concrete	residential
4071	The Barclay	Philadelphia	80.5	264	22	1929		hotel / residential
4072	400 Park Avenue	New York City	80.5	264	21	1957		office
4073	Two North Twentieth	Birmingham (AL)	80.5	264	18	1962		office
4074	Victoria Building	New York City	80.5	264	20	1912	steel	office
	Potawatomi Hotel & Casino	Milwaukee	80.4	264	20	2014	concrete	hotel / casino
4075	Potawatomi Hotel & Casino	Milwaukee	80.4	264	20	2018	concrete	hotel / casino
4076	1401 South State	Chicago	80.4	264	22	2008	concrete	residential
4077	Broad Institute	Cambridge	80.3	264	15	2014		office / retail
4078	Grandview Condominiums	Seattle	80.2	263	27	1977	concrete	residential
4079	Hotel Alessandra	Houston	80.2	263	21	2017		hotel
4080	Grand East	New York City	80.2	263	27	2014	concrete	hotel
4081	Seven	Austin	80.2	263	24	2015	concrete	residential
4081	The Chancellor Apartments	Philadelphia	80.2	263	24	1928		residential
4083	410 Park Avenue	New York City	80.2	263	22	1959		office
4083	State Street Trust Building	Boston	80.2	263	22	1929		office
4085	10 Lafayette Square	Buffalo	80.2	263	21	1959		office
4086	215 Park Avenue South	New York City	80.2	263	20	1914		office
4086	Two Transamerica Plaza	San Francisco	80.2	263	20	1980	concrete	office
4088	Baruch College - Lawrence and Eris Field Buil...	New York City	80.2	263	16	1929		education
4089	153 Halsey Street	Newark	80.2	263	14	1927		office
4090	Pearson on the Park	Chicago	80	262	27	1965	concrete	residential
4091	Doubletree Hotel New York City - Chelsea	New York City	80	262	26	2009	concrete	hotel

#	Building Name	City	Height (m)	Height (ft)	Floors	Completion	Material	Use
4092	SkyHouse Orlando	Orlando	80	262	23	2013	concrete	residential
4093	SkyHouse South	Atlanta	80	262	23	2014	concrete	residential
4095	Atlantic City Hilton	Atlantic City	80	262	22	1981		hotel / casino
4096	Crescent Office Complex, Building 200	Dallas	80	262	19	1985		hotel / office / retail
4097	PNC Center	Clayton	80	262	18	1973		office
4098	Centene Plaza	Clayton	80	262	17	2010		office
4099	Century Building	Chicago	80	262	16	1915	steel	abandoned
4100	The Hudson	Chicago	80	262	25	2017	concrete	residential
4101	Five Manhattan West	New York City	79.9	262	15	2017		office / retail
4102	Centennial Tower and Court	Seattle	79.9	262	27	1991	concrete	residential
4103	SkyHouse Main	Houston	79.9	262	24	2016	concrete	residential
4104	Bushnell Tower	Hartford	79.9	262	27	1969		residential
4104	Cityview Condominiums 2	Philadelphia	79.9	262	27	1981		residential
4106	Lex Apartments	New York City	79.9	262	26	1987		residential
4107	825 5th Avenue	New York City	79.9	262	23	1927		residential
4107	Hubbard 221	Chicago	79.9	262	23	2018	concrete	residential
4109	Bank of America Plaza	Tucson	79.9	262	22	1977		government / office
4110	Palmer House	Chicago	79.9	262	21	1927		hotel
4110	Postum Building	New York City	79.9	262	21	1924	steel	office
4112	386 Park Avenue South	New York City	79.9	262	20	1927	steel	office
4112	Equitable Trust Building	New York City	79.9	262	20	1918		office
4114	BB&T Bank Building	Richmond	79.9	262	19	1913		residential
4115	AutoNation Headquarters	Fort Lauderdale	79.9	262	17	2007		office
4115	One Evertrust Plaza	Jersey City	79.9	262	17	1986		office
4115	State University College of Optometry	New York City	79.9	262	17	1912		education
4118	Earle Cabell Federal Building	Dallas	79.9	262	16	1970		
4119	Hotel Indigo on Orchard Street	New York City	79.9	262	24	2015	steel	hotel / residential
4120	212 5th Avenue	New York City	79.9	262	20	1915		office
4121	121 Seaport Boulevard	Boston	79.8	262	17	2017		office
4122	Soo Line Building	Minneapolis	79.6	261	20	1915	steel	office
4123	Founders Hall	New York City	79.6	261	26	2009		residential / education
4123	Hermitage on Huron	Chicago	79.6	261	26	1985	concrete	residential
4125	Westgate Tower	Austin	79.6	261	25	1967		residential
4126	625 Stanwix Tower	Pittsburgh	79.6	261	24	1967	concrete	residential
4126	ML House	New York City	79.6	261	24	2018	concrete	residential
4128	One Capitol Square	Richmond	79.6	261	23	1964		office
4129	KMOV Gateway Tower	St. Louis	79.6	261	21	1967	concrete	office
4130	Bankers Trust Building	New York City	79.6	261	20	1917		office
4131	480 Park Avenue	New York City	79.6	261	19	1929		residential
4132	315 West 36th Street	New York City	79.6	261	16	1927	steel	office
4132	Verizon Building	New York City	79.6	261	16	1929		telecommunications
4134	Excalibur Tower I	Las Vegas	79.5	261	28	1990		hotel / casino
4134	Excalibur Tower II	Las Vegas	79.5	261	28	1990		hotel / casino
4136	The Standard	New York City	79.5	261	19	2009	composite	hotel
4137	City Hall & Courthouse	St. Paul	79.5	261	18	1932	steel	
4138	SixForty North Wells	Chicago	79.3	260	23	2017	concrete	residential
4139	Esplanade Apartments I	Chicago	79.3	260	28	1956		residential
4139	Esplanade Apartments II	Chicago	79.3	260	28	1956		residential
4141	Island Tower	Gulf Shores	79.3	260	26	2005		residential
4141	Montana Apartments	New York City	79.3	260	26	1986		residential
4141	The Metropolitan	Philadelphia	79.3	260	26	1928		residential
4144	Chatham Towers I	New York City	79.3	260	25	1964		residential
4144	Chatham Towers II	New York City	79.3	260	25	1964		residential
4144	DoubleTree by Hilton Hotel Philadelphia Cente...	Philadelphia	79.3	260	25	1983		hotel
4144	Harper Square Cooperative - North Tower	Chicago	79.3	260	25	1969	concrete	residential

#	Building Name	City	Height (m)	Height (ft)	Floors	Completion	Material	Use
4144	Harper Square Cooperative - South Tower	Chicago	79.3	260	25	1969	concrete	residential
4149	Lincoln Tower	Columbus	79.3	260	24	1967	concrete	residential
4149	Morrill Tower	Columbus	79.3	260	24	1967	concrete	residential
4149	The Ludlow	New York City	79.3	260	24	2007		residential
4152	152 Madison Avenue	New York City	79.3	260	23	1928		office
4152	182 Broadway	New York City	79.3	260	23	2013	concrete	residential / retail
4152	Bromley Condominiums	New York City	79.3	260	23	1986		residential
4152	Hilton Garden Inn Chicago Downtown/Magnificen...	Chicago	79.3	260	23	1999	concrete	hotel
4152	Presbyterian Apartments	Harrisburg	79.3	260	23	1969		residential
4152	The Plaza Condominium at Berkman Plaza and Ma...	Jacksonville	79.3	260	23	2002	concrete	residential
4158	1930 Chestnut Street	Philadelphia	79.3	260	22	1930		residential
4158	Vantage Med Center	Houston	79.3	260	22	2017	composite	residential
4160	52 Vanderbilt Avenue	New York City	79.3	260	21	1914		office
4160	The BreakWater	Milwaukee	79.3	260	21	2009	concrete	residential
4162	Faraday Wood	New York City	79.3	260	20	1975		residential
4162	Pima County Legal Services Building	Tucson	79.3	260	20	1967		government
4162	Stemmons Place	Dallas	79.3	260	20	1983		
4165	24 Commerce Street	Newark	79.3	260	19	1926		office
4165	Allegheny Building	Pittsburgh	79.3	260	19	1906	steel	office / office
4165	Star-Telegram Building	Fort Worth	79.3	260	19	1930		office
4165	Three West Lake Park	Houston	79.3	260	19	1983		office
4169	12 West 27th Street	New York City	79.3	260	18	1913	steel	office
4169	Widener Building	Philadelphia	79.3	260	18	1914		office
4171	CAPTRUST Tower at North Hills	Raleigh	79.3	260	17	2009		office
4171	Mercury Lofts	Jersey City	79.3	260	17	1938		residential
4173	AT&T Building	San Antonio	79.3	260	16	1930		office
4174	Times Square Building	Rochester	79.3	260	14	1930		office
4175	Sunset and Gordon	Los Angeles	79.2	260	23	2015	concrete	residential
4176	Riverview Towers West Tower	San Antonio	79.2	260	20	1982		office
4177	615 South College	Charlotte	79.1	260	19	2017	concrete	office
4178	Bentley Bay Condominium South Tower	Miami Beach	79	259	26	2004		residential
4179	One University Circle	Cleveland	79	259	25	2018	concrete	residential
4180	MEi Miami Beach Ocean Front	Miami Beach	79	259	22	2008	concrete	residential
4181	Post Towers	New York City	79	259	20	1926		residential
4182	Metropolitan Park West	Seattle	79	259	18	1980	steel	office
4183	Merchants Square Building	New York City	79	259	16	1928	steel	office
4184	Water Board Building	Detroit	78.9	259	23	1928	steel	office
4185	561 7th Avenue	New York City	78.9	259	22	1925		office
4186	Brady Sullivan Plaza	Manchester (NH)	78.9	259	20	1973	steel	office
4186	Whitehall Building	New York City	78.9	259	20	1903		residential
4188	Brandywine Building	Wilmington	78.9	259	19	1970		office
4189	330 Hudson	New York City	78.9	259	17	2013		office
4189	Santa Fe Building	Chicago	78.9	259	17	1904	steel	office
4191	One Pacific Tower	Seattle	78.9	259	27	1995		residential
4192	Museum Park Place 1	Chicago	78.9	259	23	2007	concrete	residential
4193	McKay Tower	Grand Rapids	78.9	259	18	1927	steel	office
4194	Daniel J. Terra Building	Philadelphia	78.9	259	17	1912		other / education
4195	899 South Plymouth Court	Chicago	78.9	259	27	1980	concrete	residential
4196	301 7th Avenue	New York City	78.8	258	20	1921		office
4197	4610 Center Boulevard	New York City	78.6	258	25	2014	concrete	residential
4197	Star Tower	New York City	78.6	258	25	2018	concrete	residential
4199	Westin Galleria	Houston	78.6	258	24	1971		hotel
4200	11 Wall Street	New York City	78.6	258	23	1922		office
4200	One Spring Street	New Brunswick	78.6	258	23	2006		residential
4202	141 West 36th Street	New York City	78.6	258	22	1911		office

#	Building Name	City	Height (m)	Height (ft)	Floors	Completed	Material	Use
4202	Trump Tower	New York City	78.6	258	22	1977		residential
4202	Tudor Tower	New York City	78.6	258	22	1927		residential
4202	West Sixth Tempe Tower 1	Tempe	78.6	258	22	2011	concrete	residential
4206	Campbell Center I	Dallas	78.6	258	20	1971		
4206	Campbell Center II	Dallas	78.6	258	20	1973		
4206	City Place Tower Two	Fort Worth	78.6	258	20	1978		
4209	One Parkway	Philadelphia	78.6	258	18	1961		government
4210	Verizon/AT&T Building	Buffalo	78.6	258	16	1914		telecommunications
4211	546 5th Avenue	New York City	78.6	258	22	1990		office
4212	Lake Village East	Chicago	78.6	258	26	1974	concrete	
4213	Kealohilani Tower	Honolulu	78.6	258	25	1970		hotel
4214	Courtyard Los Angeles L.A. LIVE	Los Angeles	78.6	258	23	2014		hotel
4215	1 University Place	New York City	78.6	258	21	1930		residential
4216	Hahnemann University Hospital New College Bui...	Philadelphia	78.6	258	19	-		hospital
4216	Queeny Tower	St. Louis	78.6	258	19	1965		hospital
4218	Broadway Tower	Portland	78.5	258	19	-		office / hotel
4219	Riverfront Towers - Tower 100	Detroit	78.4	257	26	1991	concrete	residential
4220	Cedar Hi Apartments	Minneapolis	78.4	257	25	1970		residential
4221	400 2nd Avenue	New York City	78.3	257	27	1971		residential
4222	Lincoln-Amsterdam House Apartments	New York City	78.3	257	25	1976		residential
4223	JW Marriott Houston	Houston	78.3	257	23	1984		hotel
4224	The Shore	Austin	78.3	257	22	2008		residential
4225	Boulevard Apartments	New York City	78.3	257	21	1988		residential
4225	Fulton Bank Building	Harrisburg	78.3	257	21	1930		office
4225	National Furniture Mart Building	New York City	78.3	257	21	1957		office
4228	2828 North Harwood	Dallas	78.3	257	20	2000		office
4228	One Constitution Plaza	Hartford	78.3	257	20	1963		office
4230	Cathedral Apartments	San Francisco	78.3	257	16	1930	steel	residential
4231	Hyatt Regency Philadelphia at Penn's Landing	Philadelphia	78.3	257	23	2000	concrete	hotel
4232	401 Building	St. Paul	78.1	256	13	2000		office / retail
4233	J.W. Marriott Grand Rapids	Grand Rapids	78.1	256	25	2007	composite	hotel
4234	55 West Wacker	Chicago	78	256	16	1968	concrete	office
4234	Home Life Insurance Building	New York City	78	256	16	1894		office
4236	1410 North State Parkway	Chicago	78	256	26	1981	concrete	residential
4236	Arbor Place Tower	Seattle	78	256	26	1989	concrete	residential
4236	Asbury Tower	Asbury Park	78	256	26	1974		residential
4239	Fulton Houses VI	New York City	78	256	25	1965		residential
4240	The Watermark at Logan Square	Philadelphia	78	256	24	1985		residential
4241	Investment Building	Pittsburgh	78	256	22	1927		office
4241	The Carillon Hotel & Spa South Tower	Miami Beach	78	256	22	2008	concrete	hotel / residential
4243	Park Grove Tower C	Miami	78	256	20	2018	concrete	residential
4244	Arrott Building	Pittsburgh	78	256	18	1902	steel	office
4244	Level Club of the Masonic Order	New York City	78	256	18	1927		residential
4246	Freedom Tower	Miami	78	256	17	1925	steel	office
4247	City Hall East	Los Angeles	78	256	16	1973	steel	government
4248	AMLI 900	Chicago	77.9	256	23	2008	concrete	residential
4249	2101 South Michigan	Chicago	77.8	255	26	1971	concrete	residential
4250	205 West Wacker	Chicago	77.8	255	23	1928		office
4251	Barclay Condominiums	Chicago	77.8	255	20	1929	concrete	residential
4251	Nob Hill Community Apartments	San Francisco	77.8	255	20	1963		residential
4253	3 New York Plaza	New York City	77.8	255	18	1986		office
4254	Dimension	Seattle	77.7	255	26	2017		residential
4255	Second & Wall	Seattle	77.7	255	24	2019		residential
4256	The Martin	Seattle	77.7	255	23	2013	composite	residential
4257	Washington Boulevard Apartments	Detroit	77.7	255	21	1923	steel	residential
4258	Lehman Building	New York City	77.7	255	20	1925		office

#	Building Name	City	Height (m)	Height (ft)	Floors	Completion	Material	Use
4259	Residence Inn by Marriott New York Manhattan...	New York City	77.7	255	19	1903		hotel
4260	Cabrini Medical Tower	Seattle	77.7	255	18	1973	concrete	office
4260	Laidley Tower	Charleston	77.7	255	18	1985		office
4262	Federal Office Building	New York City	77.7	255	17	1935	steel	government
4262	One Place Tower	Tulsa	77.7	255	17	2013	concrete	office
4262	The James New York	New York City	77.7	255	17	2010	concrete	hotel
4265	Brevoort East Apartments	New York City	77.7	255	26	1965		residential
4266	Fifth and Madison	Seattle	77.7	255	24	2008	concrete	residential
4267	Barnes-Jewish Hospital South	St. Louis	77.7	255	18	1971		hospital
4268	Cambridge Manor	Chicago	77.5	254	28	1972	concrete	residential
4269	Two Bridges Houses	New York City	77.4	254	26	1975		residential
4270	Hilton Garden Inn Chicago North Loop	Chicago	77.4	254	25	2015	concrete	hotel
4271	One Theatre Square	Newark	77.4	254	22	2018	concrete	residential / retail
4272	580 8th Avenue	New York City	77.4	254	20	1928		residential
4272	First National Bank Building	Baltimore	77.4	254	20	1924		office
4274	114 Fifth	New York City	77.4	254	18	1909		office
4274	Lakeside Square	Dallas	77.4	254	18	1986		
4276	Entergy Building	Beaumont	77.4	254	17	1982		office
4276	Galleria North I	Dallas	77.4	254	17	1999		office
4278	Ecolab University Center	St. Paul	77.4	254	16	1973		office
4279	411 East 10th Street	New York City	77.4	254	25	1968		residential
4280	Liberty Towers	Tulsa	77.4	254	23	1965		residential
4281	Golden Nugget Lake Charles	Lake Charles	77.4	254	20	2014		hotel / casino
4282	MacLean Center	Chicago	77.4	254	18	1908		education
4283	Commonwealth Promenade I	Chicago	77.1	253	27	1956	steel/concrete	residential
4283	Commonwealth Promenade II	Chicago	77.1	253	27	1956	steel/concrete	residential
4285	Saint Louis Place	St. Louis	77.1	253	20	1983		office
4286	West Ocean Condominiums II	Long Beach	77.1	253	-	2007	concrete	residential
4287	The Westin Jersey City Newport	Jersey City	77.1	253	26	2008		hotel
4288	416-430 Kent Avenue I	New York City	77.1	253	24	2018	concrete	residential
4288	420-430 Kent Avenue II	New York City	77.1	253	24	-		residential
4290	355 Lexington Avenue	New York City	77.1	253	22	1959		office
4291	The Windsor at Forest Hills	New York City	77.1	253	21	2005		residential
4292	The Vendome	Dallas	77.1	253	20	2002		
4293	Citizens Bank Center	Wilmington	77.1	253	18	1965		office
4294	Federal Reserve Bank	Dallas	77.1	253	17	1992		government
4295	660 Newport Center Drive	Newport Beach	77.1	253	16	-		office
4296	6565 MD Anderson Boulevard	Houston	77.1	253	13	2014	concrete	office / hospital
4297	Meridian	Seattle	77.1	253	24	2002	concrete	residential
4298	Boulder Towers	Tulsa	77.1	253	15	1960		office
4299	North Park Tower	New York City	77.1	253	22	2019	concrete	residential
4300	Royal Crest Condominiums	Seattle	77	253	26	1974		residential
4301	Claridge Condominiums	Dallas	77	253	22	-		residential
4302	Encore Condominiums	Nashville	77	253	21	2008	concrete	residential / retail
4302	Key Bank Building	Columbus	77	253	21	1963	concrete	office
4302	World Center Hotel	New York City	77	253	21	2010		hotel / residential
4305	One Mack-Cali Center	Tampa	77	253	19	1981		office
4306	HCR Manor Care	Toledo	77	253	18	1988		office
4307	100 Northern Avenue	Boston	77	253	17	2016		office
4307	Hahnemann University Hospital North Tower	Philadelphia	77	253	17	-		hospital
4309	Rush University Medical Center Hospital Tower	Chicago	77	252	14	2012	composite	hospital
4310	Dakota Place	Fargo	76.8	252	23	2020	concrete	residential / hotel / office
4311	18 East 41st Street	New York City	76.8	252	20	1914		office
4312	40 Rector Street	New York City	76.8	252	18	1920	steel	office
4313	Overtown Transit Village North	Miami	76.8	252	17	2009		office

#	Building Name	City	Height (m)	Height (ft)	Floors	Completion	Material	Use
4314	Jan and Dan Duncan Neurological Research Inst...	Houston	76.8	252	13	2010		office / education
4315	Zion Towers	Newark	76.8	252	28	1969		residential
4316	Atrium One	Cincinnati	76.8	252	20	1981		office
4317	Benedum-Trees Building	Pittsburgh	76.8	252	19	1906	steel	office
4317	The Mayo Hotel	Tulsa	76.8	252	19	1925		hotel
4319	Legacy Tower	Durham	76.8	252	14	1965		office
4320	Hampton Inn / Homewood Suites Chicago Downtow...	Chicago	76.7	252	24	2016	concrete	hotel
4321	Narragansett Apartments	Chicago	76.6	251	22	1929	concrete	residential
4322	Two BriarLake Plaza	Houston	76.5	251	18	2014		office
4323	148 Cadman Plaza West	New York City	76.5	251	27	1966		residential
4324	65-24 162nd Street	New York City	76.5	251	24	1966		residential
4325	Shore Towers Condominium	New York City	76.5	251	23	1989	concrete	residential
4326	QLIC	New York City	76.5	251	22	2015	concrete	residential
4327	Tower280	Rochester	76.5	251	18	2016		residential
4328	The Shore North	Jersey City	76.2	250	28	2008		residential
4329	Harnwell College House	Philadelphia	76.2	250	26	1970		residential
4329	Harrison College House	Philadelphia	76.2	250	26	1969		residential
4329	Rodin College House	Philadelphia	76.2	250	26	1971		residential
4332	Foster Tower	Honolulu	76.2	250	25	1962		residential
4332	Hotel Edison	New York City	76.2	250	25	1931	steel	hotel
4334	90 Broad Street	New York City	76.2	250	24	1931		office
4334	Bay Vista Tower	Seattle	76.2	250	24	1982		residential
4334	Showboat Atlantic City	Atlantic City	76.2	250	24	1987		hotel
4334	The Caledonia	New York City	76.2	250	24	2008	concrete	residential
4334	The Grace on Spring	Los Angeles	76.2	250	24	2018	concrete	residential
4339	The Bentley	New York City	76.2	250	23	1986		residential
4340	Philadelphia Marriott Downtown	Philadelphia	76.2	250	22	1995		hotel
4340	Renaissance Columbus Downtown Hotel	Columbus	76.2	250	22	1961		hotel
4342	Adelphia House	Philadelphia	76.2	250	21	1914		residential
4342	Law and Finance Building	Pittsburgh	76.2	250	21	1928	steel	office
4342	National Tower	New York City	76.2	250	21	1924		office
4342	Peninsula Hotel	New York City	76.2	250	21	1905		hotel
4342	St. John`s on the Lake	Milwaukee	76.2	250	21	2011	concrete	residential
4342	The William Vale	New York City	76.2	250	21	2016	concrete	hotel
4348	Chase Tower	El Paso	76.2	250	20	1962		office
4348	First National Bank Building	Tulsa	76.2	250	20	1950		office
4348	Wisconsin Gas Building	Milwaukee	76.2	250	20	1930	steel	office
4351	111 Pine Street	San Francisco	76.2	250	19	1965		office
4351	Chevy Chase Bank East Tower	Bethesda	76.2	250	19	2001		office
4351	Chevy Chase Bank West Tower	Bethesda	76.2	250	19	2001		office
4351	Grand Park Centre	Detroit	76.2	250	19	1921	steel	residential
4355	1 Pace Plaza	New York City	76.2	250	18	1969		residential / education
4355	Kirby Building	Dallas	76.2	250	18	1913		
4355	One Bayfront Plaza	Miami	76.2	250	18	-		office
4355	Statler Towers	Buffalo	76.2	250	18	1923		
4359	129 West Trade Street	Charlotte	76.2	250	17	1958		office
4359	Fifth Third Center	Toledo	76.2	250	17	1906	steel	office
4361	Kline Biology Tower	New Haven	76.2	250	16	1966		education
4361	Main Seneca Building	Buffalo	76.2	250	16	1915	steel	office
4363	BB&T Square	Charleston	76.2	250	15	1976		office
4363	Desloge Towers	St. Louis	76.2	250	15	1933		hospital
4365	Fritz G. Lanham Federal Building	Fort Worth	76.2	250	14	1968		government
4366	Joseph L. Mailman School of Public Health	New York City	76	249	20	1929		education / hospital
4366	Millennium Center	St. Louis	76	249	20	1963		office
4368	5 Greenspoint Place	Houston	76	249	19	1983	steel	office

#	Building Name	City	Height (m)	Height (ft)	Floors	Completed	Material	Use
368	Bulwer Tower	Seattle	76	249	18	1958		residential
4370	211 North Ervay	Dallas	76	249	18	1958		office
4370	Medical Dental Building	Seattle	76	249	18	1925		office
4372	The Ascot	New York City	75.9	249	26	1984		residential
4373	Tropicana Casino & Resort Atlantic City - Nor...	Atlantic City	75.9	249	19	1919		hotel
4374	1631 Arch Street	Philadelphia	75.9	249	17	1915		office
4374	Baruch College - Newman Vertical Campus	New York City	75.9	249	17	2001		education
4376	The Courtyard Apartments at Riverview	Philadelphia	75.8	249	26	1963		residential
4377	Sheraton Columbus Hotel at Capitol Square	Columbus	75.8	249	21	1984	concrete	hotel
4378	319 East 24th Street	New York City	75.8	249	28	1974		residential
4379	123 East Cermak	Chicago	75.7	248	22	2018	concrete	hotel
4380	The Morrison	New York City	75.6	248	24	1983		residential
4381	Washington Athletic Club	Seattle	75.6	248	22	1930	steel	office / hotel
4382	Seventh Avenue Building	New York City	75.6	248	21	1920		office
4383	Cityplex East Tower	Tulsa	75.6	248	20	1981		hospital
4384	Landmark on the Lake	Milwaukee	75.6	248	28	1991	concrete	residential
4385	Eastgate Tower Hotel	New York City	75.6	248	25	1971		hotel
4386	600 Building	Corpus Christi	75.6	248	21	1962		office
4386	The Regency	Fort Lee	75.6	248	21	1976		residential
4386	Westin River North	Chicago	75.6	248	21	1987		hotel
4389	Museum Tower	Houston	75.6	248	19	2002		residential
4390	The 420 Building	Evansville	75.6	248	18	1970		office
4391	Aetna Corporate Headquarters Building	Hartford	75.6	248	8	1931		office
4392	The Vermont East Tower	Los Angeles	75.3	247	22	2014	concrete	residential
4393	One Independence Place	Philadelphia	75.3	247	25	1981		residential
4394	Avalon on the Sound	New Rochelle	75.3	247	24	2001	concrete	residential
4395	City Place Tower One	Fort Worth	75.3	247	19	1976		
4396	One Marina Park Drive	Boston	75.3	247	18	2010		office
4397	1359 Broadway	New York City	75.3	247	20	1925		office
4398	Empire Building	Birmingham (AL)	75.3	247	16	1909		office
4399	citizenM Hotel	New York City	75.1	246	19	2018	concrete	hotel
4400	The Vogue	New York City	75	246	24	1986		residential
4401	L'Isola	New York City	75	246	23	1987		residential
4401	Plaza Tower at Kleman Plaza	Tallahassee	75	246	23	2009	concrete	residential
4403	5000 Montrose Boulevard	Houston	75	246	22	1981	concrete	residential
4403	The Rittenhouse Plaza	Philadelphia	75	246	22	1925		residential
4405	Hotel EMC2	Chicago	75	246	21	2017	concrete	hotel
4406	Nissen Building	Winston-Salem	75	246	20	1927	steel	residential
4407	Market Square Plaza	Harrisburg	75	246	18	2005	steel	office
4408	United States Federal Courthouse	Miami	75	246	14	2005		government
4409	Bayou Bend Towers	Houston	75	246	22	1981		residential
4409	Rhodes Haverty Building	Atlanta	75	246	22	1929		hotel
4411	Hartford Trust Building	Hartford	75	246	17	1921		office
4412	5151 Broadway	Tucson	75	246	16	1975		office
4413	Wyndham Grand Pittsburgh Downtown Hotel	Pittsburgh	74.8	245	22	1959		hotel
4414	Radisson Riverfront St. Paul	St. Paul	74.7	245	23	1966		hotel
4415	Crowne Plaza Detroit	Detroit	74.7	245	25	1965	concrete	hotel
4415	Two Independence Place	Philadelphia	74.7	245	25	1986		residential
4417	Gerard Towers	New York City	74.7	245	24	1965		residential
4418	161 William Street	New York City	74.7	245	22	1952		office
4419	Seven Riverway	Houston	74.7	245	21	2007		
4420	322 8th Avenue	New York City	74.7	245	20	1925		office
4421	Anderson Clayton Building	Houston	74.7	245	16	1924		
4422	Ferry Building	San Francisco	74.7	245	12	1898	steel	office / retail

#	Building Name	City	Height (m)	Height (ft)	Floors	Completed	Material	Use
4423	Bayview	San Francisco	74.3	244	23	2017		residential
4424	The Lane	New York City	74.5	244	21	2017		residential
4425	The Park Square	Houston	74.4	244	22	1982		residential
4426	100 Pier 4	Boston	74.4	244	21	2014	steel	residential
4427	80 Central Park West	New York City	74.4	244	24	1967	steel	residential
4427	8th & Spring	Los Angeles	74.4	244	24	2018	concrete	residential
4429	210 Central Park South	New York City	74.4	244	23	1969		residential
4429	The Presidential	New York City	74.4	244	23	2003		residential
4431	InterContinental Houston Medical Center	Houston	74.4	244	21	2019	concrete	hotel
4432	100 Front Street	Worcester	74.4	244	20	1971	steel	office
4432	Hartford Plaza North	Chicago	74.4	244	20	1961	concrete	office
4434	111 Founders Plaza	East Hartford	74.4	244	19	1972		office
4435	The Miles and Shirley Fiterman Hall	New York City	74.4	244	15	2012		education
4436	Artisan Lofts	New York City	74.4	244	17	1931		residential
4437	The Lofts at 1835 Arch Street	Philadelphia	74.3	244	18	1925	concrete	residential
4438	Hyatt Centric Hotel	New York City	74.3	244	22	2019	concrete	hotel
4439	Bank of Montreal Building	New York City	74.1	243	18	1955		office
4440	Century Link Tower B	St. Paul	74.1	243	16	1968		office
4440	Century Link Tower C	St. Paul	74.1	243	16	1976		office
4442	Liberty House	New York City	74.1	243	27	1986		residential
4443	The Westport	New York City	74.1	243	25	2003		residential
4444	Reverchon Plaza	Dallas	74.1	243	18	1985		
4445	3050 Post Oak Blvd.	Houston	74.1	243	17	1980		
4445	Howell Building	Houston	74.1	243	17	1981		
4447	Metro	New York City	74.1	243	25	1980		residential
4448	50 Broad Street	New York City	74.1	243	20	1915		office
4449	Tower at 801	Seattle	74	243	25	1972		residential
4450	Bentley Bay Condominium North Tower	Miami Beach	74	243	24	2005		residential
4451	SoNo East Tower	Chicago	74	243	22	2012	concrete	residential
4451	The Peregrine	New York City	74	243	22	1983		residential
4453	Hilton Anchorage Hotel - East Tower	Anchorage	74	243	21	1971		hotel
4453	U.N. Park Condominiums	New York City	74	243	21	1982		residential
4455	20 Stanwix Street	Pittsburgh	74	243	20	1982		office
4456	Rio Ipanema Tower	Las Vegas	73.9	242	20	1990	concrete	hotel / casino
4457	930 Poydras Residential Tower	New Orleans	73.8	242	21	2010	concrete	residential
4458	370 7th Avenue	New York City	73.8	242	17	1920		office / retail
4459	Millennium Centre North Tower	Irving	73.8	242	22	1983		
4459	The Tower at Carnegie Abbey	Portsmouth (RI)	73.8	242	22	2009	concrete	residential
4461	Fort Shelby Residences	Detroit	73.8	242	21	1927		residential
4462	Capitol Tower	Austin	73.8	242	20	1986		office
4462	Lefcourt Madison Building	New York City	73.8	242	20	1925		office / retail
4462	One Lefrak City Plaza	New York City	73.8	242	20	1970		office
4465	North Dakota State Capitol	Bismarck	73.8	242	19	1934	steel	government
4466	1233 Park Towers	Houston	73.8	242	18	1972		
4466	1333 Park Towers	Houston	73.8	242	18	1972		
4468	100 5th Avenue	New York City	73.8	242	16	1907	steel	office
4468	620 Newport Center Drive	Newport Beach	73.8	242	16	-		office
4470	280 Plaza	Columbus	73.8	242	18	1982		office
4471	Oglesby Towers	Chicago	73.6	242	25	1963	concrete	residential
4472	Windsor Suites	Philadelphia	73.5	241	24	1963	concrete	hotel
4473	The Residences at Christina Landing	Wilmington	73.5	241	22	2005		residential
4474	237 Duffield Street	New York City	73.5	241	21	2017	concrete	residential
4474	Claremont Condominiums	New York City	73.5	241	21	1988		residential
4476	Homewood Suites Hotel Chicago Downtown	Chicago	73.5	241	20	1999	concrete	hotel
4476	Radisson Plaza Warwick Hotel	Philadelphia	73.5	241	20	1925		hotel
4476	The Leland	Detroit	73.5	241	20	1927	steel	hotel
4479	FHL Bank Building	Pittsburgh	73.5	241	18	1958		office

#	Building Name	City	Height (m)	Height (ft)	Floors	Completion	Material	Use
4480	Pitt and Yesler Tower	Seattle	73.9	242	17	2009	concrete	office
4480	Wake County Public Safety Center	Raleigh	73.5	241	17	1991		government
4482	Weill Greenberg Center	New York City	73.5	241	15	2007		hospital
4483	Court Square Place	New York City	73.5	241	16	2006	steel	office
4484	4 Park Avenue	New York City	73.5	241	20	1913		residential
4485	Madison Tower	Seattle	73.2	240	24	2006		residential / hotel
4486	880 5th Avenue	New York City	73.2	240	29	1949		residential
4487	West Pierre	New York City	73.2	240	24	1928		residential
4488	New York Marriott at the Brooklyn Bridge Expansio...	New York City	73.2	240	23	2006		hotel
4488	UTC Residential Tower	San Diego	73.2	240	23	2019	concrete	residential
4490	Industrial Apartments	Detroit	73.2	240	22	1928	steel	residential
4490	The Gotham	Jersey City	73.2	240	22	2000		residential
4492	5000 South Cornell Avenue	Chicago	73.2	240	21	1930		residential
4492	Avalara Hawk Tower	Seattle	73.2	240	21	2017		office
4492	Chase Center	Houston	73.2	240	21	1982		office
4492	Gramercy Green	New York City	73.2	240	21	2007	concrete	residential
4492	Hilton Hartford Hotel	Hartford	73.2	240	21	1975		hotel
4497	Bank of the James Building	Lynchburg	73.2	240	20	1972		office
4497	Edson Hotel	Beaumont	73.2	240	20	1928		hotel
4497	Metropoint Tower	Saint Louis Park	73.2	240	20	1975	concrete	office
4500	Kales Building	Detroit	73.2	240	18	1915	steel	residential
4501	Lake View Building	Chicago	73.2	240	17	1912	steel	office
4502	Orpheum Tower	Omaha	73.2	240	16	1910		residential
4503	San Jacinto Tower	Beaumont	73.2	240	15	1913		
4504	Luma	Seattle	73.1	240	24	2016		residential
4505	Cristalla	Seattle	73	240	23	2005	concrete	residential
4505	Lagoon Tower	Honolulu	73	240	23	1967		hotel
4507	Modera Central	Orlando	73	240	22	2018	concrete	residential / retail
4508	King County Correctional Facility	Seattle	73	240	17	1986		government
4509	Two Fifty West 81st	New York City	72.9	239	18	2019	concrete	residential
4510	Hilton Garden Inn New York/Chelsea	New York City	72.9	239	23	2008	concrete	hotel
4511	660 Madison Avenue	New York City	72.9	239	21	1958		office
4512	136 East 57th Street	New York City	72.9	239	20	1931		office
4513	Plaza Hotel	El Paso	72.9	239	19	1930	concrete	hotel
4514	Allen County Courthouse	Fort Wayne	72.9	239	3	1902		government
4515	Cooper Square Hotel	New York City	72.8	239	23	2008		hotel
4516	264 West 40th Street	New York City	72.8	239	20	1928		office
4517	John Jay College of Criminal Justice Expansio...	New York City	72.8	239	14	2010		education
4518	1830 Rittenhouse Square	Philadelphia	72.8	239	18	1912	steel	residential
4519	Auditorium Building	Chicago	72.6	238	17	1889	masonry	education / other
4520	Elliott Chelsea	New York City	72.5	238	22	2011	concrete	residential
4521	Hemisphere House	New York City	72.5	238	20	1963		residential
4522	San Francisco Planning, Building and Public W...	San Francisco	72.5	238	16	2020	composite	office
4523	One South Market	San Jose	72.5	238	23	2015		residential
4524	Millennium Tower	Houston	72.5	238	21	1982		office
4525	The Brompton	New York City	72.5	238	20	2009	concrete	residential
4526	The Bank Center	Pittsburgh	72.5	238	16	1903	steel	office
4527	New York State Insurance Fund Building	New York City	72.5	238	15	1955		office
4528	Cedar River Tower	Cedar Rapids	72.3	237	25	1974		residential
4528	Wyndham Garden Hotel - Times Square South	New York City	72.3	237	25	2008		hotel
4530	40 Central Park South	New York City	72.3	237	23	1941		residential
4531	NorthPoint TWENTY 20	Cambridge	72.3	237	20	2015		residential
4532	Washington Building	Tacoma	72.3	237	17	1925	steel	office
4533	Manhattan Promenade	New York City	72.2	237	22	1998		residential

#	Building Name	City	Height (m)	Height (ft)	Floors	Completion	Material	Use
4534	Institute Tower	Chicago	72.2	237	15	1916	steel	office
4535	Union Trust Building	Pittsburgh	72.2	237	14	2009		office
4536	Blue Cross & Blue Shield of Rhode Island Head...	Providence	72.2	237	14	2009		office
4537	Marriott Winston Plaza Hotel	Winston-Salem	72.2	237	19	1984		hotel
4538	One Rotary Center	Evanston	72.2	237	18	1977	steel	office
4539	Hampton Inn North Loop/Michigan Avenue	Chicago	72.1	237	17	1928	steel	office
4540	Museum Park Tower II	Chicago	72	236	20	2009	concrete	residential
4541	Park Evanston Apartments	Evanston	72	236	24	1997	concrete	residential
4542	The Exhibit	New York City	72	236	23	2018	concrete	residential
4543	The Murray Hill	New York City	72	236	22	1980		residential
4544	1900 Rittenhouse Square	Philadelphia	72	236	19	1926	steel	residential
4545	Regions Bank Building	Mobile	72	236	18	1929		office
4546	1800 Ninth Avenue	Seattle	72	236	16	1990	steel	office
4547	AT&T Building	Charleston	72	236	11	-		
4548	816 Congress	Austin	71.9	236	20	1984		office
4549	1115 First Avenue	New York City	71.9	236	19	2005		residential
4550	The Carnegie	Fort Worth	71.9	236	16	2008		
4550	Watts Tower	Birmingham (AL)	71.9	236	16	1928		residential
4552	626 Flatbush	New York City	71.9	236	23	2016	concrete	residential
4553	Crossing 23rd	New York City	71.9	236	21	2005		residential
4554	Vitre	New York City	71.8	236	22	2018	concrete	residential
4555	Fairfield Inn & Suites by Marriott	New York City	71.6	235	25	2017	concrete	hotel
4556	Aspen Heights	Austin	71.6	235	22	2016	concrete	residential
4557	Waterplace I	Providence	71.6	235	19	2008		residential
4558	Belfer Hall	New York City	71.6	235	18	1969		education
4559	Jefferson Tower	Birmingham (AL)	71.6	235	16	1940		hospital
4560	Courtyard Philadelphia Downtown	Philadelphia	71.6	235	15	1926		office
4561	Trevor Day School	New York City	71.6	235	12	2012	steel	education
4562	279 Central Park West	New York City	71.6	235	23	1988		residential
4563	330 West 56th Street	New York City	71.6	235	23	1974		residential
4563	Inspir Carnegie Hill	New York City	71.6	235	23	2019	concrete	residential
4565	45 Park Avenue	New York City	71.6	235	21	2003		residential
4566	The Grand View	Tampa	71.6	235	20	2003		residential
4567	Residences at New City	Chicago	71.6	235	19	2015	concrete	residential
4568	270 West 39th Street	New York City	71.3	234	20	1926	steel	office
4568	Dallas Grand Hotel	Dallas	71.3	234	20	1956		hotel
4570	Fargo Block 9	Fargo	71.3	234	18	2020	concrete	residential / hotel / office
4570	San Francisco Federal Building	San Francisco	71.3	234	18	2007	concrete	office
4572	Oncor Building	Fort Worth	71.3	234	16	1952		office
4573	Golden Nugget Carson Tower	Las Vegas	71.3	234	22	1972		hotel
4574	Two Court Square	New York City	71.3	234	15	2007	steel	office
4575	Crown Tower	New Haven	71	233	22	1967		residential
4576	32 Broadway	New York City	71	233	19	1898		office
4577	Port City Plaza One	Corpus Christi	71	233	18	1963		office
4578	Avenue of the Arts Building	Philadelphia	71	233	17	1898	steel	residential / retail
4578	Tacoma Municipal Building	Tacoma	71	233	17	1931	concrete	
4580	Center Pointe	Greensboro	71	233	16	1967		residential
4581	Fulton Houses II	New York City	71	233	25	1965		residential
4581	Fulton Houses IX	New York City	71	233	25	1965		residential
4583	225 Rector Place	New York City	71	233	23	1986		residential
4584	The Nevins	New York City	71	233	21	2018	concrete	residential
4585	Eighty Seven Park	Miami Beach	71	233	18	2019	concrete	residential
4585	Jefferson Standard Building	Greensboro	71	233	18	1923		office
4587	The Grandview	Philadelphia	71	233	16	1928	concrete	residential
4588	860 Fifth Avenue	New York City	70.7	232	21	1950		residential
4588	The Anthem	New York City	70.7	232	21	2003	concrete	residential
4590	241 Fifth Avenue	New York City	70.7	232	20	2013	concrete	residential

#	Building Name	City	Height (m)	Height (ft)	Floors	Completion	Material	Use
4590	Kayser Building	El Paso	70.7	232	20	1983		office
4590	The Ardsley	New York City	70.7	232	20	1931		residential
4593	Administration & Conference Tower	Denton	70.7	232	17	1975		education
4594	One Campus Martius	Detroit	70.7	232	16	2003	steel	office
4595	1312-1314 Chestnut Street	Philadelphia	70.7	232	15	1924	steel	office
4596	Miami-Dade County Children's Courthouse	Miami	70.7	232	14	2015		government / office
4597	Park Plaza Condominiums	Philadelphia	70.7	232	23	1963		residential
4598	One Park Avenue	New York City	70.7	232	18	1925		office
4599	Key Bank Tower	Tacoma	70.7	232	17	1911		office
4599	Tower at the Beacon	Jersey City	70.7	232	17	1930		residential
4601	The John and Frances Angelos Law Center	Baltimore	70.5	231	12	2013	concrete	education
4602	Gables Uptown Tower	Dallas	70.4	231	22	1986		residential
4602	Number 5 Condominiums	New York City	70.4	231	22	2008		residential
4604	Clay - Jones Apartments	San Francisco	70.4	231	20	1930	steel	residential
4605	Beaver Tower	New York City	70.4	231	18	1910		residential
4606	1111 Rusk Building	Houston	70.4	231	16	1915		
4606	823 Congress	Austin	70.4	231	16	1971		office
4606	Austin Centre/Omni Hotel	Austin	70.4	231	16	1986		hotel
4609	65-25 160th Street	New York City	70.4	231	24	1966		residential
4610	160 East 22nd Street	New York City	70.4	231	21	2014	concrete	residential
4610	40 East Oak	Chicago	70.4	231	21	1929		residential
4612	Le Meridian Hotel Denver Downtown	Denver	70.4	231	20	2017	concrete	hotel
4612	The Rittenhouse Savoy	Philadelphia	70.4	231	20	1951		residential
4614	Union County Courthouse Annex	Elizabeth	70.4	231	18	1931		government
4615	Tribeca Green	New York City	70.1	230	24	2005	concrete	residential
4616	Chinese Embassy Residence Tower	New York City	70.1	230	22	2002		residential
4616	Hampton Inn Expansion	New York City	70.1	230	22	2017		hotel
4616	The Tropicana - Paradise Tower	Las Vegas	70.1	230	22	1979		hotel / casino
4619	Carnegie House	New York City	70.1	230	21	1963		residential
4619	Novel Stonewall Station	Charlotte	70.1	230	21	2018	concrete	residential
4619	Platform at Union Station	Denver	70.1	230	21	2015		residential
4619	The Tropicana - Island Tower	Las Vegas	70.1	230	21	1986		hotel / casino
4623	Green Central Building	New York City	70.1	230	20	1927		residential
4624	930 5th Avenue	New York City	70.1	230	19	1940		residential
4624	Sun Oil Company Building	Philadelphia	70.1	230	19	1929		office
4626	101 Central Park West	New York City	70.1	230	18	1930		residential
4626	120 Riverside Boulevard at Trump Place	New York City	70.1	230	18	2004	concrete	residential
4626	Michigan Central Station	Detroit	70.1	230	18	1913	steel	office
4629	Buncombe County Courthouse	Asheville	70.1	230	17	1928	steel	government
4629	Jackson County Tower Building	Jackson	70.1	230	17	1929		office
4629	One Financial Plaza	Springfield (MA)	70.1	230	17	1982		office
4629	Tacoma Financial Center	Tacoma	70.1	230	17	1983	concrete	office
4633	834 5th Avenue	New York City	70.1	230	16	1931		residential
4634	WSFS Bank Center	Wilmington	70.1	230	15	2006		office
4635	Liberty Plaza	Winston-Salem	70.1	230	14	1973		office
4636	Newmark Tower	Seattle	70	230	24	1991		residential
4637	Roosevelt Hotel	Seattle	70	230	20	1929		hotel
4638	Jackson Towers	Chicago	70	230	19	1925		residential
4639	Mentor Building	Chicago	70	230	17	1906		residential
4639	Williams Center Tower I	Tulsa	70	230	17	1982		office
4641	61 Saint Joseph Street	Mobile	70	230	16	1947		office
4642	Vagelos Education Center	New York City	70	230	14	2016	concrete	education
4643	Toomey Abbott Towers	Syracuse	69.8	229	24	1968		residential
4644	740 River Drive	St. Paul	69.8	229	22	1961		residential
4645	Chase Center	Charleston	69.8	229	18	1969		office
4646	160 Broadway	New York City	69.8	229	16	1908		office
4647	Electric Building	Fort Worth	69.8	229	15	1929		office

#	Building Name	City	Height (m)	Height (ft)	Floors	Completion Year	Material	Use
4647	Centennial Insurance Plaza	Harrisburg	69.8	229	14	2003		education
4649	Mitchell Basic Sciences Research Building	Houston	69.8	229	14	2003		education
4650	Silvery Tower 1	San Jose	69.5	228	24	2019	concrete	residential
4650	Silvery Tower 2	San Jose	69.5	228	24	2019	concrete	residential
4652	Cyan on Peachtree	Atlanta	69.5	228	23	2015	concrete	residential
4652	The Bernardine	Syracuse	69.5	228	23	1973		residential
4654	Cambria Suites Hotel	New York City	69.5	228	22	2009	concrete	hotel
4655	Affinia 50	New York City	69.5	228	21	1964		residential
4656	Caesars Atlantic City Ocean Tower	Atlantic City	69.5	228	19	1966		hotel / casino
4657	The Grand	Bethesda	69.5	228	18	2000		residential
4657	Underwood Building	New York City	69.5	228	18	1912	steel	office
4659	10 Rockefeller Plaza	New York City	69.5	228	17	1940	steel	office
4660	One Johnson & Johnson Plaza	New Brunswick	69.5	228	16	1982		office
4661	Tabco Towers	Towson	69.5	228	22	1974		residential
4661	The Enclave at 1550	San Antonio	69.5	228	22	1996		
4663	275 Central Park West	New York City	69.5	228	19	1931		residential
4664	Bank of America Building	New York City	69.5	228	17	1938	steel	office
4665	Merchants Bank Building	St. Paul	69.3	227	16	1915	steel	office
4666	Hilton - St. Louis at the Ballpark West Tower	St. Louis	69.2	227	22	1981		hotel
4667	241 Central Park West	New York City	69.2	227	19	1931		residential
4667	The Clare	New York City	69.2	227	19	2017	concrete	residential
4669	William P. Clements Jr. State Office Building	Austin	69.2	227	15	1986		government
4670	Showboat Mardis Gras Tower	Atlantic City	69	226	19	2003		hotel
4671	Skye at Belltown	Seattle	69	226	18	1952		residential
4672	Monroe Building	Chicago	69	226	16	1912	steel	office / Museum
4672	Pioneer Building	St. Paul	69	226	16	1889		residential
4674	Commodore Perry Hotel	Toledo	68.9	226	19	1927		residential
4675	The Ansonia	New York City	68.9	226	17	1903		residential
4676	Gimbels Administration Building	New York City	68.9	226	16	1912		office
4677	Fifth Street Center	St. Paul	68.9	226	14	1969		office
4678	Hudson Harbor	Edgewater	68.9	226	22	1971		residential
4678	Taft Hotel	New York City	68.9	226	22	1926		hotel
4680	24 Central Park South	New York City	68.9	226	21	1961		residential
4680	Nolan C. Stark Hall	Denton	68.9	226	21	1965		residential
4682	Computer Associates Tower	Irving	68.9	226	20	1988		
4683	Fifth Third Bank Building	Evansville	68.9	226	16	1981		office
4684	JL Tower	Anchorage	68.9	226	14	2008		office
4685	Methodist Hospital Research Institute	Houston	68.9	226	12	2009		hospital
4686	52 Park Avenue	New York City	68.8	226	21	2001		residential
4687	Capitol Lofts	Miami	68.6	225	16	1926		office
4688	Janeway Clinical Sciences Tower	Winston-Salem	68.6	225	12	1989		education
4689	Sheraton Manhattan City Squire Hotel	New York City	68.6	225	22	1961		hotel
4690	1080 5th Avenue	New York City	68.6	225	21	1961		residential
4690	John F. Kennedy Towers	Troy	68.6	225	21	1966		residential
4690	The Pierpont	New York City	68.6	225	21	1984		residential
4693	315 on A	Boston	68.6	225	20	2014	concrete	residential
4693	900 5th Avenue	New York City	68.6	225	20	1958		residential
4695	South Pierre	New York City	68.6	225	19	1925		residential
4696	778 Park Avenue	New York City	68.6	225	18	1931		residential
4697	World Trade Center West	Boston	68.6	225	17	2002		office
4698	The Avant	Buffalo	68.6	225	16	1971		hotel / residential / office
4699	Robert Lee Moore Hall	Austin	68.6	225	14	1974		residential
4700	Sansom Place East	Philadelphia	68.5	225	23	1970		residential
4701	Cudahv Tower	Milwaukee	68.4	224	16	1928	steel	residential / office

#	Building Name	City	Height (m)	Height (ft)	Floors	Completion	Material	Use
4702	Barnett National Bank Building	Jacksonville	68.3	224	18	1926	steel	office
4703	The Carter	Houston	68.3	224	20	2017		residential
4704	Hampton Inn & Suites Downtown Dallas	Dallas	68.3	224	18	2016		hotel
4705	Wells Fargo Bank Tower	Austin	68.3	224	17	1981		office
4706	AEP Texas Tower	Corpus Christi	68.3	224	16	1986		office
4706	Tower II	Corpus Christi	68.3	224	16	1988		residential
4708	505 Park Avenue	New York City	68.3	224	22	1949		office
4709	Manhattan Building	Chicago	68.3	224	16	1891	steel	residential
4710	Chatham Green	New York City	68	223	21	1961		residential
4710	Washington Park Towers	Seattle	68	223	21	1969		residential
4712	55 Central Park West	New York City	68	223	19	1930		residential
4712	Foley Square Apartments	New York City	68	223	19	2003		residential
4714	Blanchard Plaza	Seattle	68	223	15	1983		office
4715	Lawrinson Hall	Syracuse	68	223	22	1965		residential
4716	Island Hotel	Newport Beach	68	223	20	1986		hotel
4717	Gables Park Tower	Austin	68	223	18	2014		residential
4718	Neuhaus Tower	McAllen	68	223	17	1980	concrete	office
4719	Commonwealth Building	Portland	68	223	14	1948		office
4720	Vantage Oak Park	Oak Park	67.8	223	21	2016	concrete	residential
4721	Tropicana Casino & Resort Atlantic City - Sou...	Atlantic City	67.7	222	22	1989		hotel
4722	One Queens Plaza	New York City	67.7	222	20	2019	concrete	residential
4723	The Franklin Residences	Philadelphia	67.7	222	18	1925		residential
4724	Two Westlake Park	Houston	67.7	222	17	1982		office
4725	Inter-Continental Hotel-Houston	Houston	67.7	222	23	2002		hotel
4726	Westin Oaks	Houston	67.7	222	21	1971		hotel
4727	University Club	Chicago	67.7	222	14	1909	steel	other / office
4728	Gotham Town House	New York City	67.5	221	21	1959		residential
4729	Renelle on the River	Chicago	67.4	221	18	2019	concrete	residential
4730	Eastbridge Landing Apartments	New York City	67.4	221	22	1999		residential
4731	Capitol Bank Plaza	Raleigh	67.4	221	15	1964		office
4732	Harrah's Las Vegas - Valley Tower	Las Vegas	67.4	221	23	1983	concrete	hotel / casino
4733	Blu Residences	San Francisco	67.4	221	21	2009		residential
4734	The Emerson	Oak Park	67.4	221	20	2018	concrete	residential
4735	Empire House	New York City	67.4	221	19	1961		residential
4735	Price Tower Arts Center	Bartlesville	67.4	221	19	1956	concrete	residential / hotel / office
4737	Terrence Tower	Rochester	67.4	221	17	1958		hospital
4738	Berkeley House Apartments	New York City	67.4	221	21	1942		residential
4739	Pacific Tower	Seattle	67.1	220	16	1933		office
4740	818 Stewart	Seattle	67.1	220	14	2008		office
4741	Hampshire House	Fort Lee	67.1	220	22	1972		residential
4741	Mediterranean Tower North	Fort Lee	67.1	220	22	1967		residential
4741	Mediterranean Tower South	Fort Lee	67.1	220	22	1967		residential
4744	Holland House	New York City	67.1	220	20	1927		residential
4745	BB&T Building	Asheville	67.1	220	18	1965		office
4745	Caltex House	Irving	67.1	220	18	1982		
4745	City Place II	Hartford	67.1	220	18	1989		office
4745	The Providence Biltmore	Providence	67.1	220	18	1922		hotel
4749	Walker Center	Salt Lake City	67.1	220	16	1912		office
4750	Poff Federal Building	Roanoke	67.1	220	14	1976		government
4751	Wilford Hall Medical Center	San Antonio	67.1	220	10	1942		hospital
4752	New York State Capitol	Albany	67.1	220	5	1899		government
4753	Lafayette Pavillion Apartments	Detroit	67	220	22	1958		residential
4753	The Benjamin Seaport Residences	Boston	67	220	22	2017	composite	residential / retail
4753	VIA	Boston	67	220	22	2017	composite	residential / retail
4756	88 Leonard Street	New York City	67	220	21	2007		residential
4757	One Steuart Lane	San Francisco	67	220	20	2021		residential
4758	GrandMarc Residence Hall	Boston	67	220	17	2015		residential

#	Building Name	City	Height (m)	Height (ft)	Floors	Completion	Material	Use
758	Tower Building	Seattle	67	220	17	1930	steel	office
4760	Capitol Records Building	Los Angeles	67	220	13	1956	steel	office
4761	135 East 79th Street	New York City	66.9	220	19	2013	concrete	residential
4762	Dwight Building	Chicago	66.8	219	16	2008	concrete	residential
4763	East River Tower	New York City	66.8	219	20	2009	steel	residential
4764	Aloft Long Island City - Manhattan View	New York City	66.8	219	18	2016	concrete	hotel
4765	Crowne Plaza Austin Hotel	Austin	66.8	219	17	1985		hotel
4766	Hyde Park Tower Apartments	Chicago	66.5	218	22	1990	concrete	residential
4767	Two River Place	Chicago	66.5	218	17	2004	concrete	residential
4768	38 Sixth Avenue	New York City	66.5	218	23	2017	concrete	residential
4769	Sheraton Denver Downtown Hotel	Denver	66.5	218	22	1960	concrete	hotel
4770	Promontory Apartments	Chicago	66.5	218	21	1949	concrete	residential
4770	Vassar Square Condominiums	Ventnor City	66.5	218	21	1969	concrete	residential
4772	DoubleTree by Hilton Hotel & Suites Pittsburgh...	Pittsburgh	66.5	218	20	1951		hotel
4772	Doubletree Hotel-Houston Downtown	Houston	66.5	218	20	1980		hotel
4774	Temple Building	Rochester	66.5	218	14	1925		retail / office / residential
4775	Crystal Plaza II	Arlington	66.4	218	20	2009	concrete	residential
4776	295 Central Park West	New York City	66.4	218	19	1941		residential
4777	Harborview Building	Seattle	66.4	218	15	1931	steel	hospital
4778	155 Washington Street	Newark	66.2	217	18	1930		
4779	170 Amsterdam Avenue	New York City	66.2	217	20	2014	concrete	residential
4780	The Girard	Philadelphia	66.2	217	23	2018	steel	residential / retail
4781	401 1st Avenue	New York City	66.2	217	22	1971		residential
4782	Hilton Palacio del Rio	San Antonio	66.1	217	20	1968	concrete	hotel
4783	56 West 45th Street	New York City	66.1	217	17	1913		office
4784	Alabama Power Building	Birmingham (AL)	66.1	217	16	1925		office
4785	Troy Boston	Boston	66	217	19	2015	composite	residential
4786	250 Church Street	New York City	66	217	17	1948		office
4787	Nord Haus	Minneapolis	65.9	216	20	2018	concrete	residential
4788	160 Massachusetts Avenue	Boston	65.9	216	16	2014	steel	residential / education
4789	Park Lafayette North Tower	Milwaukee	65.8	216	20	2009	concrete	residential
4789	Park Lafayette South Tower	Milwaukee	65.8	216	20	2009	concrete	residential
4791	Brogan Building	New York City	65.8	216	16	1909		office
4792	72 Wall Street	New York City	65.8	216	15	1926		office
4792	Pointe 400	St. Louis	65.8	216	15	1967	concrete	residential
4794	Providence County Courthouse	Providence	65.8	216	7	1933		government
4795	Bassett Tower	El Paso	65.8	216	15	1930		office
4796	Old Colony Building	Chicago	65.5	215	17	1894	steel	residential
4797	Crossroads Building	Rochester	65.5	215	15	1969		office
4798	The Post Office	Chicago	65.5	215	14	1932	steel	abandoned
4799	University Center	Chicago	65.5	215	19	2004	concrete	residential
4800	Faena House	Miami Beach	65.5	215	18	2016	concrete	residential
4801	Clark Building	Bethesda	65.5	215	16	1984		office / retail
4802	Bacardi Global Headquarters	Coral Gables	65.5	215	15	2010		office
4802	Thompson Building	Tulsa	65.5	215	15	1929		office
4804	Jones Hall	Jersey City	65.3	214	14	1939	steel	residential
4805	Bayview Towers	Stamford	65.2	214	21	1973		residential
4806	Anchorage Marriott Downtown	Anchorage	65.2	214	20	2000		hotel
4806	Lincoln Common A1	Chicago	65.2	214	20	2019	concrete	residential
4806	Lincoln Common A2	Chicago	65.2	214	20	2019	concrete	residential
4809	Westin Hotel	Austin	65.2	214	19	2015		hotel
4810	USF Health Morsani College of Medicine & Hear...	Tampa	65.2	214	15	-		education
4811	Hercules Plaza	Wilmington	65.2	214	14	1983		office
4812	Pat and Pete Schenkel Tower	Dallas	65.2	214	12	-		hospital
4813	2850 North Sheridan Road	Chicago	65.2	214	18	2017	concrete	residential

7013	2330 North Sheridan Road	Chicago	53.2	175	17	1932	concrete	residential
#4814	Building Name Home Box Office Headquarters	City New York City	Height (m) 65.2	Height (ft) 214	Floors 17	Completion 1932	Material	Use office
4815	Lafayette Towers Apartments East	Detroit	65	213	22	1963		residential
4815	Lafayette Towers Apartments West	Detroit	65	213	22	1963		residential
4817	Buffalo General Hospital Building A	Buffalo	65	213	16	1986	steel	hospital
4818	Charter Square	Raleigh	65	213	11	2015		office
4819	22 Riverside Drive	New York City	64.9	213	19	1932		residential
4819	One Century Tower	New Haven	64.9	213	19	1990		office
4821	The Point at Las Colinas	Irving	64.9	213	18	-		office
4822	Highgrove	Stamford	64.9	213	17	2011		residential
4822	Waterplace II	Providence	64.9	213	17	2008		residential
4822	Woddall Rogers Tower	Dallas	64.9	213	17	1985		
4825	Turks Head Building	Providence	64.9	213	16	1913		office
4826	Capitol Center	Austin	64.9	213	15	1984		office
4826	One International Center	San Antonio	64.9	213	15	1985		
4828	Eastman School of Music Student Living Center	Rochester	64.9	213	14	1990		residential
4829	Three Eldridge Place	Houston	64.9	213	13	2009	concrete	office
4830	Macy's Brooklyn Downtown	New York City	64.9	213	12	1930	steel	retail
4831	Niche 905	Chicago	64.8	213	18	2017	concrete	residential
4832	Marquette Plaza	Minneapolis	64.6	212	13	1973		office
4833	Edgewater Beach Apartments	Chicago	64.6	212	20	1928		residential
4834	Briggs Houze	Detroit	64.6	212	18	1926	steel	residential
4835	Atlanta City Hall	Atlanta	64.6	212	17	1930	concrete	office
4836	41 Park Row	New York City	64.6	212	16	1889		education / office
4836	Sinclair Building	Fort Worth	64.6	212	16	1930		office
4838	Wells Building	Milwaukee	64.6	212	15	1901	steel	office
4839	Phoenix Mutual Life Insurance Building	Hartford	64.6	212	14	1964	steel	office
4840	Seneca Towers	Rochester	64.6	212	22	1970		residential
4841	Pavilion Apartments - North Tower	Newark	64.6	212	21	1960		residential
4841	Pavilion Apartments - South Tower	Newark	64.6	212	21	1960		residential
4843	Viceroy Chicago	Chicago	64.5	212	18	2017	concrete	hotel
4844	Hyatt Place Chicago Downtown	Chicago	64.4	211	17	2015	concrete	hotel
4845	Williams Technology Center	Tulsa	64.4	211	15	2001		
4846	Kips Bay Plaza North Building	New York City	64.3	211	21	1963		residential
4846	Kips Bay Plaza South Building	New York City	64.3	211	21	1961		residential
4848	Trump Plaza Hotel - East Tower	Atlantic City	64.3	211	20	1965		hotel / casino
4849	Post Luminaria	New York City	64.3	211	20	2002	concrete	residential
4850	1820 Rittenhouse Square	Philadelphia	64.3	211	18	-		residential
4851	Lanterra	Boston	64.3	211	17	2018	concrete	residential
4852	1 Broadway	New York City	64.3	211	13	1921		office
4852	One PATH Plaza	Jersey City	64.3	211	13	1973		office
4852	One West Fourth Street	Winston-Salem	64.3	211	13	2002		office
4855	221 West 29th Street	New York City	64	210	21	2017	concrete	residential
4855	Cadillac Square Apartments	Detroit	64	210	21	1926	steel	residential
4855	One Arena Place	Houston	64	210	21	1981		
4858	Two Arena Place	Houston	64	210	19	1981		
4859	United Artists Building	Detroit	64	210	18	1928	steel	office
4860	Loring Green West	Minneapolis	64	210	17	1982	concrete	residential
4861	The Philadelphia Building	Philadelphia	64	210	-	1923	steel	office
4862	330 3rd Avenue	New York City	64	210	20	1964		residential
4863	375 Hudson Street	New York City	64	210	19	1989	steel	office
4863	The Alyn	New York City	64	210	19	2018	concrete	residential
4865	121 East 22nd Street	New York City	64	210	18	2018	concrete	residential / retail
4865	Aurora	Bethesda	64	210	18	2014	concrete	residential
4865	Kimpton Nine Zero Hotel	Boston	64	210	18	2004		hotel
4868	123 Main Street	White Plains	64	210	17	1981		office
4869	Lederle Graduate Research Tower	Amherst	64	210	16	1972		education
4869	Pilkington Building	Toledo	64	210	16	1958	steel	office
4871	52 East 4th Street	New York City	64	210	15	2009	concrete	residential

#	Building Name	City	Height (m)	Height (ft)	Floors	Completion	Concrete	Use
4872	Farnam 1600	Omaha	64	210	14	1917		office / residential
4873	One Franklin Square	Washington D.C.	64	210	12	1990		office
4874	Omni New Haven Hotel at Yale	New Haven	63.7	209	19	1966		hotel
4875	Pace University Dormitory	New York City	63.7	209	16	1904		residential
4876	1110 Park Avenue	New York City	63.7	209	15	2016		residential
4876	Fashion Institute of Technology - Kaufman Hal...	New York City	63.7	209	15	1915		residential
4876	Griffith Building	Newark	63.7	209	15	1927		office
4876	Wells Fargo Building	Lubbock	63.7	209	15	1968		office
4880	Pawtucket City Hall	Pawtucket	63.7	209	10	1933		government
4881	Grand Coquina	Daytona Beach Shores	63.4	208	22	1997	concrete	residential
4882	The Victorian	New York City	63.4	208	21	1960		residential
4883	Enso at 2201 Westlake	Seattle	63.4	208	19	2009	concrete	residential / office
4884	El Paso Natural Gas Company	El Paso	63.4	208	18	1954		office
4885	910 5th Avenue	New York City	63.4	208	16	1919		residential
4886	Three Stamford Plaza	Stamford	63.4	208	15	1981		office
4887	185 Castleton Park Tower	New York City	63.3	208	20	1976	concrete	residential
4888	Radisson Hotel Fargo	Fargo	63.2	207	18	1985	concrete	hotel
4889	Sullivan Center	Chicago	63.1	207	12	1903	steel	office / retail
4890	Cityview Condominiums 1	Philadelphia	63.1	207	21	1973		residential
4890	Tower One	New Haven	63.1	207	21	1971		residential
4892	30 Park Avenue	New York City	63.1	207	20	1954		residential
4893	Huntington Square	Charleston	63.1	207	17	1969		office
4894	325 Kent	New York City	63	207	17	2017	concrete	residential
4895	213 Market Street	Harrisburg	63	207	14	1990		office
4895	Bank of the Manhattan Company Building	New York City	63	207	14	1927		office
4897	Paulus Hook Towers	Jersey City	62.8	206	23	1973		residential
4898	Turtle Bay House	New York City	62.8	206	21	1957		residential
4899	DoubleTree by Hilton Hotel Houston - Greenway...	Houston	62.8	206	20	1975		hotel
4900	The Commonwealth	Philadelphia	62.8	206	15	1902		office
4901	Margaret Hague Hospital	Jersey City	62.8	206	17	1928		residential
4902	Wake County Office Building	Raleigh	62.8	206	15	1942	steel	office
4903	Wake County Courthouse	Raleigh	62.8	206	12	1970		government
4904	The Castilian	Austin	62.5	205	23	1969		residential
4905	227 East 57th Street	New York City	62.5	205	20	1930		residential
4906	Aloft Philadelphia Downtown	Philadelphia	62.5	205	18	1929		office
4907	Camino Real Hotel del Norte Hotel	El Paso	62.5	205	17	1986		hotel
4907	Marquette Building	Chicago	62.5	205	17	1895	steel	office
4909	91 Central Park West	New York City	62.5	205	16	1929		residential
4909	Air Force Village I	San Antonio	62.5	205	16	-		residential
4909	Chase Manhattan Bank Building	New York City	62.5	205	16	1903	steel	office / retail
4912	Cocoa Exchange Condo	New York City	62.5	205	15	1904		residential
4912	One Texas Tower	El Paso	62.5	205	15	1921	concrete	
4914	Tetco Tower	San Antonio	62.5	205	14	1985		
4915	Floridan Hotel	Tampa	62.2	204	17	1926		hotel
4916	10 Sullivan Street	New York City	62.2	204	16	2015	concrete	residential
4917	Metropolis Towers - Building 1	Jersey City	62.2	204	21	1965		residential
4917	Metropolis Towers - Building 2	Jersey City	62.2	204	21	1965		residential
4917	Waterside Square North	Jersey City	62.2	204	21	1987		residential
4917	Waterside Square South	Jersey City	62.2	204	21	1988		residential
4921	460 2nd Avenue	New York City	62.2	204	20	1976		residential
4922	Frank J. Manning Apartments	Cambridge	62.2	204	19	1976	precast	residential
4923	Hyatt Regency St. Louis Riverfront	St. Louis	62.2	204	17	1907	steel	hotel
4924	Powers Building	Rochester	62.2	204	13	1891		office
4925	Blackwell-Thurman Criminal Justice Center	Austin	62.2	204	11	2001		government
4926	Michigan Beach Apartments	Chicago	62	203	21	1969	concrete	residential

#	Building Name	City	Height (m)	Height (ft)	Floors	Completion	Material	Use
4927	Hoge Building	Seattle	62	203	17	1911	steel	office
4928	The Murray Park	New York City	61.9	203	21	1963		residential
4929	Threefoot Building	Meridian	61.9	203	16	1929	concrete	abandoned
4930	Tarrant Count Corrections Center	Fort Worth	61.9	203	15	1990		government
4931	Sibley Tower Building	Rochester	61.9	203	12	1926		retail / office / education
4932	Westchester One	White Plains	61.6	202	21	1975		office
4933	The Crimson	Miami	61.6	202	18	2015	concrete	residential
4934	Three River Place	Lowell	61.6	202	21	1973		residential
4935	550 Vanderbilt Avenue	New York City	61.6	202	18	2016	concrete	residential
4936	Hill Building	Durham	61.6	202	17	1937		office
4937	Palisades Central Tower II	Richardson	61.6	202	16	1981		
4937	Texas State Hotel	Houston	61.6	202	16	1925		hotel
4939	700 Lavaca Street	Austin	61.6	202	15	1980		office
4940	Eldridge Oaks I	Houston	61.6	202	14	2009		
4941	Rice University Collaborative Research Center	Houston	61.6	202	10	2009		education
4942	Reliance Building	Chicago	61.5	202	15	1895	steel	hotel
4943	Xavier	Chicago	61.3	201	18	2015	concrete	residential
4944	The Flats at Park Lane	Dallas	61.3	201	14	-		residential
4944	Two Eldridge Place	Houston	61.3	201	14	1986	concrete	office
4946	Sharp Building	Chicago	61.3	201	12	1902		education
4947	Hilliard Homes 1	Chicago	61	200	22	1966	concrete	residential
4947	Hilliard Homes 2	Chicago	61	200	22	1966	concrete	residential
4949	Brenner Childrens Hospital	Winston-Salem	61	200	17	2002		hospital
4949	Leverich Towers	New York City	61	200	17	1928		residential
4951	One Lexington	Phoenix	61	200	15	1974		residential
4951	Quorum Center	Raleigh	61	200	15	2007	composite	residential / office
4951	West Virginia Building	Huntington	61	200	15	1925	steel	office
4954	Eleven55 Ripley	Silver Spring	61	200	21	2014	concrete	residential
4955	4630 Center Boulevard	New York City	61	200	18	2008		residential
4955	Wyndham Bonnet Creek Resort	Orlando	61	200	18	2010		hotel
4957	AKA Wall Street	New York City	61	200	17	1907		residential
4957	Wooten Hotel	Abilene	61	200	17	1930		hotel
4959	Clinton Square	Rochester	61	200	14	1990		office
4960	Macy's Store	New York City	61	200	11	1902	steel	retail
4961	Vue20 Condominium	Chicago	60.9	200	19	2003	concrete	residential
4962	700 Eleventh Street	Washington D.C.	60.7	199	13	1992		office
4963	Academy Spires	Newark	60.7	199	20	1965		residential
4963	Carriage House	Fort Lee	60.7	199	20	1971		residential
4965	Peninsula Condominium	Daytona Beach Shores	60.4	198	22	1992	concrete	residential
4966	Hooters Hotel Casino	Las Vegas	60.4	198	19	1973	concrete	hotel / casino
4967	One Water Street	Philadelphia	60.4	198	16	2016		residential
4968	Ronald McDonald House	Chicago	60.4	198	15	2012	concrete	residential
4969	250 Park Avenue South	New York City	60.4	198	12	-		office
4970	Mills Park Tower	Oak Park	60.1	197	19	1975	concrete	residential