

Credit Card Transaction Report

Total_Revenue

55M

Total_Trans_Amt

45M

Int_Earned

7.84M

Transaction

656K

Week_Start_Date

13-08-2023

Client_Num by Gender

F

M

Client_Num by Card_Category

Silver

Blue

Gold

Platin...

Client_Num by IncomeGroup

Low

Med

High

Client_Num by Qtr

Q2

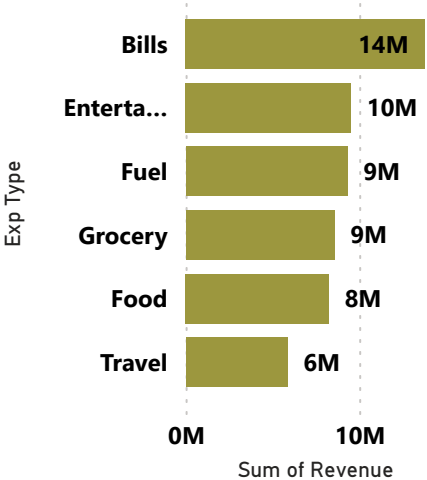
Q3

Q1

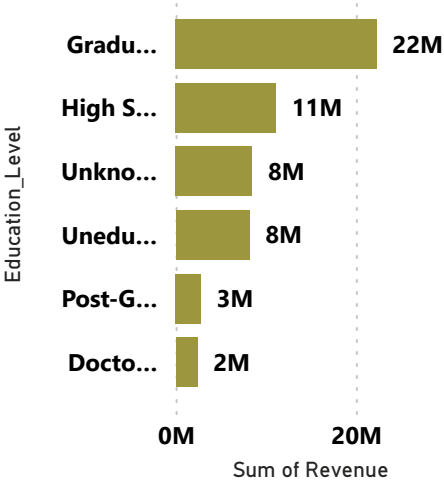
Q4

Card_Category	Sum of Revenue	Sum of Total_Trans_Amt	Sum of Interest_Earned
Platinum	1135608	953314	161,629.05
Gold	2454072	2024078	373,784.16
Silver	5586332	4586746	812,081.28
Blue	46139398	36957875	6,495,887.74
Total	55315410	44522013	7,843,382.23

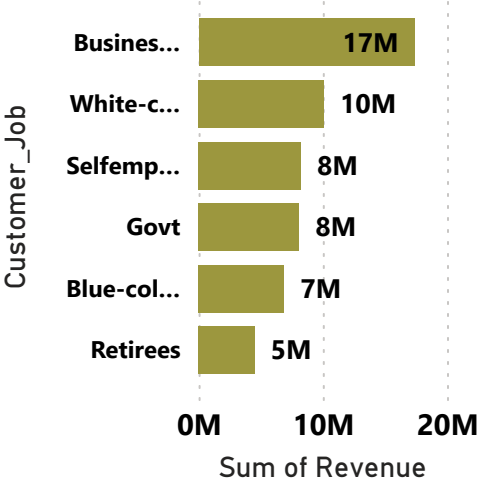
Revenue by Exp Type



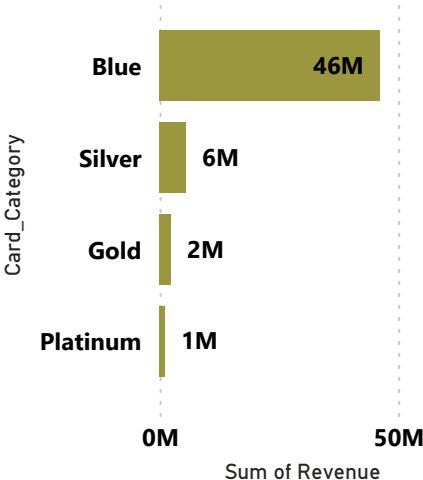
Revenue On Education



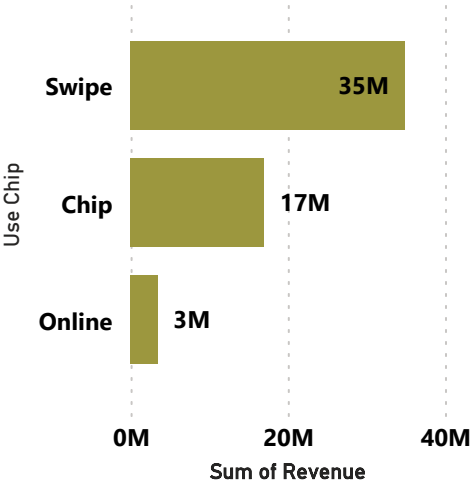
Revenue On Job



Revenue By Card



Revenue By Card



Credit Card Customer Report

55M

Sum of Revenue

576M

Sum of Income

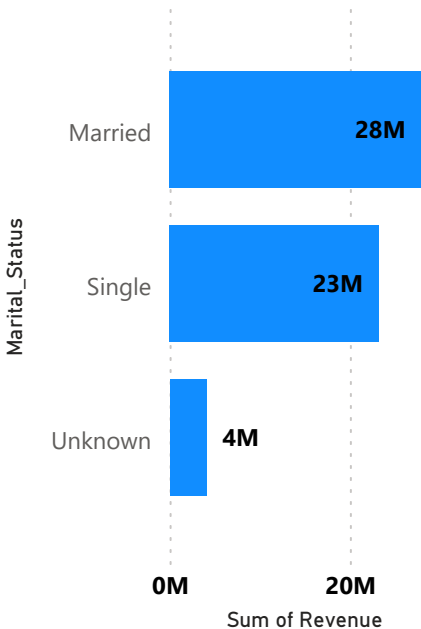
7.84M

Sum of Interest Expense

3.19

Average of Customer Score

Marital_Status



Customer_Job	Sum of Revenue	Sum of Interest Expense
Retirees	4535184	6
Blue-collar	6904279	9
Selfemployed	8261758	1,1
Govt	8111701	1,1
Total	55315410	7,8

Week_Start_Date

13-08-2023

Count of Client_Num by IncomeGroup



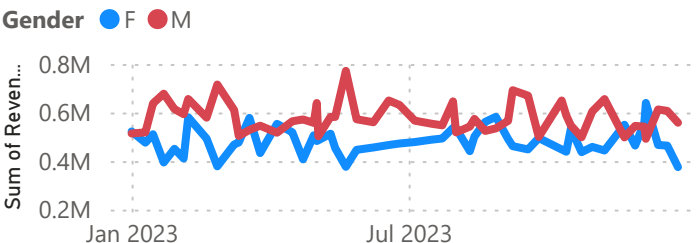
Client_Num by Gender



Average of Client_Num by Card_Category



Revenue by Week



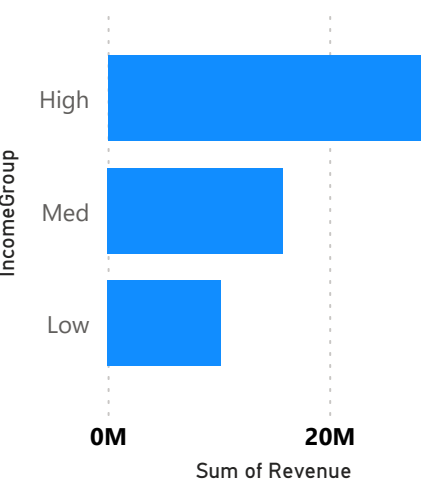
Client_Num by Qtr



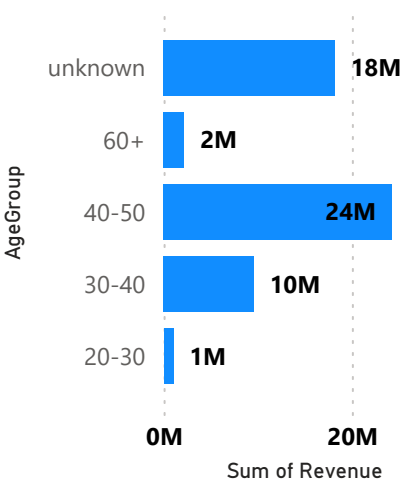
Average of Client_Num by Use Chip



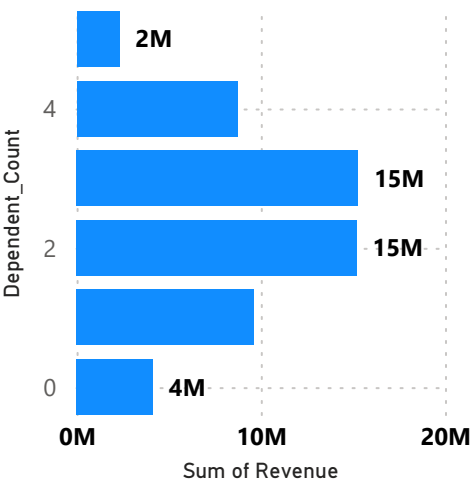
Revenue by Exp Type



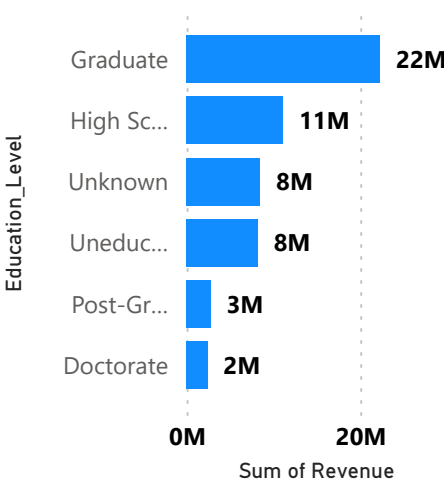
Revenue by Age_Group



Dependent_Count



Revenue by Education_Level



Top 05 State

