

Cricket Score Analysis

Total Player

62

Total Matches

4967

Total Centuries

1198

High Score

15K

Total Run

398K

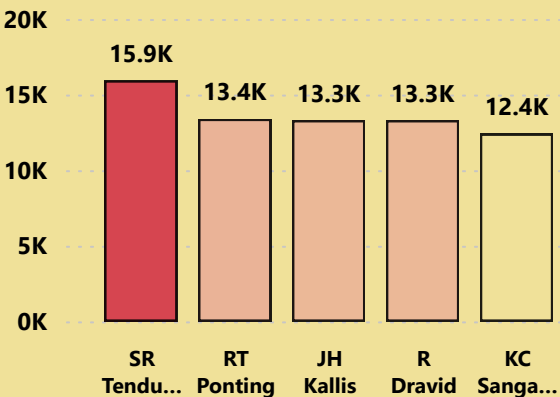
Country Name

- ☐ AUS
- ☐ ENG
- ☐ IND
- ☐ NZ
- ☐ PAK
- ☐ SA
- ☐ SL
- ☐ WI
- ☐ ZIM

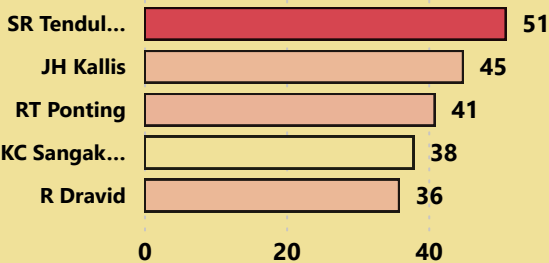
Player\_Name

- ☐ A Flower
- ☐ AB de Villiers
- ☐ Abid Ali
- ☐ AC Voges
- ☐ AD Nourse
- ☐ AR Border
- ☐ B Mitchell
- ☐ BC Lara
- ☐ CA Davis
- ☐ CL Walcott
- ☐ CP Mead
- ☐ DCS Compton
- ☐ DG Bradman
- ☐ D. Lille

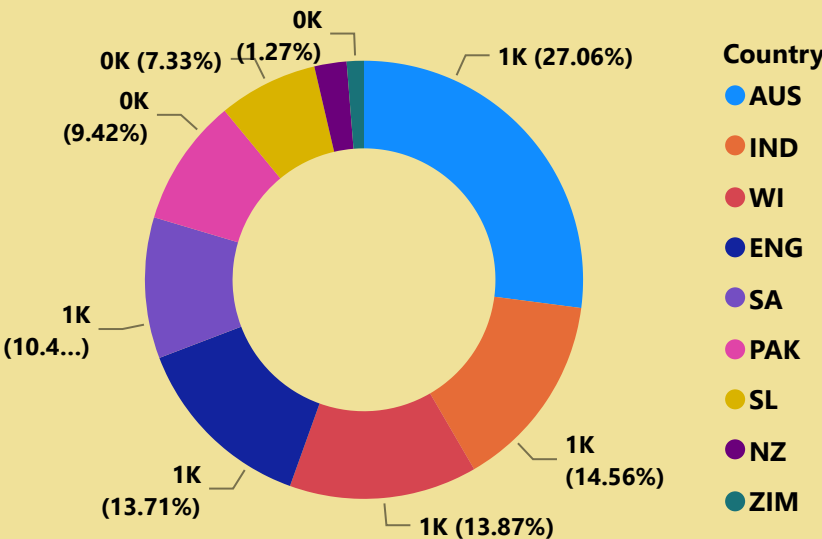
Maximum Runs



Maximum Centuries



Sum of Matches by Country



Player_Name	Sum of Balls_Faced	Sum of Zero	Sum of Not_Out
Younis Khan	19375	19	19
WR Hammond	7491	4	16
WH Ponsford	3118	1	4
VG Kambli	1823	3	1
V Sehwag	10441	16	6
V Kohli	15924	14	11
TT Samaraweera	11641	11	20
SR Waugh	22461	22	46
SR Tendulkar	29437	14	33
SPD Smith	17977	9	25
SM Gavaskar	14184	12	16
SJ McCabe	3217	4	5
S Chanderpaul	27395	15	49
RT Ponting	22782	17	29
RN Harvey	1799	7	10
RG Pollock	1707	1	4
R Dravid	31258	8	32
Mohammad Asif	14272	11	12
Total	647523	484	874

Country	Player_Name	Sum of Matches	Sum of High_Score	Sum of Centuries	Sum of Half_Centuries	Sum of Average	Sum of 6s	Sum of 4s	Sum of Runs	Sum of Innings	Sum of Strike_Rate	Sum of Start_Year	Sum of End_Year	Sum of Career_Length
IND	SR Tendulkar	200	248	51	68	53.78	69	2058	15921	329	54.04	1989	2013	24
IND	R Dravid	164	270	36	63	52.31	21	1654	13288	286	42.51	1996	2012	16
WI	BC Lara	131	400	34	48	52.88	88	1559	11953	232	60.51	1990	2006	16
AUS	RT Ponting	168	257	41	62	51.85	73	1509	13378	287	58.72	1995	2012	17
SL	KC Sangakkara	124	212	38	52	57.12	51	1401	12102	222	54.12	2000	2015	15
Total		4967	15449	1198	1773	3,327.79	1695	40472	398193	8412	3,067.98	122203	123021	818