



SIX WEEKS TRAINING REPORT

on

(Php With Larvel / Social Media)

PROGRAME NAME:Php With Larvel

Under the Guidance of

Aman saini

School of Computer Science & Engineering

Lovely Professional University,Phagwara

(June-July, 2021)

❖ **DECLARATION**

I hereby declare that I have completed my six weeks summer training at (php with Laravel from All Soft) from 08-06-2021 to 16-07-2021 under the guidance of (IBM Aman saini). I have declare that I have worked with full dedication during these six weeks of training and my learning outcomes fulfill the requirements of training for the award of Degree of (Php With Laravel) Lovely Professional University Phagwara.

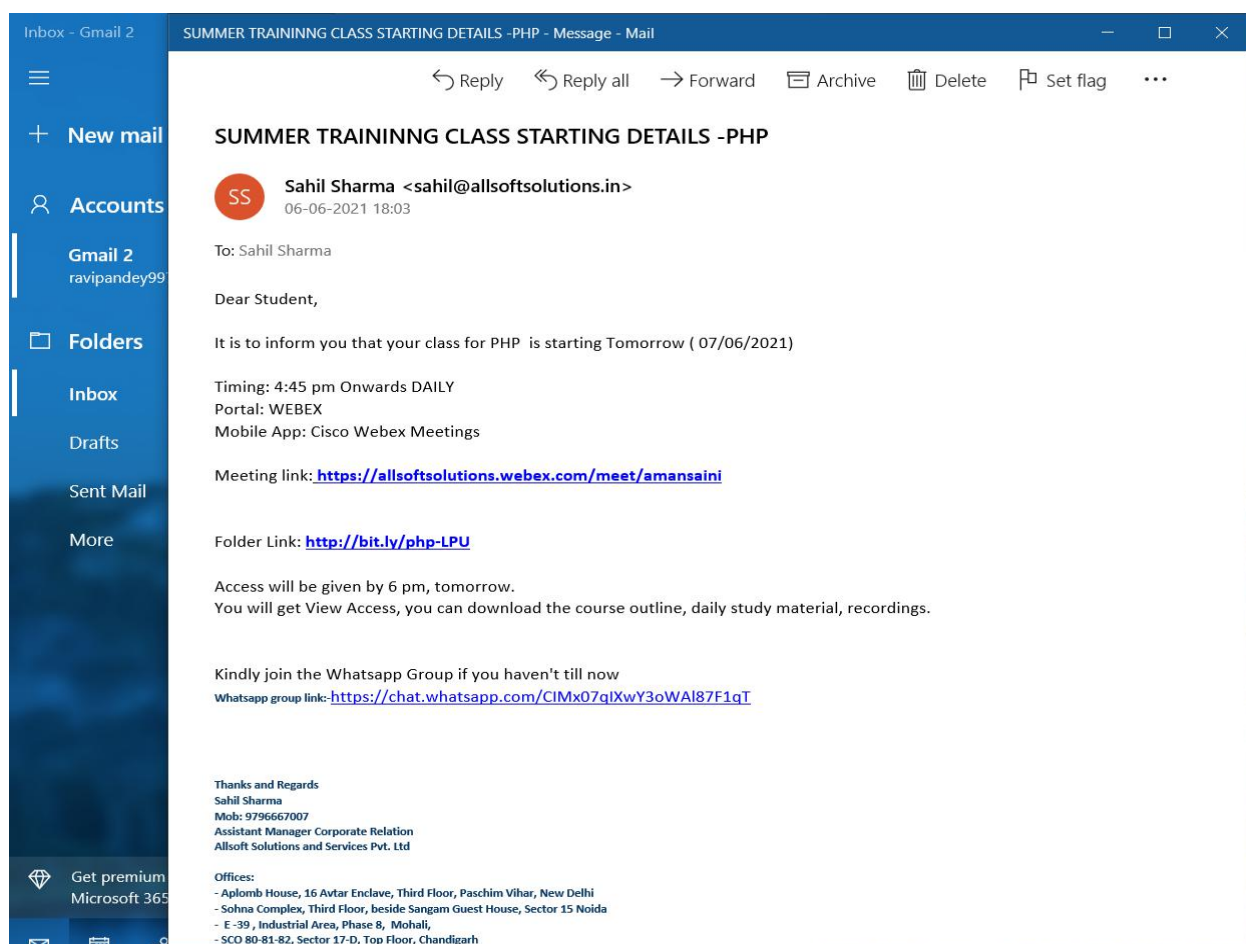
Ravi Pandey

Name of Student :Ravi Pandey

Registration no: 11910459

Date 30-07-2021

❖ Acknowledgement



The screenshot shows a Gmail interface with a blue sidebar on the left containing navigation links: 'Inbox - Gmail 2', 'New mail', 'Accounts', 'Gmail 2', 'Folders', 'Inbox', 'Drafts', 'Sent Mail', and 'More'. The main content area displays an email titled 'SUMMER TRAINING CLASS STARTING DETAILS -PHP'. The email is from Sahil Sharma, dated 06-06-2021 18:03. The body of the email provides details about a PHP training class starting tomorrow (07/06/2021) at 4:45 pm. It includes links for the meeting (Webex) and a folder (bit.ly/php-LPU). It also mentions that access will be given by 6 pm tomorrow and that users can download course materials. A WhatsApp group link is provided for those who haven't joined yet. The email concludes with contact information for Sahil Sharma, including his phone number and office locations in New Delhi, Noida, and Chandigarh.

Inbox - Gmail 2

SUMMER TRAINING CLASS STARTING DETAILS -PHP - Message - Mail

Reply Reply all Forward Archive Delete Set flag

SUMMER TRAINING CLASS STARTING DETAILS -PHP

Sahil Sharma <sahil@allsoftsolutions.in>
06-06-2021 18:03

To: Sahil Sharma

Dear Student,

It is to inform you that your class for PHP is starting Tomorrow (07/06/2021)

Timing: 4:45 pm Onwards DAILY
Portal: WEBEX
Mobile App: Cisco Webex Meetings

Meeting link: <https://allsoftsolutions.webex.com/meet/amansaini>

Folder Link: <http://bit.ly/php-LPU>

Access will be given by 6 pm, tomorrow.
You will get View Access, you can download the course outline, daily study material, recordings.

Kindly join the Whatsapp Group if you haven't till now
Whatsapp group link: <https://chat.whatsapp.com/CIMx07qIXwY3oWAI87F1qT>

Thanks and Regards
Sahil Sharma
Mob: 9796667007
Assistant Manager Corporate Relation
Allsoft Solutions and Services Pvt. Ltd

Offices:
- Apolomb House, 16 Avtar Enclave, Third Floor, Paschim Vihar, New Delhi
- Sohna Complex, Third Floor, beside Sangam Guest House, Sector 15 Noida
- E-39, Industrial Area, Phase B, Mohali,
- SCO 80-81-82, Sector 17-D, Top Floor, Chandigarh

Get premium Microsoft 365

❖ Summer training Certificate (from Allsoft)



PROJECT COMPLETION CERTIFICATE

In recognition of the commitment to achieve professional excellence this is
to certify that Ms./Mr.

Ravi Pandey

has successfully completed an Industry-oriented project.

Project Name	<u>Social media</u>
Technologies Used	<u>PHP With LARAVEL</u>
Reference No.	<u>AIP/CEP02021/IN/9021</u>
Training Date	<u>June 2021 - July 2021</u>
Training Duration	<u>Six weeks</u>
Training Location	<u>Lovely Professional University</u>

Program Co-ordinator
Industry/Academic Alliance



Director
Training and Development
Allsoft Solutions and Services

BIG DATA - ANALYTICS

IoT

ORACLE

J2EE

PHP

CLOUD COMPUTING

❖ Introduction

In this summer training I have choose course name Php With Laravel which is offered by Allsoft and Ibm. Topic covered in this course Html, Css, Javascript, Bootstrap, php and Laravel which is delivered by Aman Saini(mentor).

❖ Technology Learnt

I have learnt to make website by using Html
Css, Bootstrap, Javascript php and Laravel.

Learnt to manage Database entry through website
or Manually by using phpMyAdmin.

❖ Reason for choosing this technology.

I have choose this course php with Laravel for developing website with more functionality and attractive appearance. So as to looking website more professional.

❖ Profile of the Problem

How to make website according to our needs. for different different purpose we need different types of functionality in our website for social media ,education for official work and for retailing site etc.

❖ Existing System

The main types of social networking service are those that contain category place (such as former school year

classmate), means to connect with friend (usually with self description pages), and a recommendation system linked to trust

Popular method now combine many-of-
facebook,youtube,Instagram.

❖ Problem Analysis

● Product definition

Social Network is a simple website designed with core and php of course with the aid of the HTML, CSS, and core javascript.

Firstly, users need to register and then log in to the system.

Creation of post with the possibility of stamping a picture along with it. Sending and receiving friend requests as well as accepting or ignoring them. Viewing profiles and your relationship with them. Changing the profile picture.

Continuously, it consists of two main component user side and admin. Initially created accounts have a default profile picture based on their gender.

Social Network system Home shows all public posts. It doesn't show private posts except if the poster is on your friend list. Posts are displayed in chronological order from latest to oldest. The home also shows your own posts. Different users may suffer layout inconsistency or rather not the required smooth interface if the specified font isn't installed on the user's device (to be solved)

❖ Software Requirement Analysis

- Notepad, Notepad++
- Wampserver64
- Browser



Design



Signup page

Welcome to Pynch

Login

Sign Up

Highly Required Information

First Name*

Last Name*

Nickname

Password*

Confirm Password*

Email*

Birth Date*
1 January 1996

☐ Male ☐ Female

Hometown

Additional Information

☐ Single ☐ Engaged ☐ Married

About Me

Create Account

✓ Login page

Welcome to Pynch

Login	Sign Up
-------	---------

Email*

admin

Password*

Login

✓ Profile page

Emails

Search

Search

Friend Requests (0)

Profile


Friends

Home

Log Out

Profile

ravi pandey



Male
Single
1996-01-14
gaya

Change Profile Picture

...

Browse

Upload Image


Add Phone Number

Submit

ravi pandey

Private
2021-08-05 06:50:36


ravi pandey has changed his profile picture.



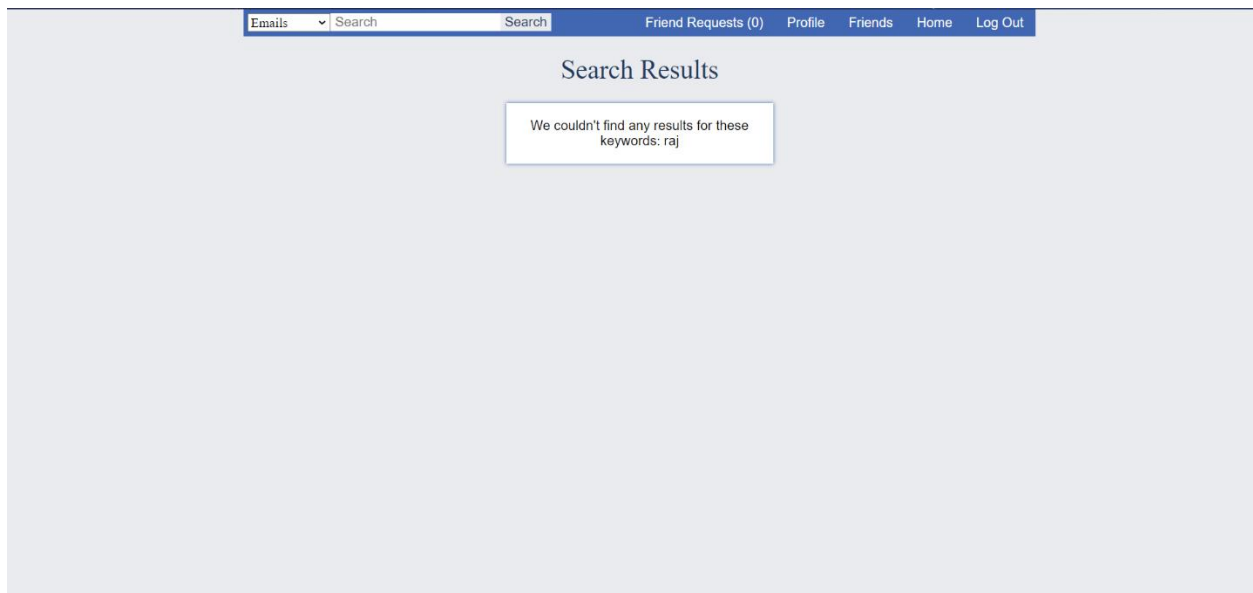
ravi pandey

Private
2021-08-05 06:49:41

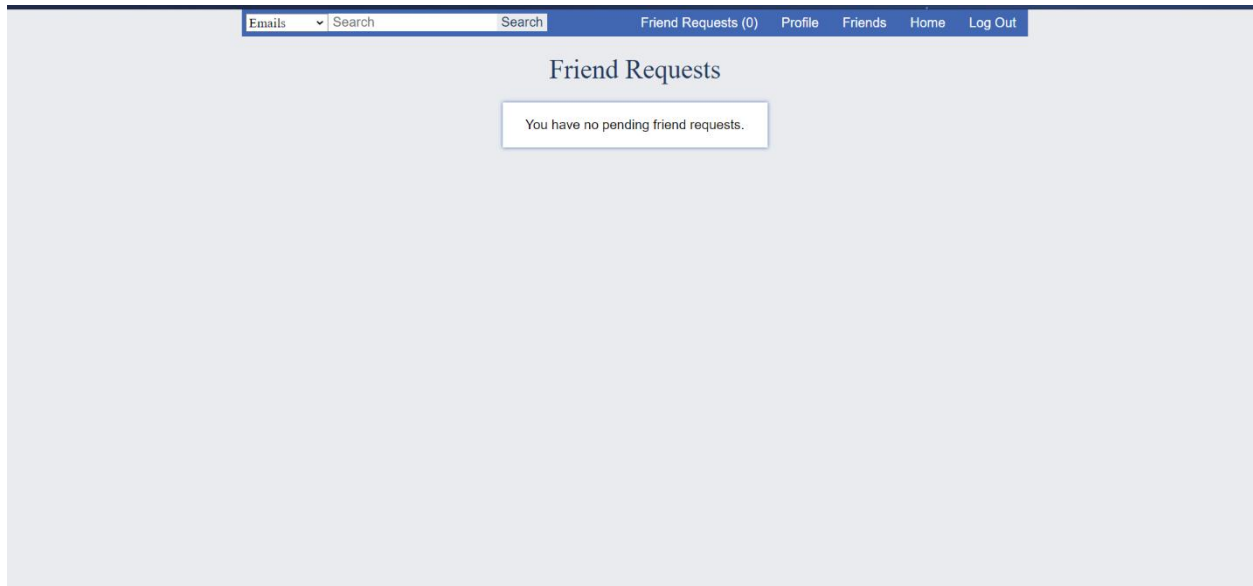
bhbb



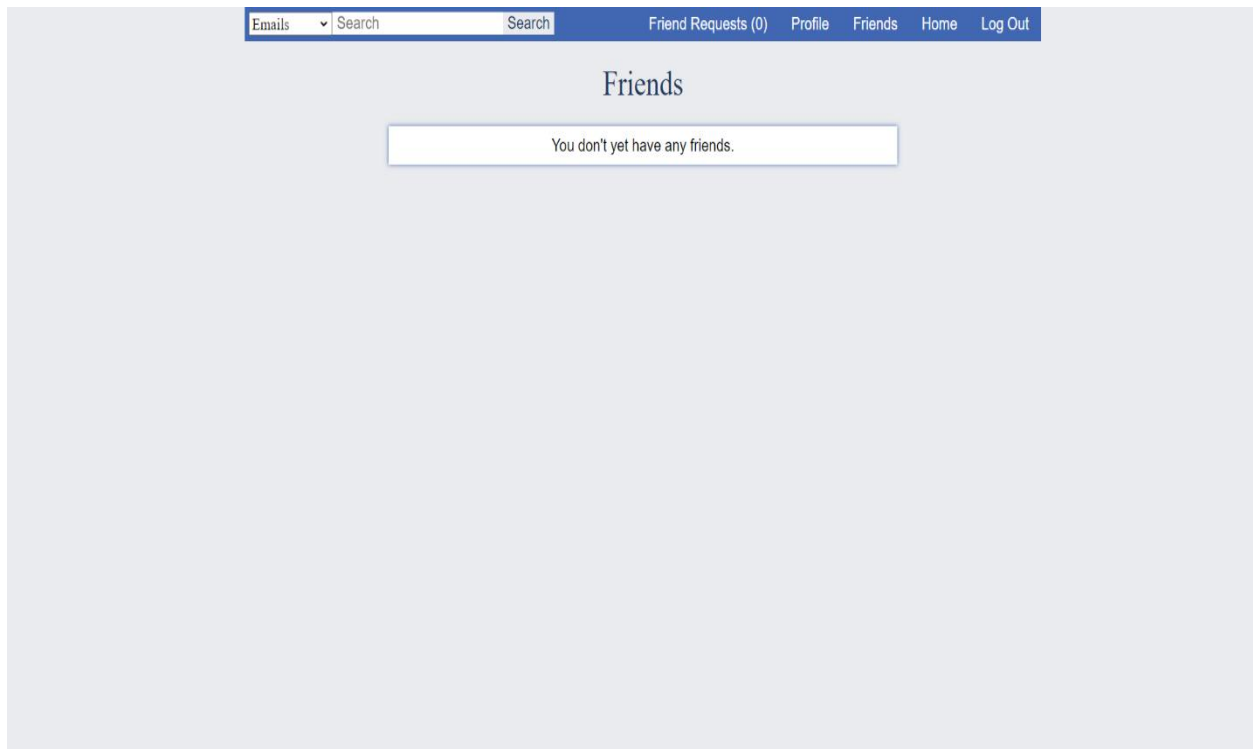
✓ Search page



✓ Friend Request page



✓ Friends page



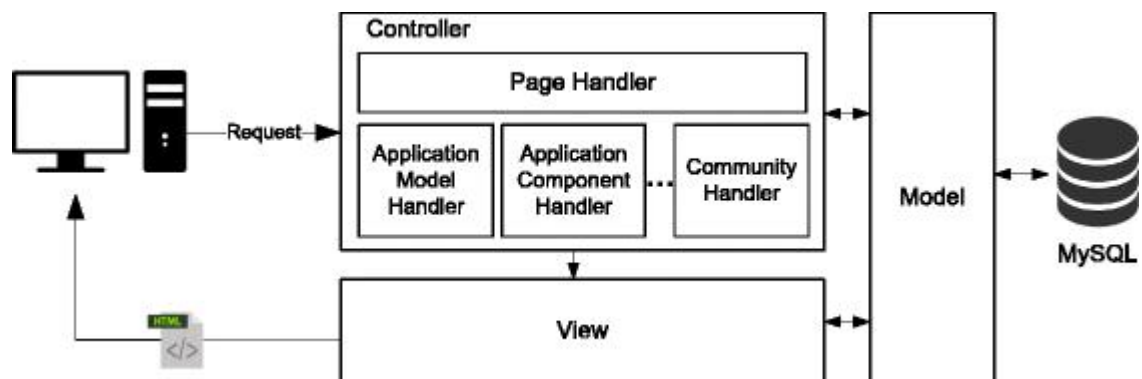
- Flowcharts/Pseudo code

- Sign up
- Sign in
- Profile

1. search 2. Friend request 3.profile 4.Photos
5.Setting6.searchbox 7. Posts

- Log out

❖ Implementation



- *Entities*, classes capturing concepts such as users, communities, application models, etc.
- *Metadata* describing and extending entities (e.g., a response to a question, a review of an application model, etc.).
- *Relationships* connecting two entities (e.g., user A is a friend of user B, user C is a contributor to an application model, etc.)

❖ Learning Outcome from training/ technology learnt

I have learnt so many thing from this training like Making form ,buttons ,image,video upload ,creating Links. For decorating pages I have learnt internal and external css. For giving screen adjustable looks I have learnt bootstrap, javascript for database maintains I have learnt php Laravel. this all things help me to learn about web developer well .and know about so many tags which give attractive looks to my website with proper functionality.

- ❖ Gantt chart (Describing a timeline of how did you act in six weeks of training?)

❖ Project Legacy

- Technical and Managerial lessons learnt.

In this project I have learn .how social media work

How code is write for different different functionality

How database work and run according to code .

❖ Bibliography

➤ www.w3schools.com

➤ <https://www.patreon.com/quickcode>