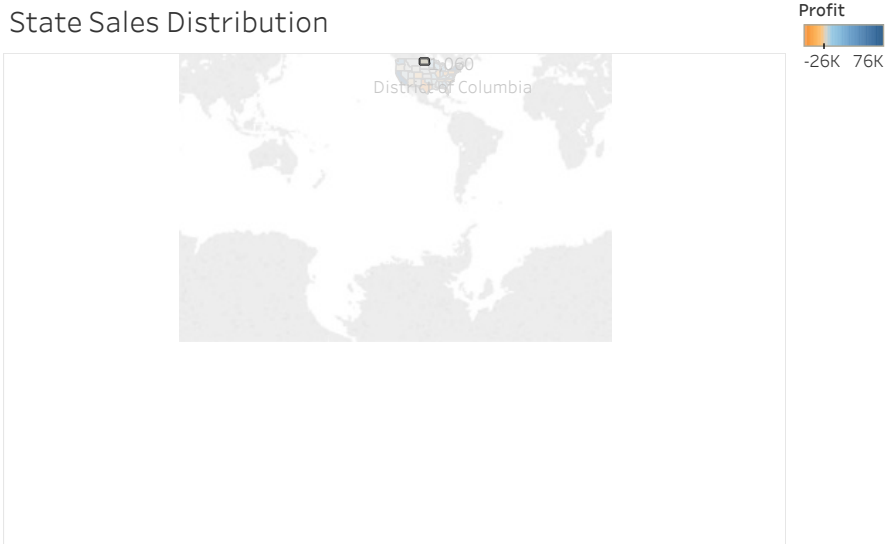


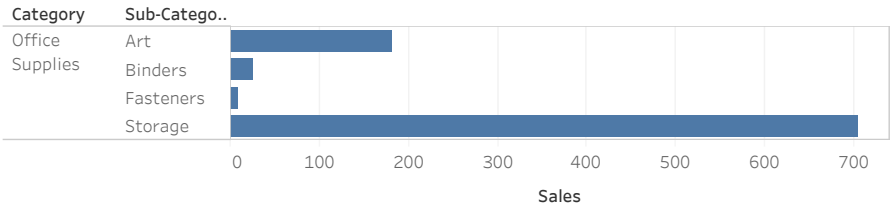
# Story 3

Interactive dashboard	Trend line	Sub-categories	Sales	Demographic Info	Clustering	Product sales
-----------------------	------------	----------------	-------	------------------	------------	---------------

State Sales Distribution

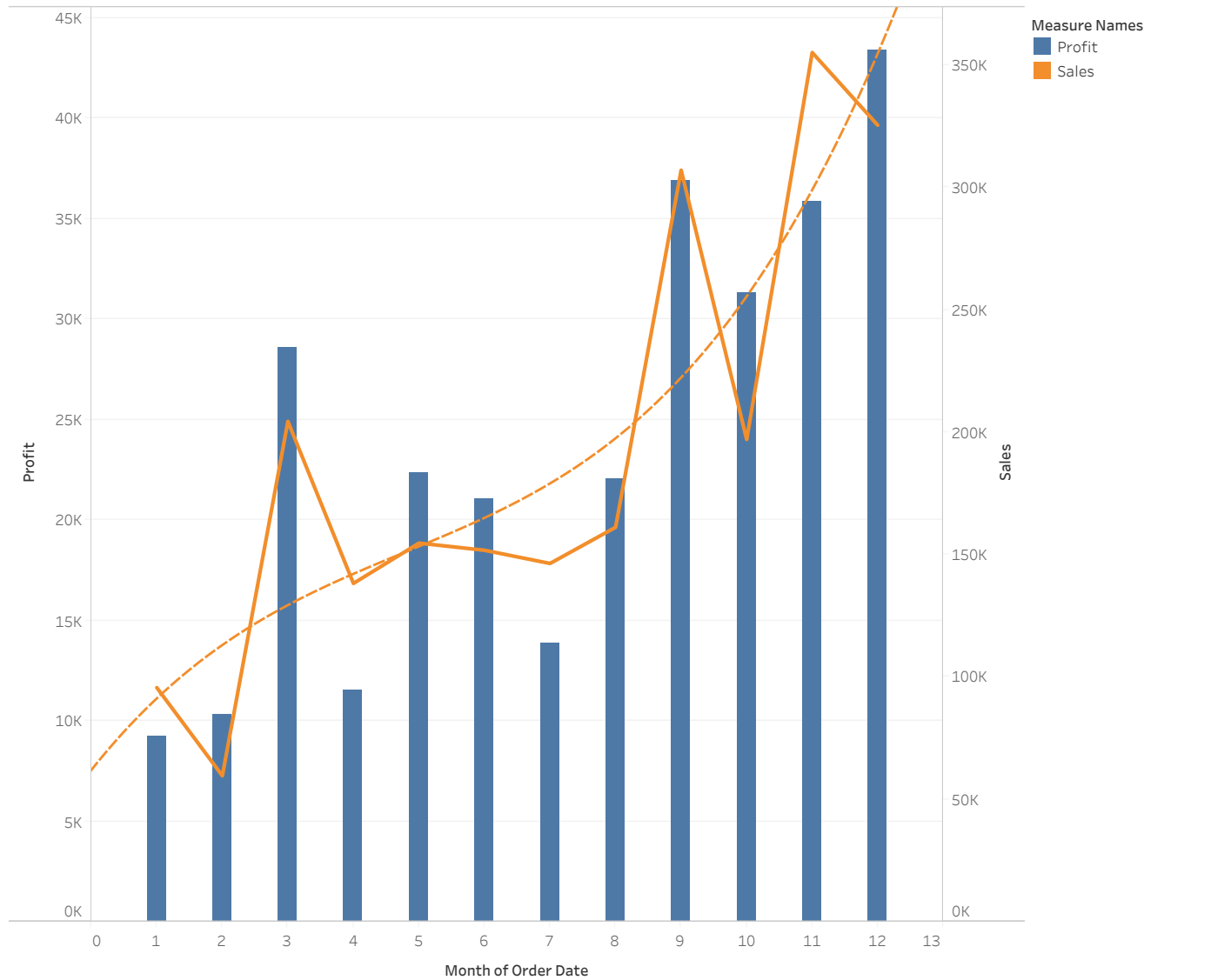


Hierarchy



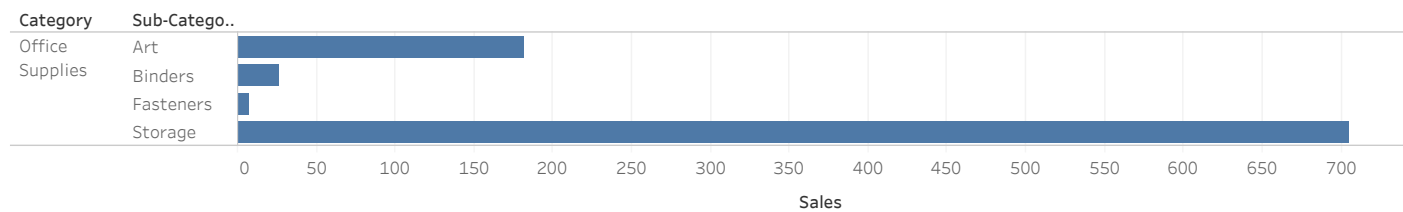
Story 3

Interactive dashboard	Trend line	Sub-categories	Sales	Demographic Info	Clustering	Product sales
-----------------------	------------	----------------	-------	------------------	------------	---------------



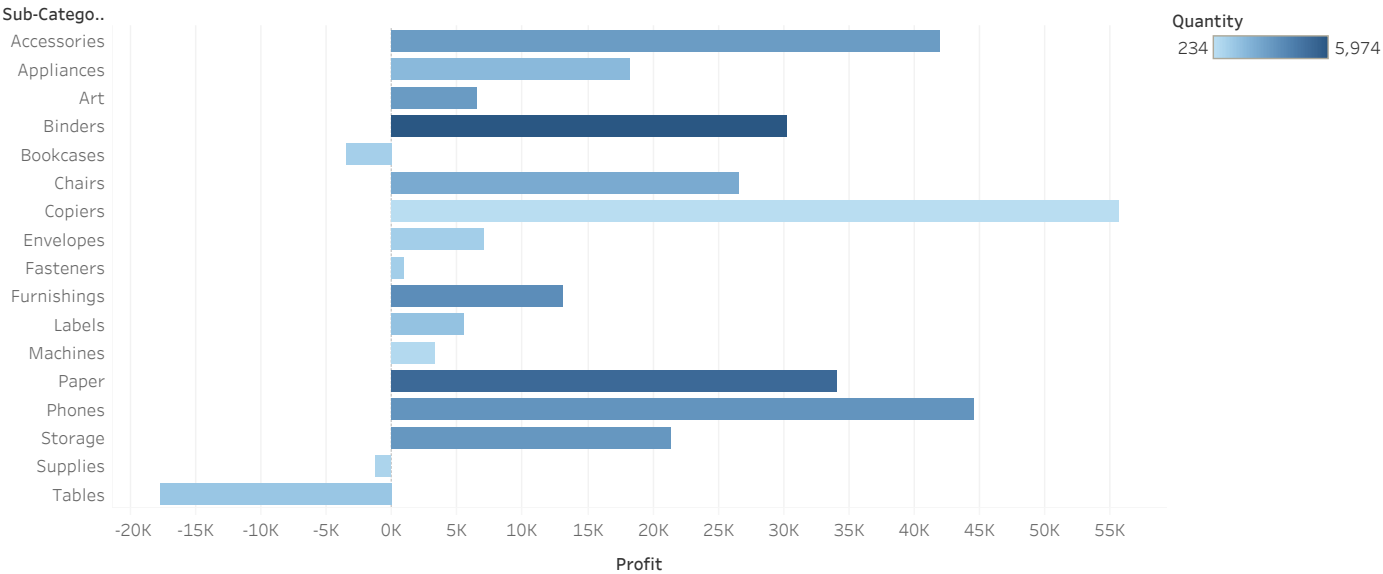
# Story 3

Interactive dashboard	Trend line	Sub-categories	Sales	Demographic Info	Clustering	Product sales
-----------------------	------------	----------------	-------	------------------	------------	---------------



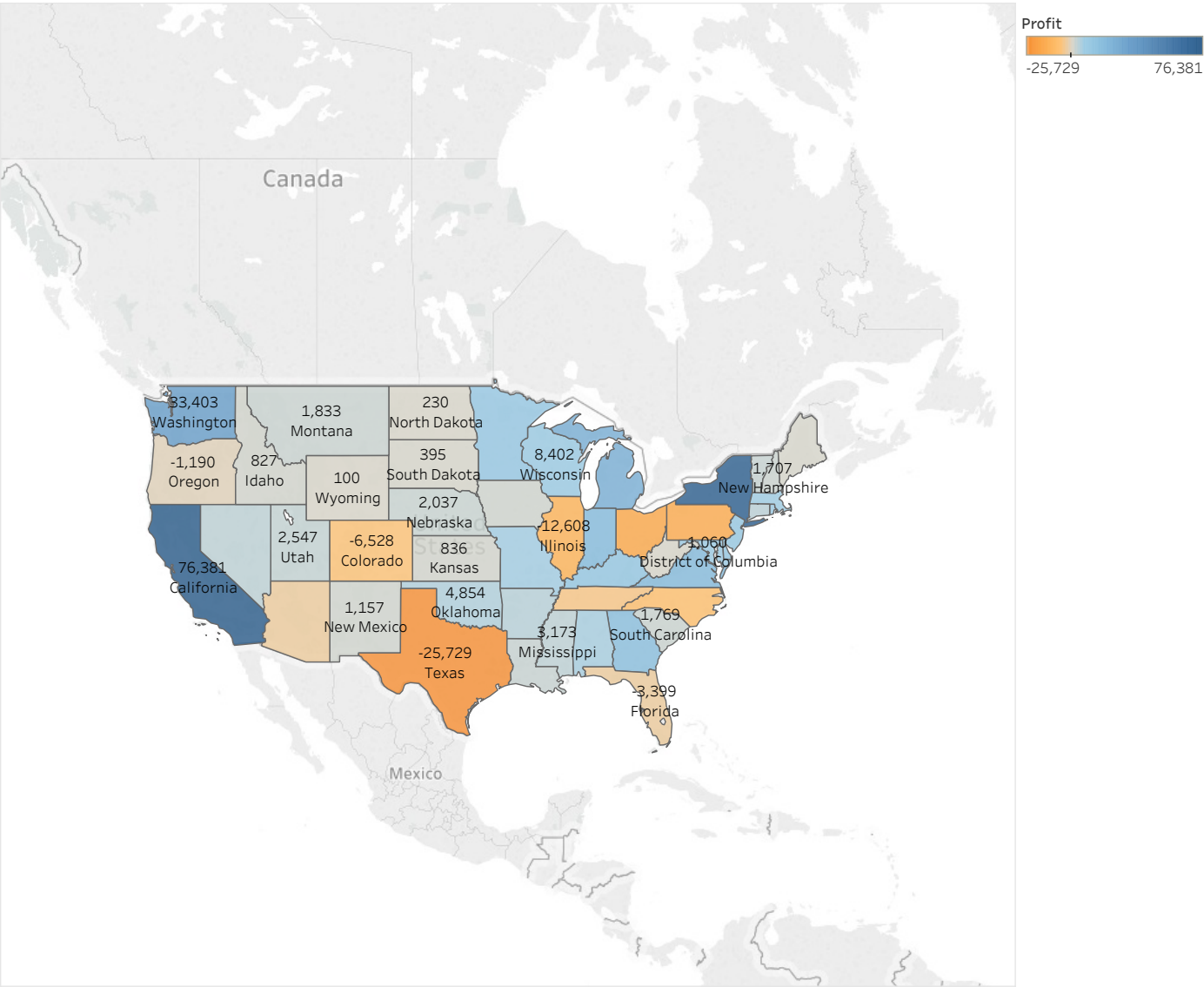
Story 3

Interactive dashboard	Trend line	Sub-categories	Sales	Demographic Info	Clustering	Product sales
-----------------------	------------	----------------	-------	------------------	------------	---------------



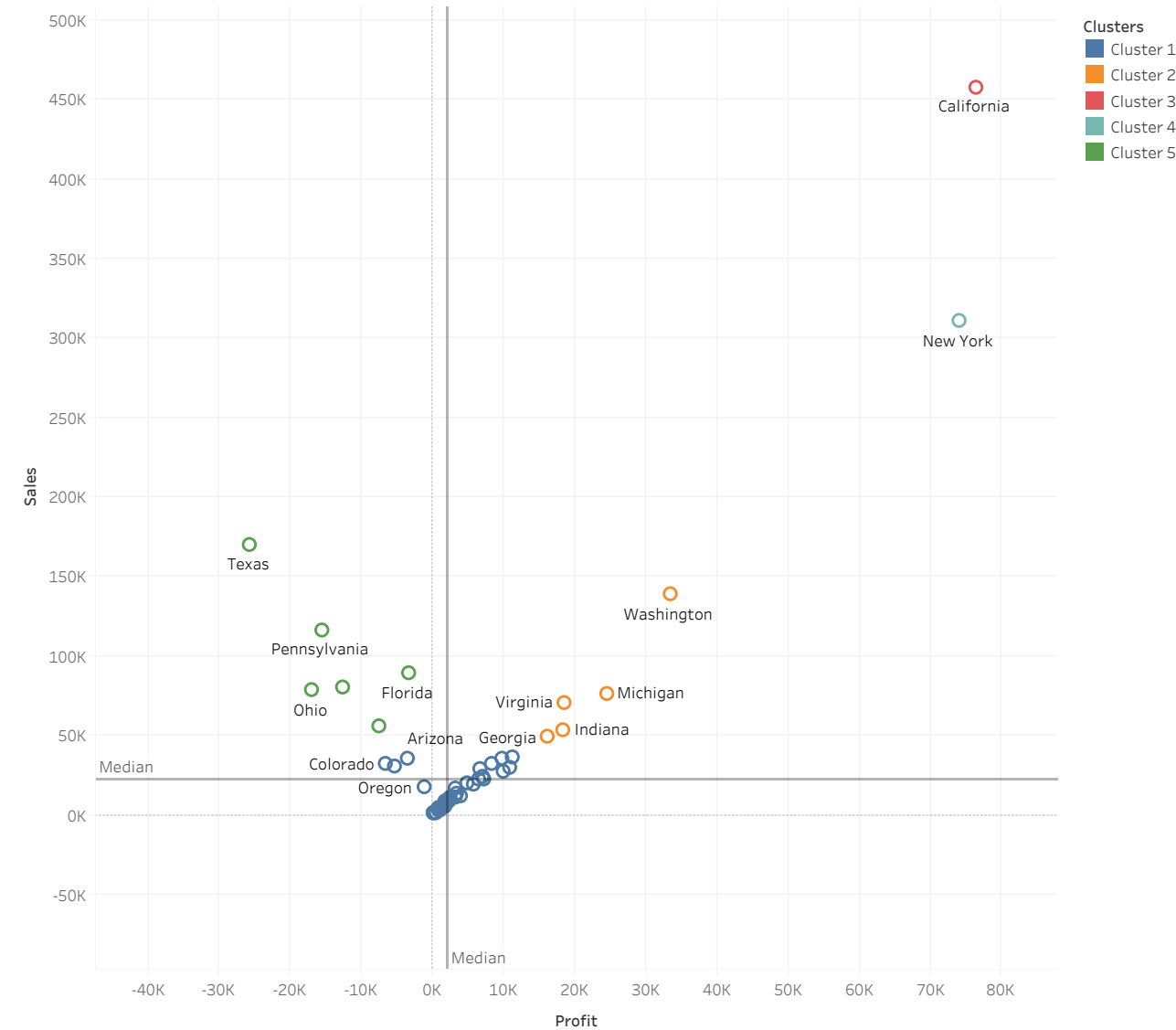
Story 3

Interactive dashboard	Trend line	Sub-categories	Sales	Demographic Info	Clustering	Product sales
-----------------------	------------	----------------	-------	------------------	------------	---------------



Story 3

Interactive dashboard	Trend line	Sub-categories	Sales	Demographic Info	Clustering	Product sales
-----------------------	------------	----------------	-------	------------------	------------	---------------



Story 3

Interactive dashboard	Trend line	Sub-categories	Sales	Demographic Info	Clustering	Product sales
-----------------------	------------	----------------	-------	------------------	------------	---------------

		Order Date											Profit
Sub-Catego..	Year of Ord..	January	February	March	April	May	June	July	August	Septem..	October	Novem	
Accessories	2013	828	1,121	1,109	2,546	695	667	3,309	1,938	2,460	1,768	3,22	<div><div></div><div>-5,221</div><div>10,992</div></div>
	2014	498	1,450	1,201	1,647	1,198	1,755	5,025	1,372	5,576	2,624	6,25	
	2015	2,026	361	2,472	1,648	3,969	1,587	1,254	4,104	7,137	3,503	8,08	
	2016	2,126	2,437	3,952	2,142	3,751	4,849	7,589	4,962	9,727	5,032	8,39	
Appliances	2013	313	90	503	533	919	2,275	82	2,097	2,413	431	2,63	
	2014	251	568	1,301	4,356	2,112	143	150	1,006	2,166	2,429	6,61	
	2015	65	753	2,456	508	1,918	1,901	2,097	3,138	2,526	2,956	2,97	
	2016	2,548	3,521	2,474	645	2,578	3,160	1,211	7,105	3,088	3,336	6,74	
Art	2013	177	74	413	568	288	686	256	204	760	554	61	
	2014	149	413	138	477	696	394	234	402	1,121	273	1,02	
	2015	154	272	420	744	606	82	745	351	809	442	93	
	2016	486	247	442	618	640	1,019	867	733	971	642	1,38	
Binders	2013	815	339	1,526	986	4,372	4,276	2,934	4,251	12,744	480	6,34	
	2014	207	2,669	8,394	4,720	692	5,805	1,195	2,237	2,863	762	3,09	
	2015	1,756	602	1,184	2,735	1,167	786	1,956	1,068	9,578	6,697	4,92	
	2016	9,635	627	2,785	4,916	2,929	2,427	2,472	12,873	12,157	10,139	6,49	
Bookcases	2013	1,010		1,706	308	641	760	1,488	794	2,394	617	7,28	
	2014	1,805	284	2,625	876	1,917	483	2,860	3,805	10,685	2,174	8,37	
	2015	2,240	240	1,092	1,558		1,329	3,808	562	6,133	1,900	5,79	
	2016	298	1,126	1,928	1,979	3,732	5,309	1,700	460	3,636	4,080	2,12	
Chairs	2013	4,188	190	5,713	3,211	3,675	6,456	6,365	2,590	13,849	6,487	7,28	
	2014	3,247	2,115	4,085	4,272	5,682	3,938	7,314	1,439	9,520	7,104	12,74	
	2015	1,602	1,725	5,693	9,273	7,208	2,826	5,368	4,892	11,296	3,645	15,04	
	2016	2,248	3,552	5,525	2,099	9,137	8,495	3,970	9,419	16,912	4,669	14,56	
Copiers	2013					3,000		560	1,750	1,800	2,000		
	2014			4,270	2,680	2,800	900		2,800	2,320	920	1,59	
	2015	960			1,200	9,240		5,740		5,880	22,900	1,20	
	2016	3,000		21,320		3,360		3,480	1,180	320	11,200	12,36	
Envelopes	2013	194		353	408	214	96	137	203	381	341	1,06	
	2014	17	386	194	202	418	222	510		670	456	51	
	2015	218	272	592	177	125	115	495	363	729	177	80	
	2016	320	11	517	158	339	82	58	135	396	430	51	
Fasteners	2013	37	12	48	102	13	45	24	86	95	52	6	
	2014		6	68	30	32	10	51	23	63	17	19	
	2015	8	72	8	99	21	32	92	67	89	184	19	
	2016	43	69	25	28	44	28	14	68	159	72	13	
Furnishings	2013	712	393	480	984	780	433	903	998	2,961	622	2,48	