

Cucumber Report

Jul 26, 2023, 1:08:01 PM

Start : Jul 26, 1:05:34.912 PM

End : Jul 26, 1:07:59.271 PM

Duration : 2 m 24.359 s

Features

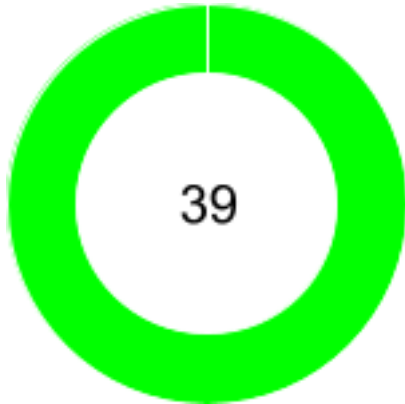
Scenarios

Steps

PASSED - 1
FAILED - 0
SKIPPED - 0

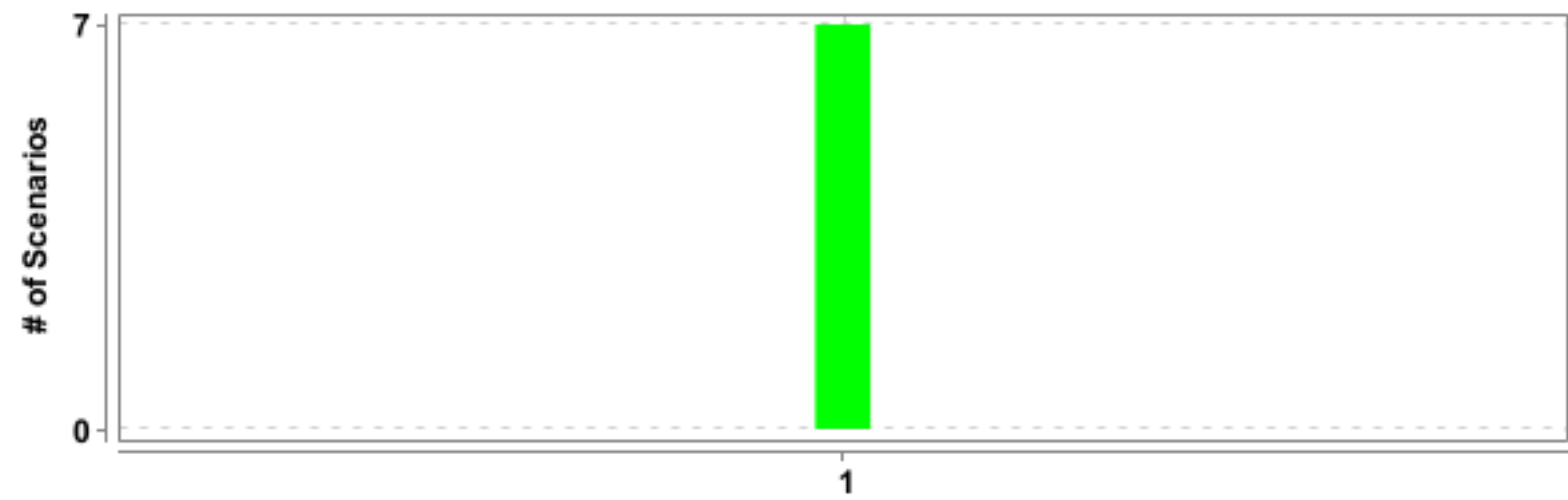
PASSED - 7
FAILED - 0
SKIPPED - 0

PASSED - 39
FAILED - 0
SKIPPED - 0

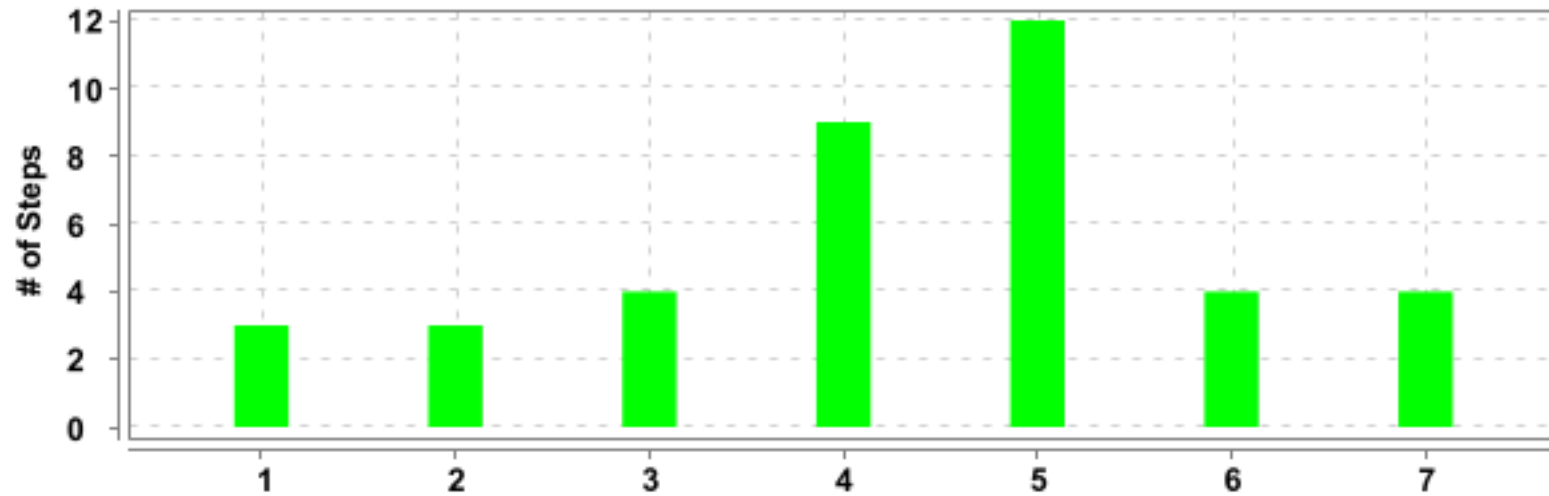


Feature		Scenario				Step			
Name	Duration	T	P	F	S	T	P	F	S
<u>Account information of Cyclos Web Application</u>	2 m 24.359 s	7	7	0	0	39	39	0	0

TAG	Scenario				Feature			
Name	T	P	F	S	T	P	F	S
@testcase1	1	1	0	0	1	1	0	0
@testcase2	1	1	0	0	1	1	0	0
@testcase3	1	1	0	0	1	1	0	0
@testcase4	1	1	0	0	1	1	0	0
@testcase5	1	1	0	0	1	1	0	0
@testcase6	1	1	0	0	1	1	0	0
@testcase7	1	1	0	0	1	1	0	0


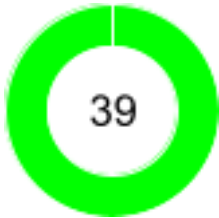


#	Feature Name	T	P	F	S	Duration
1	<u>Account information of Cyclos Web Application</u>	7	7	0	0	2 m 24.359 s

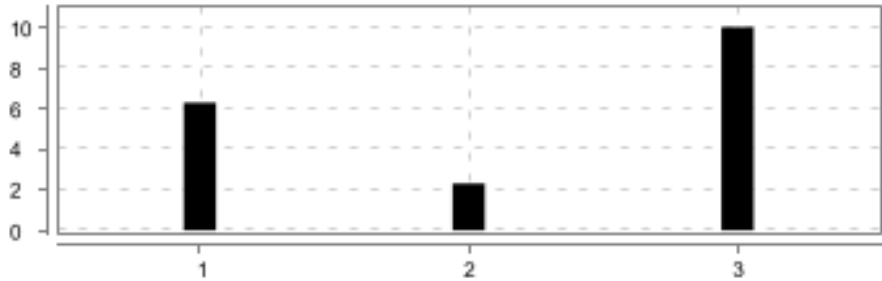



#	Feature Name	Scenario Name	T	P	F	S	Duration
1	<u>Account information of Cyclos Web Application</u>	<u>Banking Functionality of Cyclos Application</u>	3	3	0	0	23.770 s
2		<u>user check the current balance</u>	3	3	0	0	29.336 s
3		<u>user should check the payment history</u>	4	4	0	0	16.293 s
4		<u>print and export payments</u>	9	9	0	0	21.892 s
5		<u>Searching the payments</u>	12	12	0	0	24.302 s
6		<u>view payment details</u>	4	4	0	0	15.651 s
7		<u>payment details should be print</u>	4	4	0	0	13.052 s

Account information of Cyclos Web Application

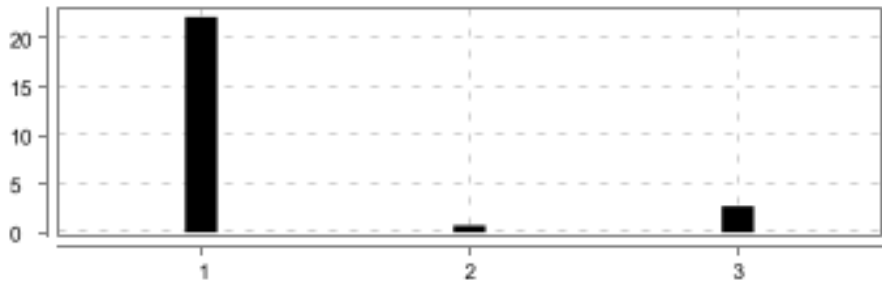

PASSED	DURATION - 2 m 24.359 s	Scenarios Total - 7 Pass - 7 Fail - 0 Skip - 0		Steps Total - 39 Pass - 39 Fail - 0 Skip - 0	
/ 1:05:34.912 PM // 1:07:59.271 PM /					

Banking Functionality of Cyclos Application

PASSED	DURATION - 23.770 s		Steps Total - 3 Pass - 3 Fail - 0 Skip - 0	
/ 1:05:34.922 PM // 1:05:58.692 PM /				
Account information of Cyclos Web Application				
@testcase1				

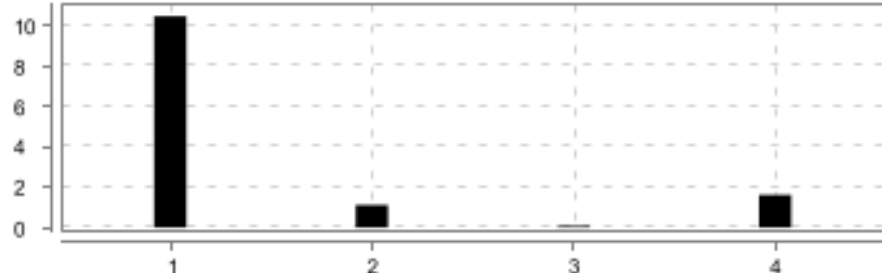

#	Step / Hook Details	Status	Duration
1	Given User login into Cyclos	PASSED	6.295 s
2	Then User should click on banking menu	PASSED	2.307 s
3	Then check the memberAccount	PASSED	10.021 s

user check the current balance

PASSED	DURATION - 29.336 s		Steps Total - 3 Pass - 3 Fail - 0 Skip - 0	
/ 1:05:58.708 PM // 1:06:28.044 PM /				
Account information of Cyclos Web Application				
@testcase2				

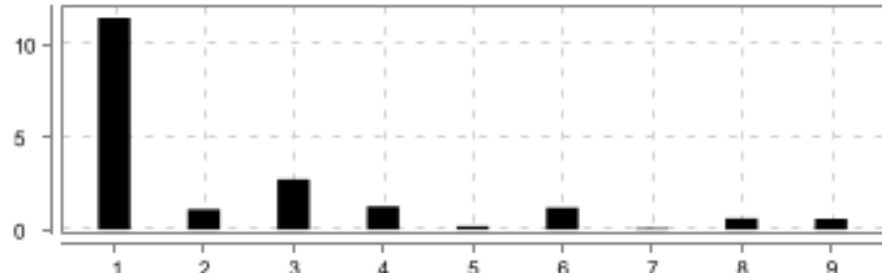

#	Step / Hook Details	Status	Duration
1	Given User login into Cyclos	PASSED	22.204 s
2	Then User should click on banking menu	PASSED	0.697 s
3	Then check member account balance	PASSED	2.690 s

user should check the payment history

PASSED	DURATION - 16.293 s		Steps Total - 4 Pass - 4 Fail - 0 Skip - 0	
/ 1:06:28.051 PM // 1:06:44.344 PM /				
Account information of Cyclos Web Application				
@testcase3				

#	Step / Hook Details	Status	Duration
1	Given User login into Cyclos	PASSED	10.458 s
2	Then User should click on banking menu	PASSED	1.119 s
3	And click on notifications	PASSED	0.080 s
4	Then able to see payment history	PASSED	1.619 s

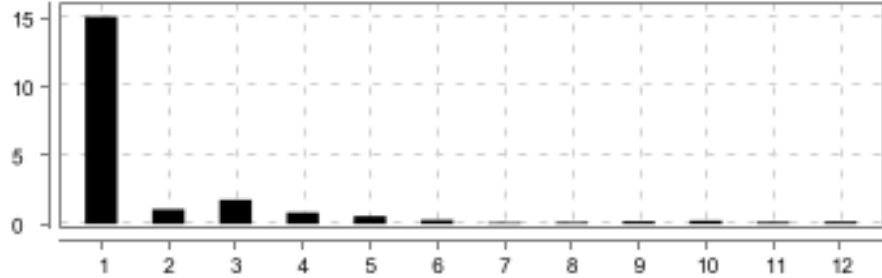

print and export payments

PASSED	DURATION - 21.892 s		<div>Steps</div> <div>Total - 9</div> <div>Pass - 9</div> <div>Fail - 0</div> <div>Skip - 0</div>	
/ 1:06:44.353 PM // 1:07:06.245 PM /				
Account information of Cyclos Web Application				
@testcase4				

#	Step / Hook Details	Status	Duration
1	Given User login into Cyclos	PASSED	11.426 s
2	Then User should click on banking menu	PASSED	1.098 s
3	Then should click payment to users	PASSED	2.718 s

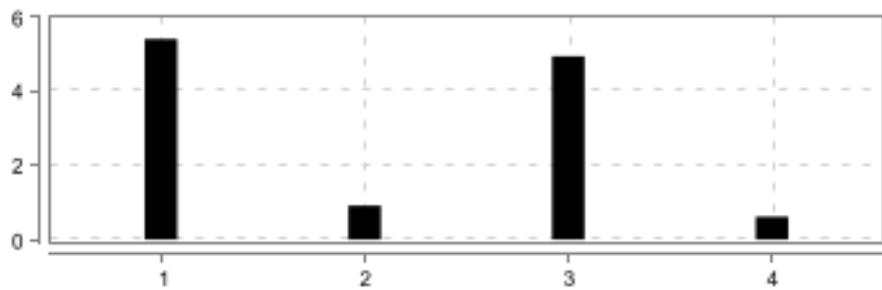

#	Step / Hook Details	Status	Duration
4	Then select one user from userlist and select a user	PASSED	1.244 s
5	And Enter amount	PASSED	0.176 s
6	Then click anyOption from Scheduling	PASSED	1.177 s
7	And click on Next button	PASSED	0.075 s
8	Then click on confirm	PASSED	0.594 s
9	Then click on print to download	PASSED	0.588 s

Searching the payments

PASSED	DURATION - 24.302 s		Steps Total - 12 Pass - 12 Fail - 0 Skip - 0	
/ 1:07:06.253 PM // 1:07:30.555 PM /				
Account information of Cyclos Web Application				
@testcase5				

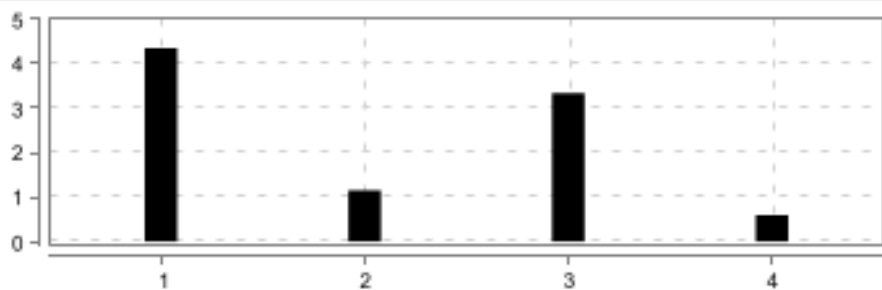

#	Step / Hook Details	Status	Duration
1	Given User login into Cyclos	PASSED	15.106 s
2	Then User should click on banking menu	PASSED	1.065 s
3	And click the showfilter button	PASSED	1.768 s
4	And select a user from userlist	PASSED	0.832 s
5	Then click on period menu and select any option	PASSED	0.562 s
6	And select description and enter content	PASSED	0.299 s
7	Then click on from amount and enter value	PASSED	0.091 s
8	Then click on to amount and enter value	PASSED	0.126 s
9	And click on filter and select one option	PASSED	0.189 s
10	Then click on transaction number and enter value	PASSED	0.240 s
11	And click on direction and select one option	PASSED	0.137 s
12	Then click on orderby and select one option	PASSED	0.177 s

view payment details

<div>PASSED</div> <div>DURATION - 15.651 s</div>		<div></div>	<div>Steps</div> <div>Total - 4</div> <div>Pass - 4</div> <div>Fail - 0</div> <div>Skip - 0</div>	<div></div>
<div>/ 1:07:30.561 PM // 1:07:46.212 PM /</div>				
<div>Account information of Cyclos Web Application</div>				
<div>@testcase6</div>				

#	Step / Hook Details	Status	Duration
1	Given User login into Cyclos	PASSED	5.406 s
2	Then User should click on banking menu	PASSED	0.911 s
3	When click a user from Account summary	PASSED	4.942 s
4	Then payment details should be display	PASSED	0.613 s

payment details should be print

<div>PASSED</div>	<div>DURATION - 13.052 s</div>	<div></div>	<div><div>Steps</div><div>Total - 4</div><div>Pass - 4</div><div>Fail - 0</div><div>Skip - 0</div></div>	<div></div>
<div>/ 1:07:46.219 PM // 1:07:59.271 PM /</div>				
<div>Account information of Cyclos Web Application</div>				
<div>@testcase7</div>				

#	Step / Hook Details	Status	Duration
1	Given User login into Cyclos	PASSED	4.348 s
2	Then User should click on banking menu	PASSED	1.148 s
3	When click any user from account summary	PASSED	3.334 s
4	Then print the transferDetails	PASSED	0.596 s
	PassAccount Information details		