



HR report



N
A
V
I
G
A
T
I
O
N



Total jobs
9101

Employees
8998

Males
5331

Females
3667

Vacant jobs
103

year

All



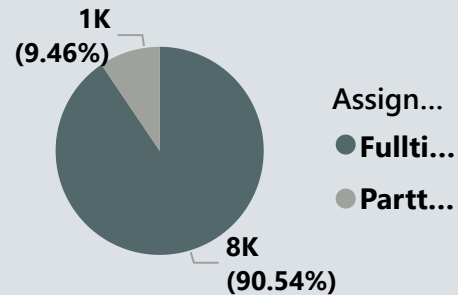
Total salaries
\$658.8M

Max salaries
\$303.1K

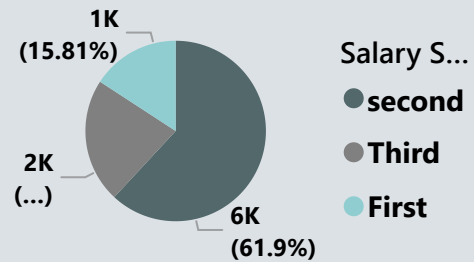
Min salary
\$7.2K

Avarage
\$72.4K

catagory

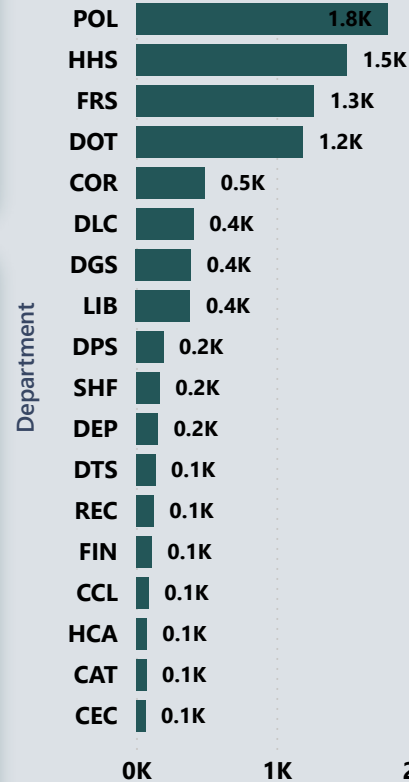


Employees by Salary Segment

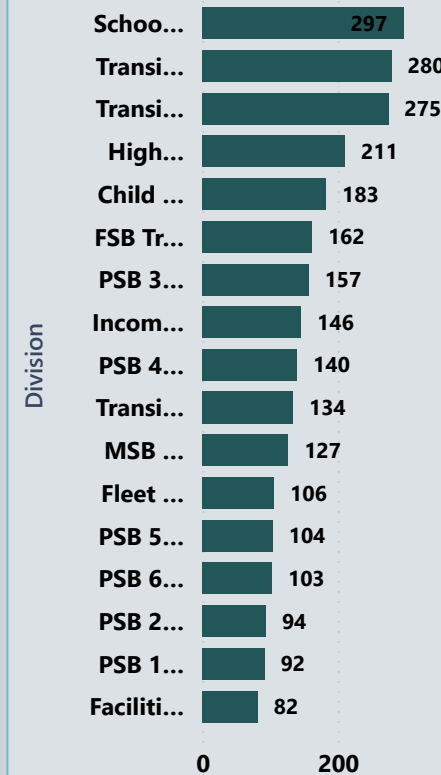


you can select Department/Divisionas a filter


Employees by Department



Employees by Division



Employees by Title





NAVIGATION



HR report



12

Avg.offer period

9

Avg.Acceptance pe...

9

Avg.Security period

11

Avg.Hire period

79

Avg.vacancy period

year

All

19

Avg.Interview period

9

Avg.posting period

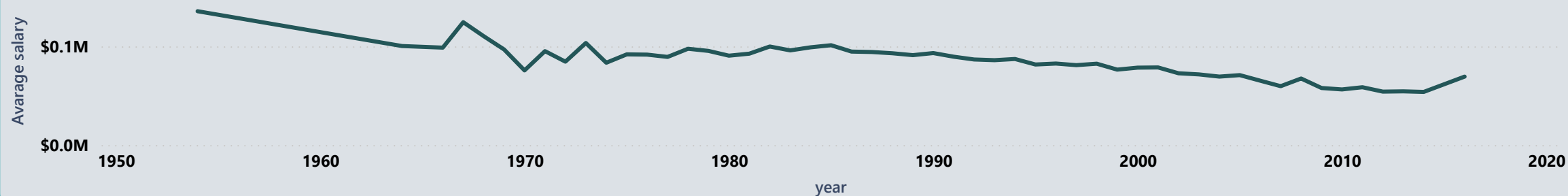
12

Avg.Budget period

total employees by year



Avarage salary by year





Key influencers

Top segments




When is Average of Salary more likely to be

High

?

We found 3 segments and ranked them by Average of Average of Salary and population size. Select a segment to see more details.



	Segment 1	Segment 2	Segment 3
Average of Average of Salary	\$97.38K	\$85.27K	\$84.81K
Population count	1124	880	1134