

2

1

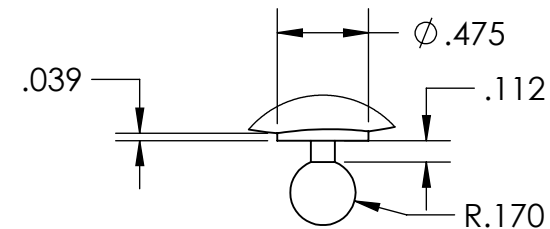
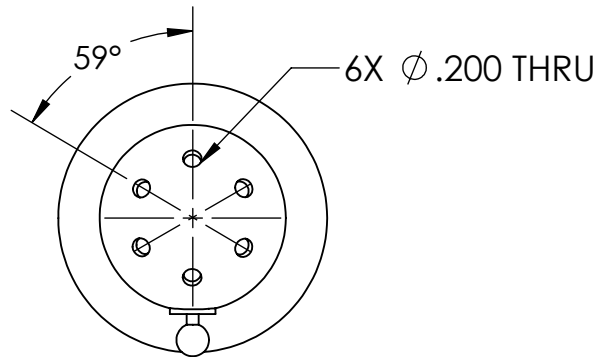
B

B

A

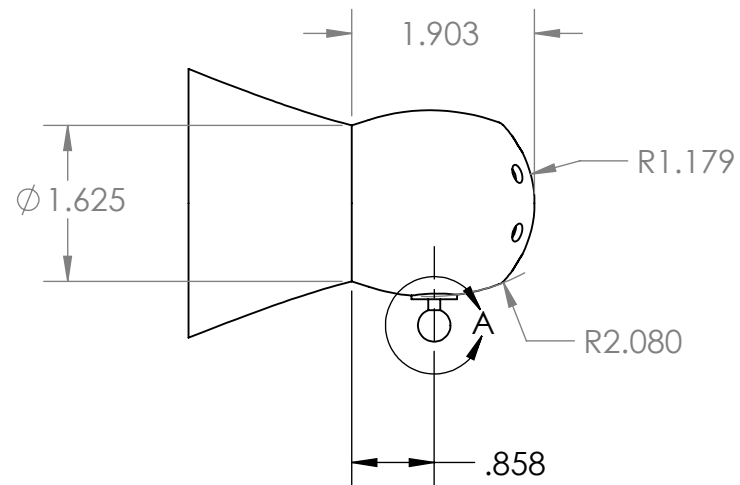
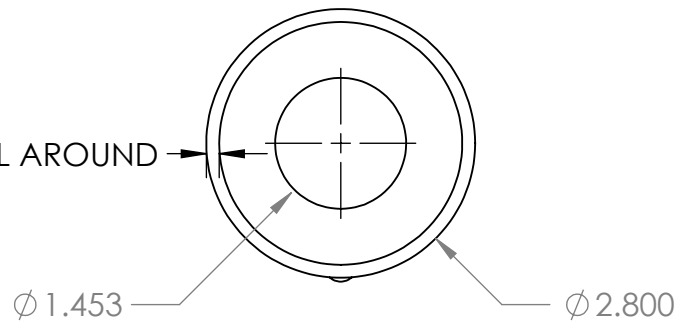
A

REVISIONS				
ZONE	REV.	DESCRIPTION	DATE	APPROVED



DETAIL A
SCALE 1 : 1

.135 SHELL ALL AROUND



PROPRIETARY AND CONFIDENTIAL
THE INFORMATION CONTAINED IN THIS DRAWING IS THE SOLE PROPERTY OF <KOR GLASS>. ANY REPRODUCTION IN PART OR AS A WHOLE WITHOUT THE WRITTEN PERMISSION OF <INSERT COMPANY NAME HERE> IS PROHIBITED.

		INTERPRET GEOMETRIC TOLERANCING PER: Y14.5
		MATERIAL Chrome Stainless Steel
NEXT ASSY	USED ON	FINISH NONE
APPLICATION		DO NOT SCALE DRAWING

KOR GLASS

TITLE:

LENS

SIZE	DWG. NO.	REV
A	DRFT41- FINAL 9	
SCALE: 1:2	WEIGHT: 0.79	SHEET 1 OF 1

2

1