

一、(2分)

1. ()
2. ()
3. ()
4. ()
5. ()

二、(1 分)

1. () ()
()
2. ()
()
3. ()
4. ()
5. ()

6. ()
7. ()
8.
$$\begin{array}{r} () \\ \hline () \end{array}$$

$$\begin{array}{r} () \\ \hline \end{array}$$

=()
9. ()
10. ()
()
()
11. () ()
12. ()

三、(2分)


1. () 2. ()
3. () 4. ()
5. () 6. ()

四、(2分)


-
- A diagram showing a 2x2 grid of regions labeled (1) through (6). The regions are defined by three horizontal and three vertical blue lines. The labels are: (1) top-left, (2) top-right, (3) middle-left, (4) middle-right, (5) bottom-left, and (6) bottom-right.


五、(2分)

1. 

2. 

六、(2分)

1. 

2. 

七、(2分)

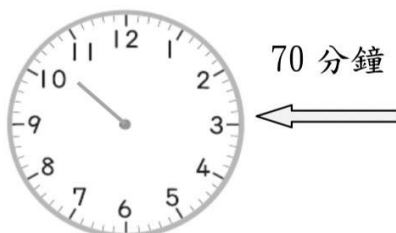
(1)

1. () 2. ()

3. () 4. ()


5. () 6. ()


(2)填填看，並在鐘面上畫出分針的位置。





()時()分 ()時()分

八、(3分)

1. 

2. 

3. 

4. 

5. 