

Luma Pendant 2025

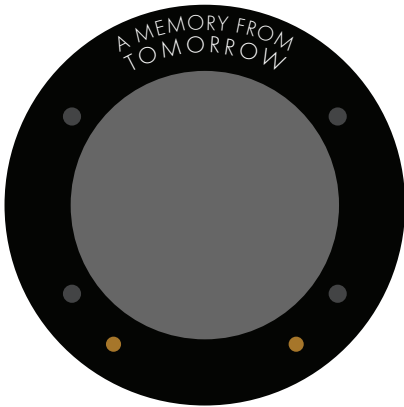
Art By Ray Perfetti

ART

FRONT



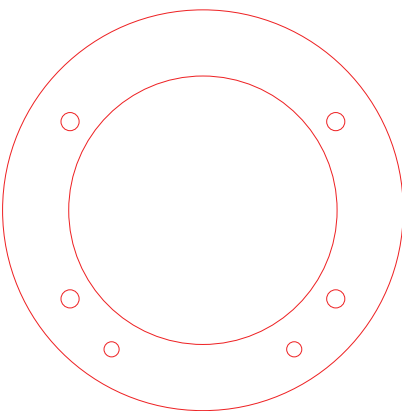
BACK



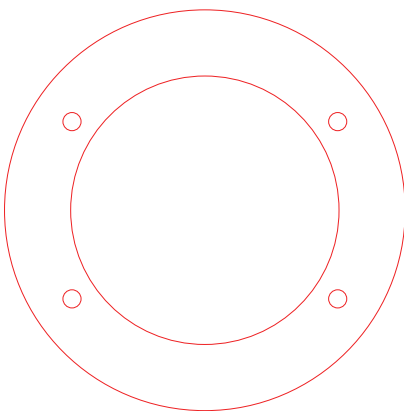
SHAPES

Exact Dimensions

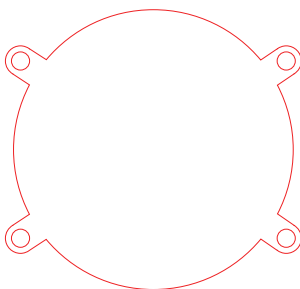
FRONT



BACK



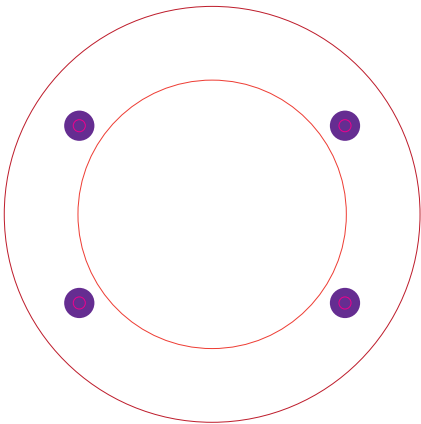
INNER LAYERS



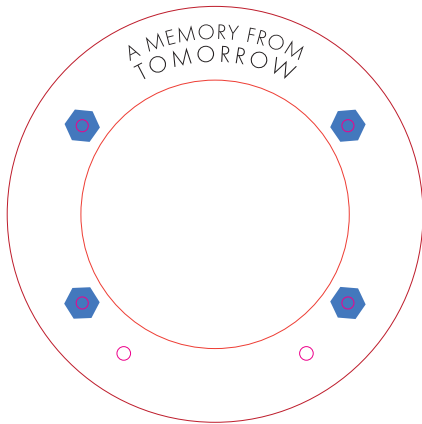
PRINT READY

Hoboken Makerspace Glowforge Pro

FRONT



BACK



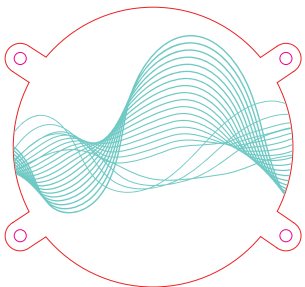
Outer Diameter
55mm

Inner Diameter
35.5mm

Laser Settings

	Size	Power	Speed	Lines	Passes
Screw Hole	1.6 mm	FULL	115	-	1
Button Hole	1.8 mm	FULL	115	-	1
Countersync Divot	4.0 mm	100	400	170	2
Nut Divot	4.7 mm	100	375	170	2
Cut		FULL	115	-	1
Etch		70	544	270	1

INNER LAYERS



Laser Settings

	Size	Power	Speed	Lines	Passes
Screw Hole	1.6 mm	FULL	115	-	1
Etch		70	544	270	1