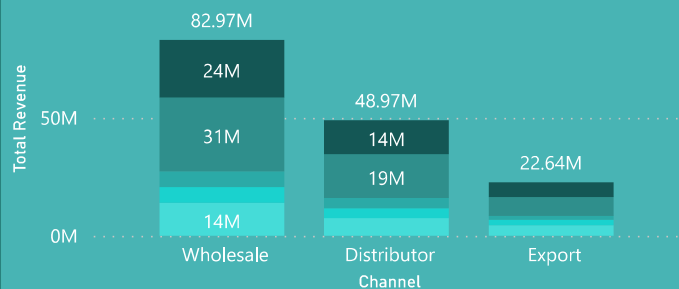


Sales ANALYSIS

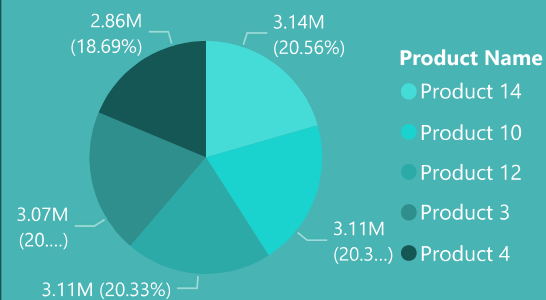
Profit	Total Revenue	Order Quantity	Total Cost	Average Delivery Days
57.79M	154.57M	68K	96.78M	10.44

Total Revenue by Channel and Currency Code


Currency Code ● AUD ● EUR ● GBP ● NZD ● USD



Total Revenue by Product Name



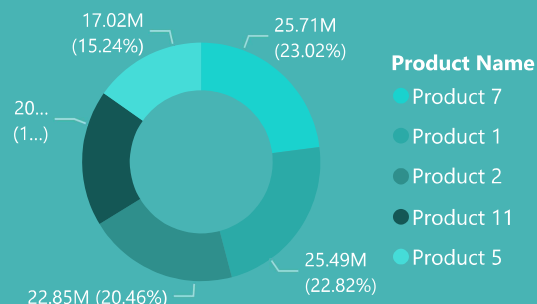
Order Quantity by Warehouse Code



Total Revenue by Customer Names

Medline	OUR Ltd	Apotheca,...
4.08M	3.68M	
Pure Group	Eminence Corp	
3.82M	3.64M	3.61M

Total Revenue by Product Name



Total Revenue by City

