

Credit Card Transaction Report

Q4 Q3 Q2 Q1

Week_Start_Date

All

F

M

Silver

Blue

Gold

Platinum

Med

Low

High

Revenue

55M

Total Amount

45M

Trans Amount

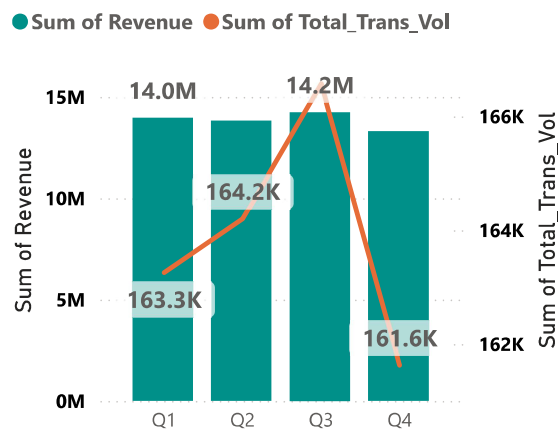
7.84M

Trans Count

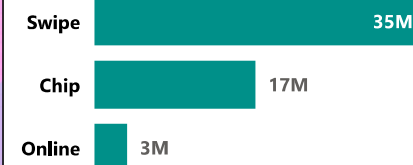
656K

Card_Category	Sum of Revenue	Sum of Total_Trans_Amt	Sum of Interest_Earned
Blue	46139398	36957875	6495888
Silver	5586332	4586746	812081
Gold	2454072	2024078	373784
Platinum	1135608	953314	161629
Total	55315410	44522013	7843382

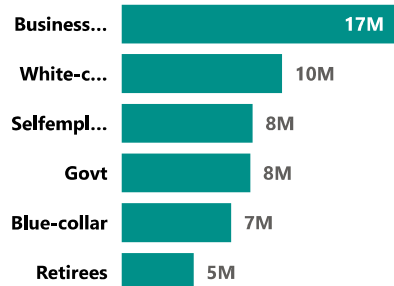
QTR Revenue and Total Trans Count



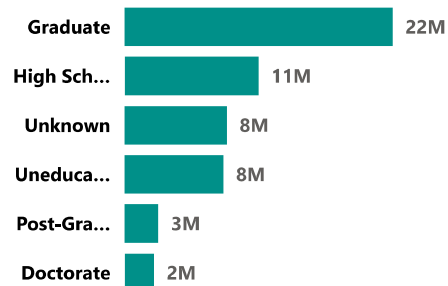
Revenue by Chip Used



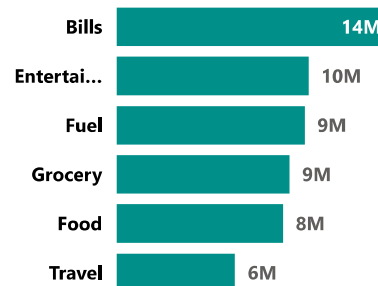
Revenue by Customer Job



Revenue by Education Level



Revenue by Exp Type



Revenue by Card Category

