








Name _____






WHAT LIVES HERE? • LEVEL A • 1

PICTURE CARDS

Instructions: Have students cut apart the picture cards and sort them into groups.

Name _____

 Trees	 Ground	 Water

WHAT LIVES HERE? • LEVEL A • 2




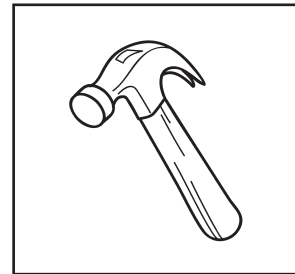






SKILL: CLASSIFY INFORMATION

Instructions: Read the headings with students. Have them cut out the pictures at the bottom of the page and paste them in the correct column.

Name _____

H h



WHAT LIVES HERE? • LEVEL A • 3

SKILL: INITIAL CONSONANT Hh

Instructions: Name the pictures with students and have them listen to the initial sound in each word. Then have them write the letter *Hh* on the line below each picture that begins with the /h/ sound.

Name _____



WHAT LIVES HERE? • LEVEL A • 4



A	frog	deer	A
here	lives	here	lives

SKILL: PERIODS

Instructions: Read each word in the boxes aloud to students. Have them use the words to write a sentence about each picture.