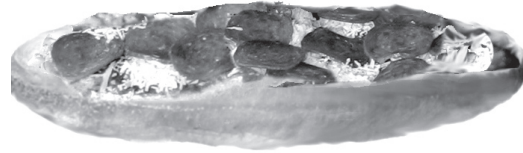

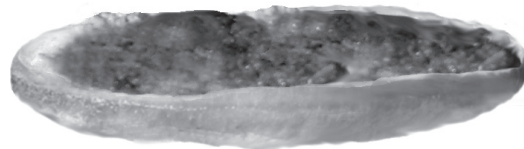


Name \_\_\_\_\_



MAKING PIZZA • LEVEL E • 1A



Put on the sauce.

Put on the cheese.

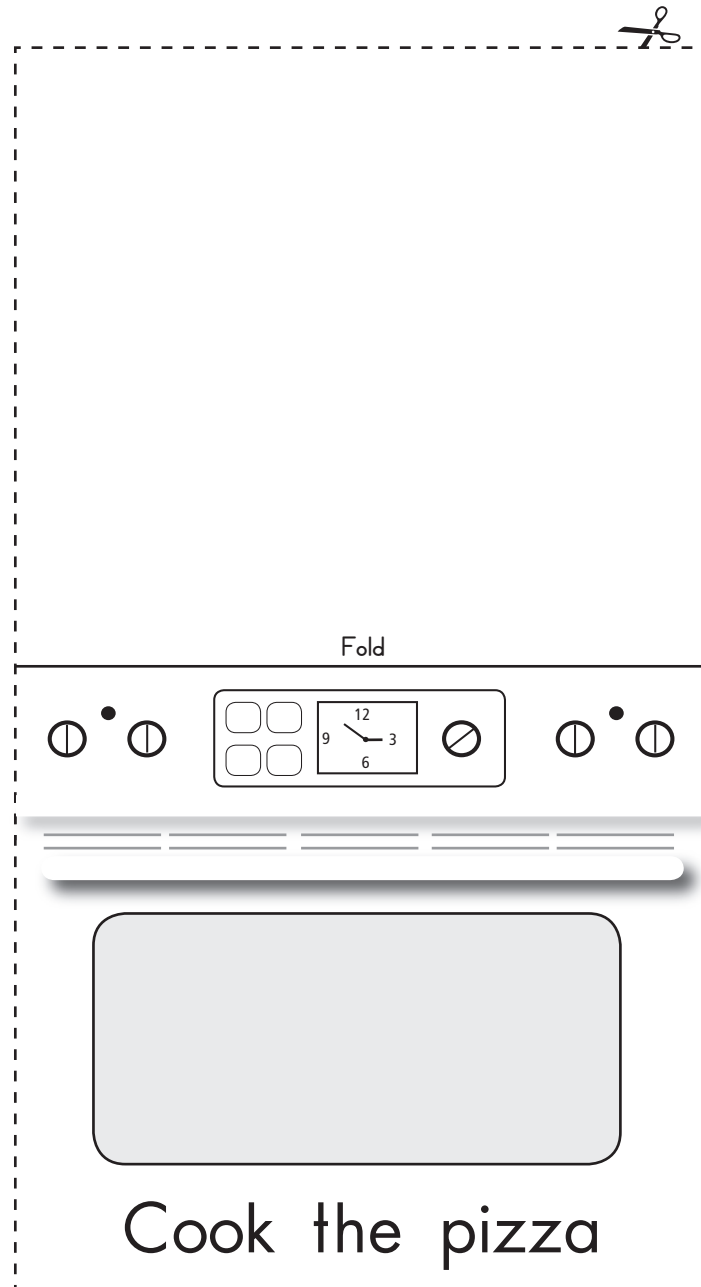
Put on the pepperoni.

Get out the bread.

SKILL: SEQUENCE EVENTS

**INSTRUCTIONS:** Have students cut out the pictures and sentences on both pages. Then ask students to paste the sentences on the appropriate picture. Have them use the pictures to tell how to make a pizza in the correct order. The last step should be placing the pizza pages in the oven.

Name \_\_\_\_\_



Name \_\_\_\_\_

1. I love to eat pizza \_\_\_\_\_

2. Oh, no, the bread fell \_\_\_\_\_

3. We need cheese \_\_\_\_\_

4. We need sauce \_\_\_\_\_

5. Pizza is the best food \_\_\_\_\_



\_\_\_\_\_

-----

\_\_\_\_\_

-----

\_\_\_\_\_

-----

\_\_\_\_\_

-----

\_\_\_\_\_

-----

**INSTRUCTIONS:** Read each sentence with students. Have students place either a period or an exclamation mark at the end of each sentence. Then have them read the sentences to a partner using the punctuation they chose. Encourage them to write an original sentence using an exclamation mark on the lines provided.