

# Dashboard Vendas

## Integração Power BI e Banco de dados PostgreSQL

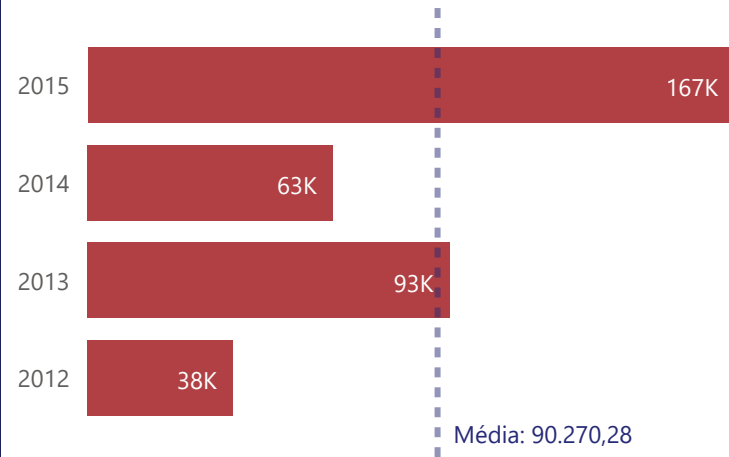
Total de Venda

361,08K

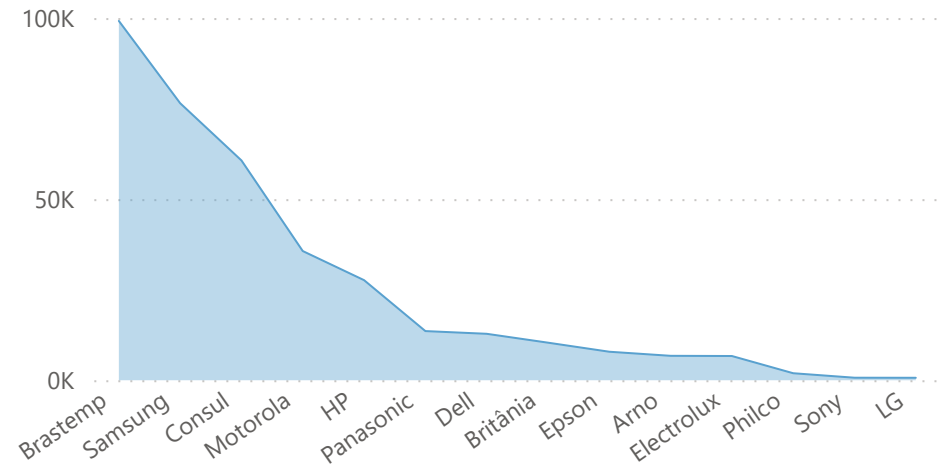
Média Venda

790,11

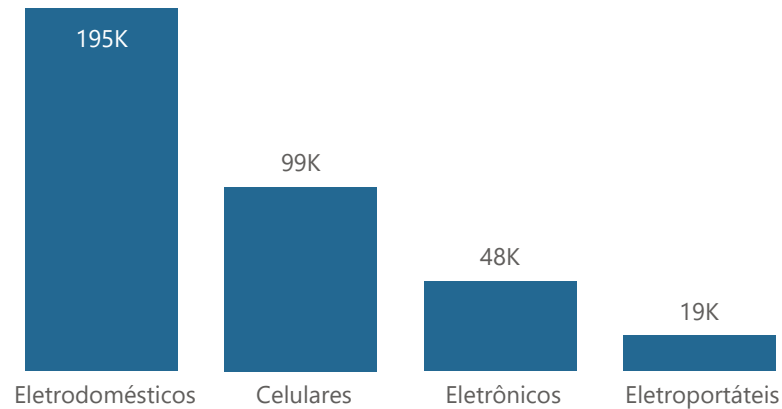
Valor de Venda x Ano



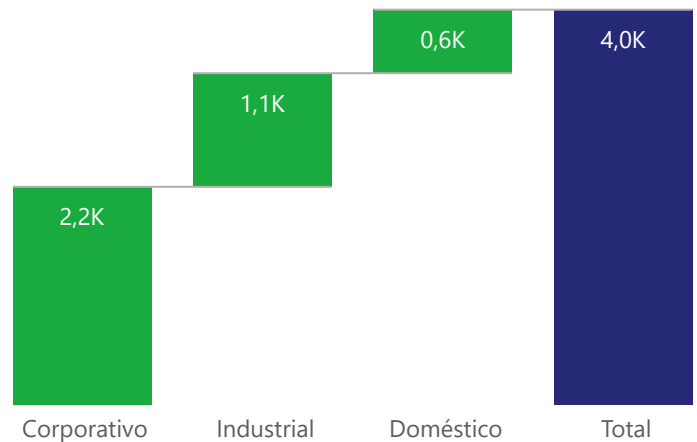
Valor Venda x Marca



Valor Venda x Categoria



Média de Venda x Segmento



### Key influencers

### Top segments



What influences VALOR\_VENDA to

Increase



?

When...

...the average of VALOR\_VENDA increases by

NOME\_PRODUTO is Samsung Galaxy 8

3,19K

MARCA is Samsung

2,07K

CATEGORIA is Celulares

1,47K

NOME\_PRODUTO is Notebook Dell 8 GB

503,3

MARCA is Dell

503,3

MARCA is Motorola

469,7

NOME\_PRODUTO is

469,7