

ASSETS TRENDS DASHBOARD

Date

Department

Tag

Asset Count

Risk Score

1/31/2023



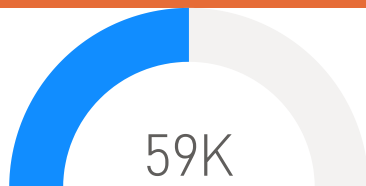
5/21/2023



All



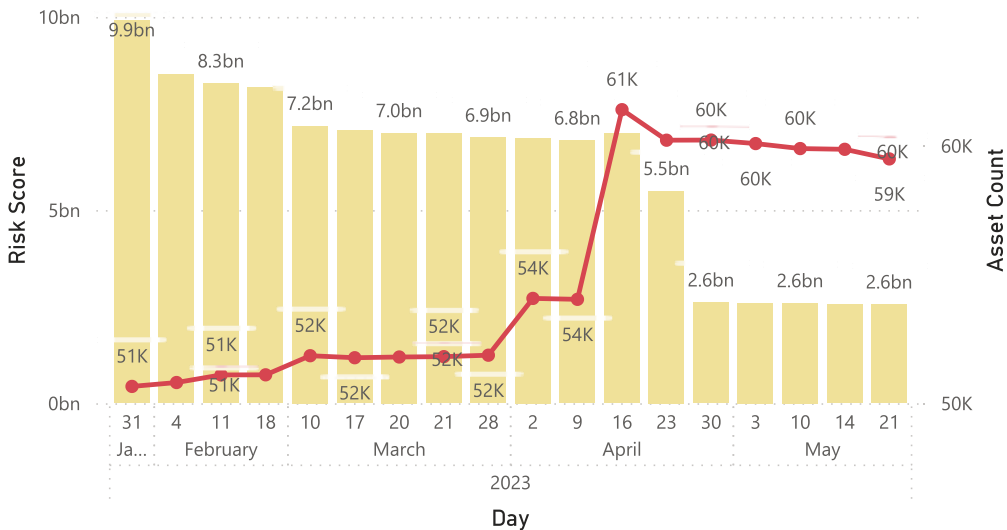
All



3bn

Asset Count / Risk Score

● Risk Score ● Asset Count



Tabular View

Date	Group Name	Asset Count	Risk Score
Sunday, May 21, 2023	Perimeter Epic MyChart	4	234,537
Sunday, May 21, 2023	Endpoints (Windows 98)	6	8,413
Sunday, May 21, 2023	Servers (Windows 2003)	9	2,512,074
Sunday, May 21, 2023	Endpoints (Windows Vista)	18	55,026
Sunday, May 21, 2023	Sectra Assets	32	1,202,877
Sunday, May 21, 2023	Endpoints (Windows 11)	45	132,763
Sunday, May 21, 2023	Endpoints (Windows XP)	75	226,570
Sunday, May 21, 2023	Endpoints (MacOS)	79	8,717,536
Sunday, May 21, 2023	DMZ	100	11,487,743
Sunday, May 21, 2023	Log4j	126	7,325,038
Sunday, May 21, 2023	Epic Assets	178	11,418,978
Sunday, May 21, 2023	Patch Group (Test Week 1)	207	27,269,121
Sunday, May 21, 2023	Patch Group (Prod Week 3)	216	62,358,711
Sunday, May 21, 2023	Servers (Database)	223	66,093,397
Sunday, May 21, 2023	Patch Group (Prod Week 4)	225	61,637,826
Sunday, May 21, 2023	TCLIPA English App	247	2,679,734
Total	Carbon Black Installed		109,017,588,646

VULNERABILITY TRENDS DASHBOARD

Date

1/31/2023

5/21/2023

Department

All

Tag

All

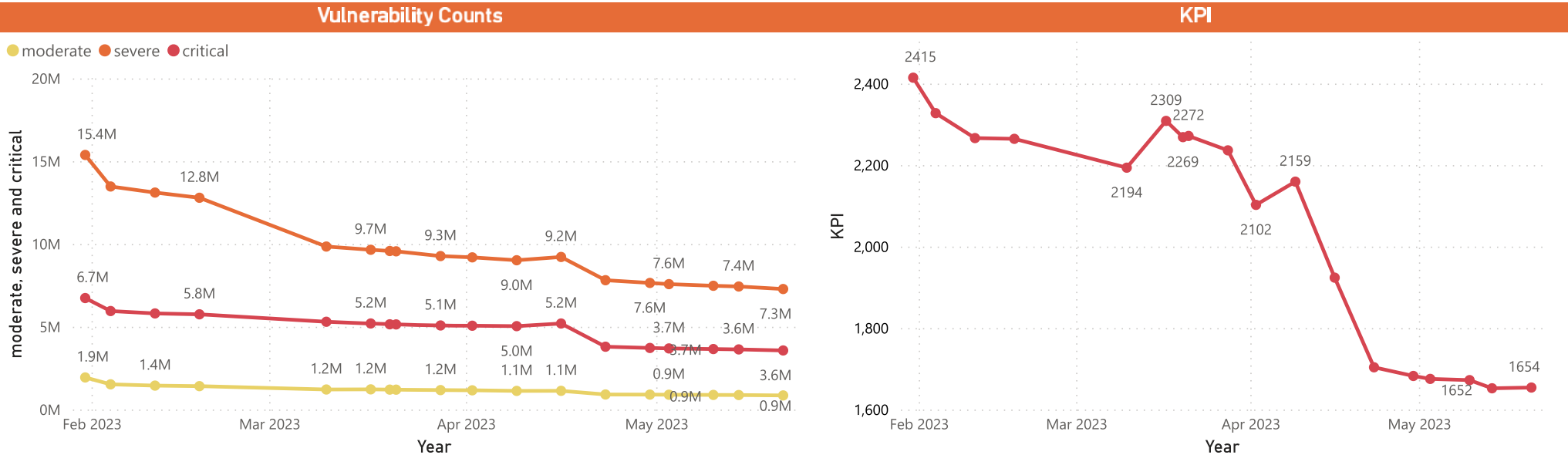
Asset Count

Critical Vulnerabilities

KPI

TARGET KPI

59407143K1,6542000





VULNERABILITY TRENDS DASHBOARD

Department

Tag

Asset Count

Critical Vulnerabilities

KPI

TARGET KPI

DMZ

All

99

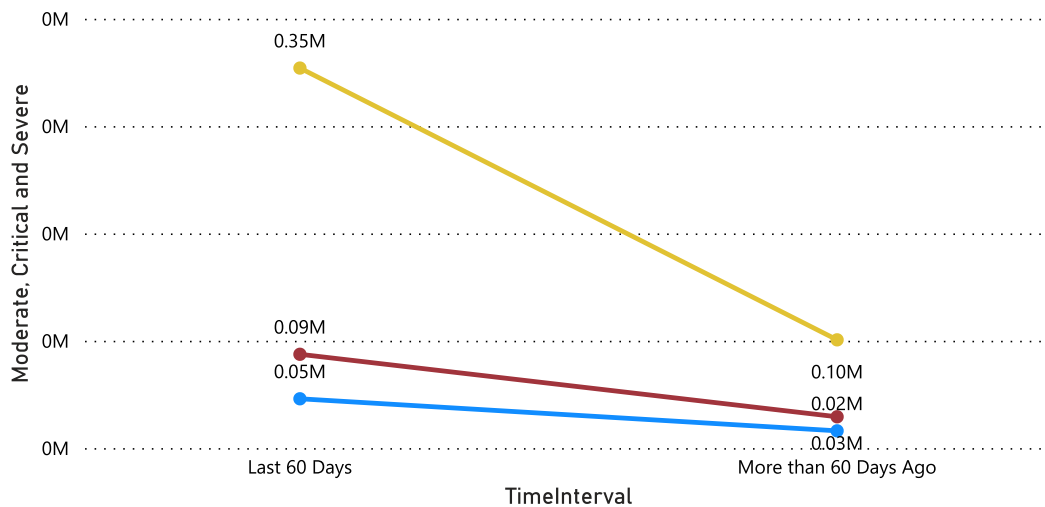
5269

53

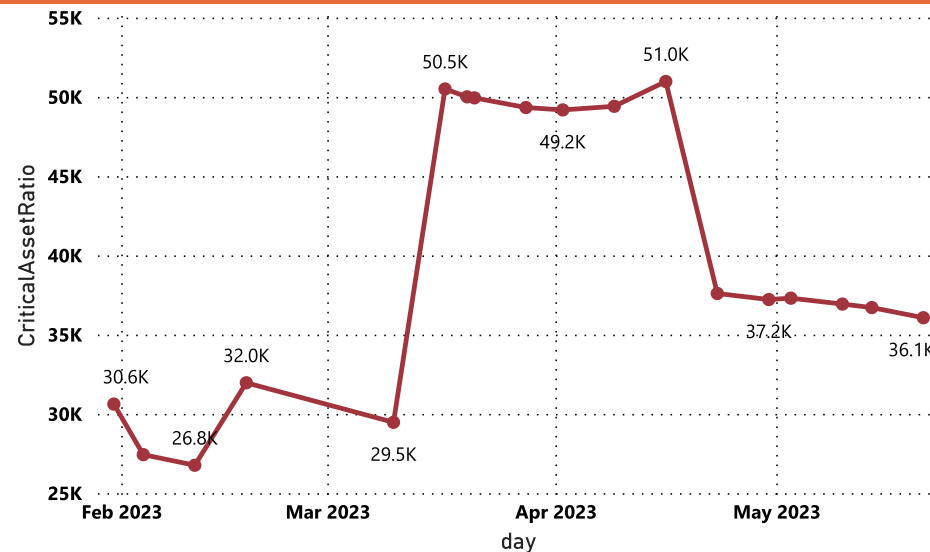
2000

Vulnerability Counts

Moderate Critical Severe



KPI



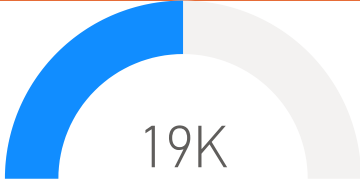
EXPLOIT VULNERABILITY DASHBOARD

DateDepartmentTagAverage of exploitsMalware Kits

1/31/20235/21/2023

All

All

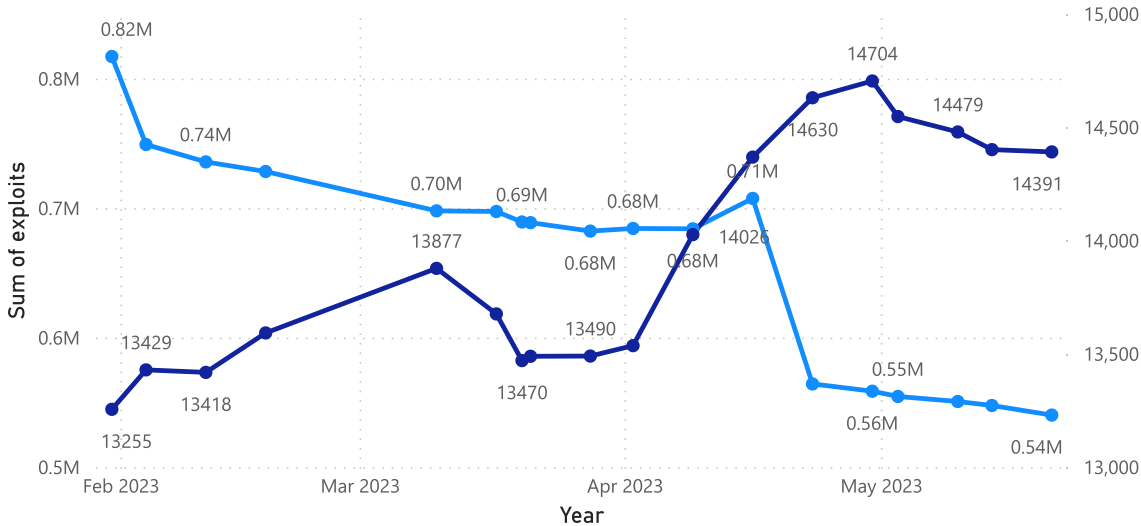


19K

410

GraphTabular View

Sum of exploitsSum of malware_kits



Year	Month	Day	tag_name	exploits	malware kits
2023	January	31	Carbon Black Installed	80818	1531
2023	January	31	Citrix	5110	94
2023	January	31	DMZ	1342	19
2023	January	31	Endpoints (MacOS)	0	0
2023	January	31	Endpoints (Windows 10 22H2)	187908	2092
2023	January	31	Endpoints (Windows 10)	220282	2368
2023	January	31	Endpoints (Windows 11)	82	0
2023	January	31	Endpoints (Windows 7)	2732	113
2023	January	31	Endpoints (Windows 98)	8	0
2023	January	31	Endpoints (Windows Vista)	2	0
2023	January	31	Endpoints (Windows XP)	38	0
2023	January	31	Endpoints (Windows)	223144	2481
2023	January	31	Epic Assets	640	28
2023	January	31	Linux Devices	3969	14
2023	January	31	Log4j	2192	131
2023	January	31	Network Devices	135	0
Total				11877553	250778



CRITICAL VULNERABILITY DRILL DOWN DASHBOARD

Date	Department	Group Name	Asset Count	Critical Vulnerabilities	KPI
------	------------	------------	-------------	--------------------------	-----

5/21/2023 5/21/2023

All

All

21,411

4M

167

▶ Send Email

Tabular View

Asset	OS	Critical Count	KPI	IP Address	Assets	Risk Score	Exploits	
⊕ Citrix	Microsoft Windows	47677	104.10	10.0.0.209/32	458	69,363,009.65	5963	7-2
⊕ DMZ	Microsoft Windows 10 1803	5269	57.27	10.0.0.137/32	92	2,398,039.52	1196	acr
⊕ Endpoints (MacOS)	Apple Mac OS X 10.7.4	2	1.00	10.131.136.6/32	2	181.91	0	chu
⊕ Endpoints (Windows 10 22H2)	Microsoft Windows 10 22H2	688357	52.71	10.0.0.100/32	13060	47,693,046.92	297546	7-2
⊕ Endpoints (Windows 10)	Microsoft Windows 10	967892	67.44	10.0.0.10/32	14351	65,553,104.48	326159	7-2
⊕ Endpoints (Windows 11)	Microsoft Windows 11 21H2	886	19.69	10.0.0.126/32	45	48,621.37	166	acr
⊕ Endpoints (Windows 7)	Microsoft Windows 7	12101	161.35	10.128.146.76/32	75	4,238,571.88	2161	acr
⊕ Endpoints (Windows Vista)	Microsoft Windows Vista Home, Premium Edition	2	1.00	10.128.40.169/32	2	1,171.30	0	wii
⊕ Endpoints (Windows XP)	Microsoft Windows XP	98	2.80	10.128.16.127/32	35	78,547.89	140	api
⊖ Endpoints (Windows)	Microsoft Windows 10	980979	67.62	10.0.0.10/32	14508	69,920,016.92	328626	7-2
⊖	Microsoft Windows XP	13	1.30	10.128.16.197/32	10	10,526.00	6	ba
⊖ 045901210651.tuh.tuhs.prv	Microsoft Windows 10 22H2	16	16.00	192.168.1.159/32	1	1,216.08	24	mi
Microsoft CVE-2017-0108: Windows Graphics Component Remote Code Execution Vulnerability	Microsoft Windows 10 22H2	1	1.00	192.168.1.159/32	1	75.90	6	ms
Microsoft CVE-2017-0281: Microsoft Office Remote Code Execution Vulnerability	Microsoft Windows 10 22H2	1	1.00	192.168.1.159/32	1	72.02	0	ms
Microsoft CVE-2017-0283: Windows Uniscribe Remote Code Execution Vulnerability	Microsoft Windows 10 22H2	1	1.00	192.168.1.159/32	1	74.99	1	ms
Microsoft CVE-2017-11786: Skype for Business Elevation of Privilege Vulnerability	Microsoft Windows 10 22H2	1	1.00	192.168.1.159/32	1	70.33	0	ms
Total	Apple Mac OS X 10.7.4	3096957	170.31	10.0.0.10/32	18184	892,045,205.56	1021842	7-2

Owner Assets Dashboard

Generate Email

Date

Owner Groups tags

Owners

Asset Count

KPI

1/31/2023



5/21/2023



All



All



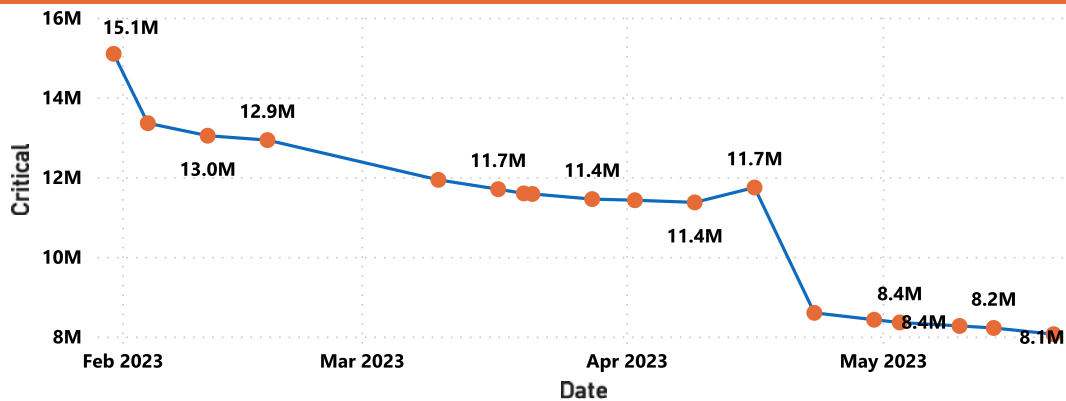
134K

8M

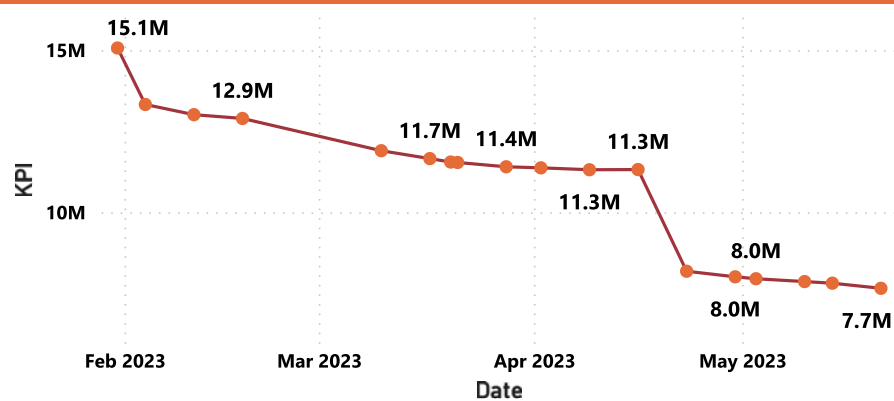
Tabular View

Last scanned	IP	owner	risk_score	host_name	exploits	critical	asset_count	os	KPI
Sunday, May 21, 2023		Endpoints (Windows 10 22H2)	3,497	FC8QRNMN3	0	4	1	Microsoft Windows 10 22H2	4
Sunday, May 21, 2023		Endpoints (Windows 10)	3,497	FC8QRNMN3	0	4	1	Microsoft Windows 10 22H2	4
Sunday, May 21, 2023		Endpoints (Windows)	3,497	FC8QRNMN3	0	4	1	Microsoft Windows 10 22H2	4
Sunday, May 21, 2023		Joshua.Seaton@tuhs.temple.edu	3,497	FC8QRNMN3	0	4	1	Microsoft Windows 10 22H2	4
Sunday, May 21, 2023		Juan.Ortiz@tuhs.temple.edu	3,497	FC8QRNMN3	0	4	1	Microsoft Windows 10 22H2	4
Sunday, May 21, 2023		Misc	3,497	FC8QRNMN3	0	4	1	Microsoft Windows 10 22H2	4
Total			5,432,681,223		2830550	8,057,228	134462		7,659,962

Critical Vulnerability



KPI



Owner Assets Dashboard

Generate Email

Group Name

Owners

Asset Count

KPI

Linux

Alexander.Kohr@tuhs.temple.edu

316

4K

Tabular View

Asset	OS	IP Address	Critical	KPI	Asset Count	Risk Score	Exploits
Linux	CentOS Linux	10.0.74.186/32	3,574	3,574	316	17,912,481	1883
Total	CentOS Linux	10.0.74.186/32	3,574	3,574	316	17,912,481	1883

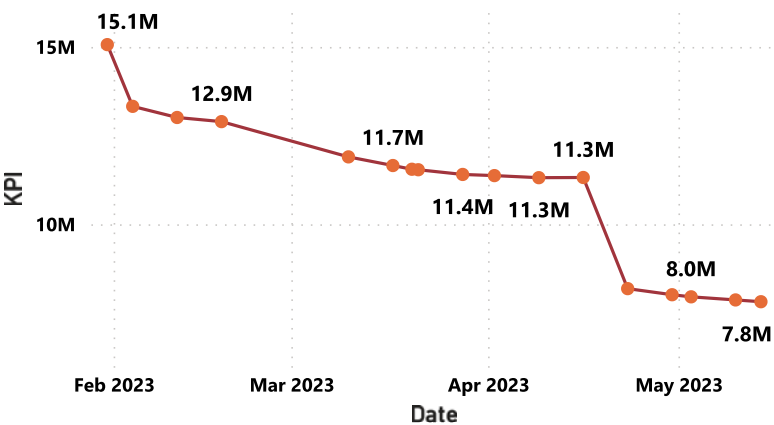
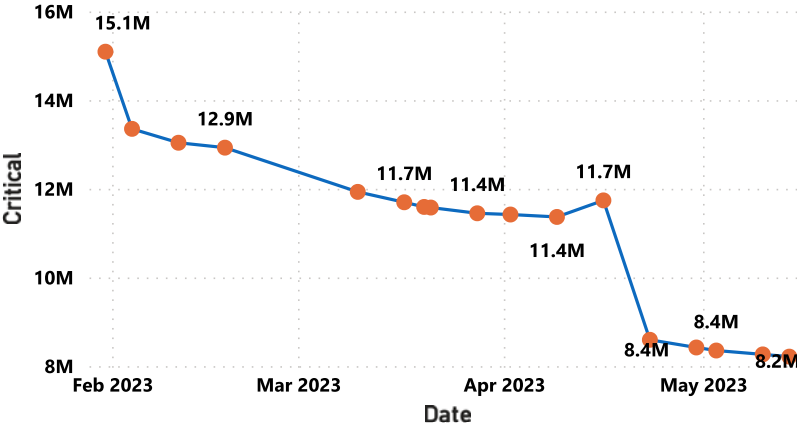
Date

Critical Vulnerability

KPI

1/31/2023

5/14/2023



Group Name Charts

All