

7

6

5

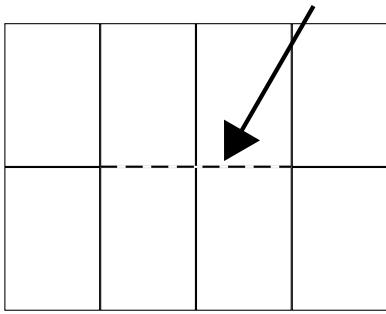
4

8

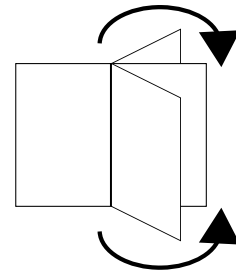
1

2

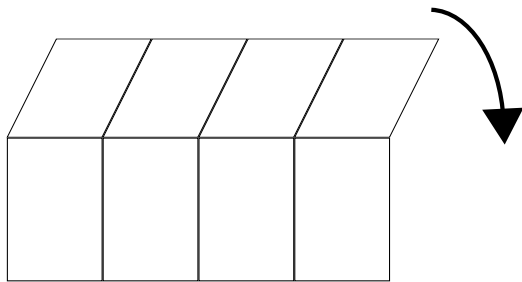
3



1. Cut along the dotted line.



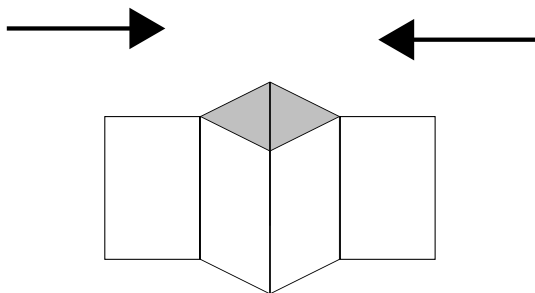
4. Fold those flaps down flat.



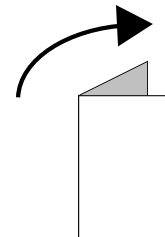
2. Fold top half over to the back.




5. Fold the left end....




3. Press the two ends together to open up the cut area...



...around the back



...and push them all the way together.



6. You now have an 8-page booklet.