
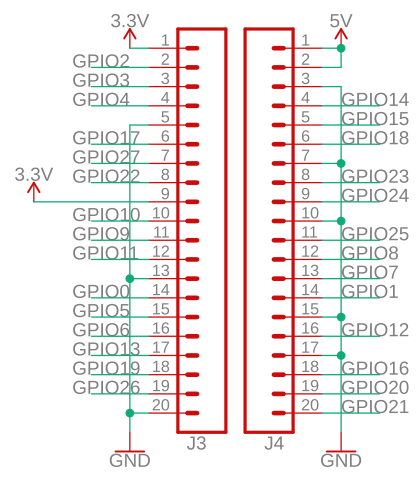


Right connector
(inside mount)



MFDEC Logo

Pi Zero sized LED-SHIM for Pi's 40-pin extension slot
(c) Andriy Golovnya

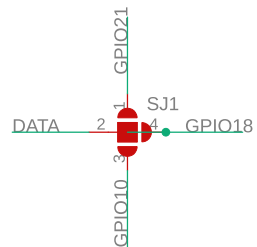
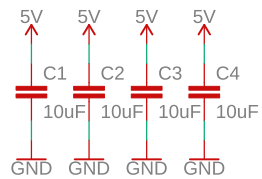
TITLE: LED-zero35-SHIM

Document Number: PI-LEDZ35S-0010

REV: 1.0

Date: 04-Sep-21 13:29

Sheet: 1/2



Following configurations are supported:

- GPIO18 for PWM mode (connected by default)
- GPIO21 for PCM mode
- GPIO10 for SPI mode



Pi Zero sized LED-SHIM for Pi's 40-pin extension slot
(c) Andriy Golovnya

TITLE: LED-zero35-SHIM

Document Number:
PI-LEDZ35S-0010

REV:
1.0

Date: 04-Sep-21 13:29

Sheet: 2/2