

HR ANALYTICS DASHBOARD

Human Resources

Research & Develo...

Sales

Count of
Employee

1413

Attrition

229

Attrition Rate

16.2%

Avg Age

37

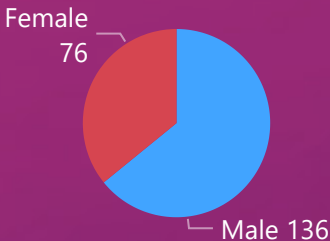
Avg Salary

6.5K

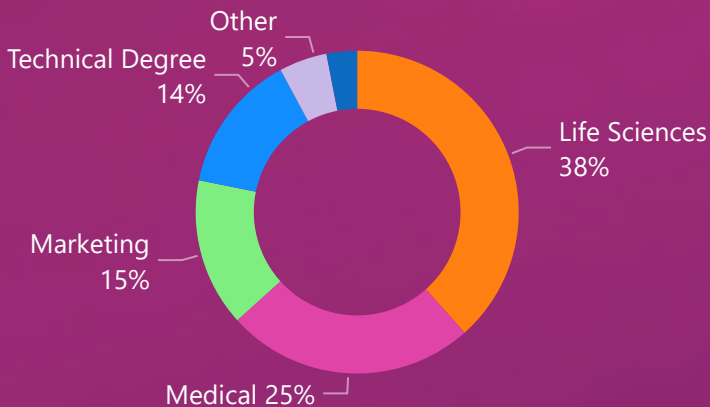
Years at
Company

7n

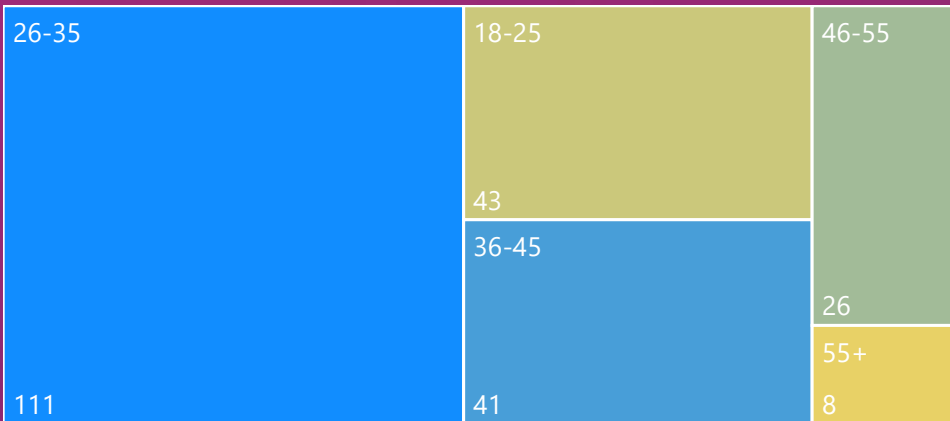
Attrition by Age



Attrition by Education



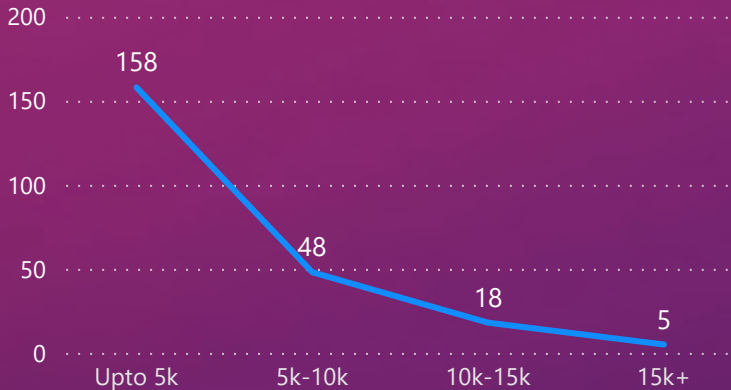
Attrition by Age



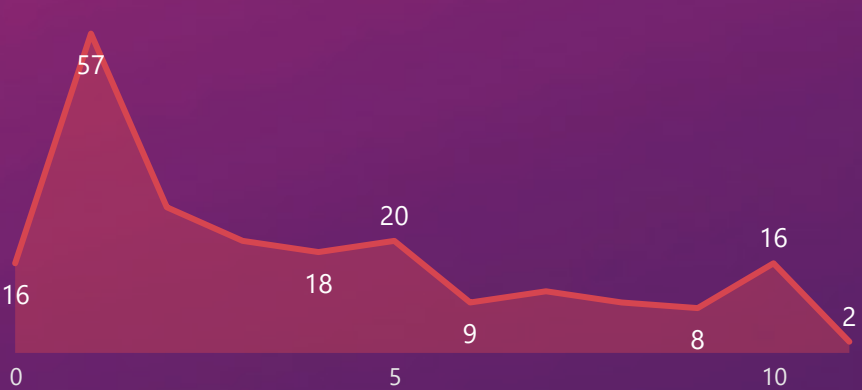
JobRole

| | 1 | 2 | 3 | 4 | Total |
|---------------------------|----|----|----|----|-------|
| Sales Representative | 7 | 10 | 9 | 7 | 33 |
| Sales Executive | 16 | 9 | 18 | 12 | 55 |
| Research Scientist | 11 | 10 | 14 | 9 | 44 |
| Research Director | 0 | 1 | 1 | 0 | 2 |
| Manufacturing Director | 2 | 2 | 3 | 2 | 9 |
| Manager | 1 | 2 | 1 | 1 | 5 |
| Laboratory Technician | 18 | 8 | 21 | 13 | 60 |
| Human Resources | 5 | 2 | 3 | 2 | 12 |
| Healthcare Representative | 2 | 2 | 1 | 4 | 9 |
| Total | 62 | 46 | 71 | 50 | 229 |

Attrition by SalarySlab



Attrition by Years At Company



Attrition by Job Role

