

Manual for

# vFolders 1.0

[Automatic icons](#)

[Custom icons and colors](#)


[Menu](#)

[Adding icons](#)

Thanks for purchasing!

You can upgrade to **vFolders 2** with a discount

If you have any questions or feedback, please reach out:

 [kubacho.lab@gmail.com](mailto:kubacho.lab@gmail.com)

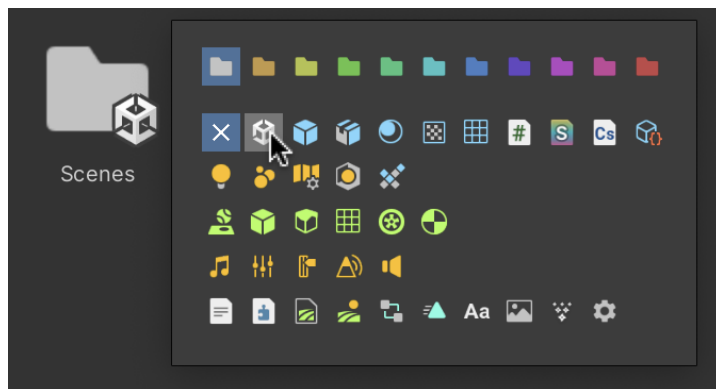
 [discord.gg/4dG9KsbspG](https://discord.gg/4dG9KsbspG)

## Automatic icons

If a folder contains assets of only one type, the icon of this asset type will be displayed on the folder

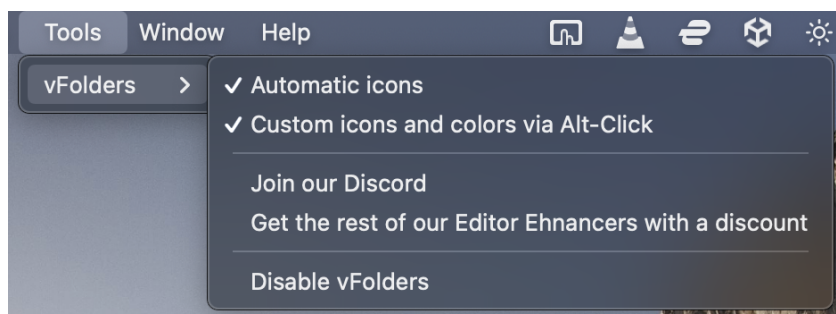
## Custom icons and colors

Alt-Click a folder to open the menu, click an icon or color to set it:



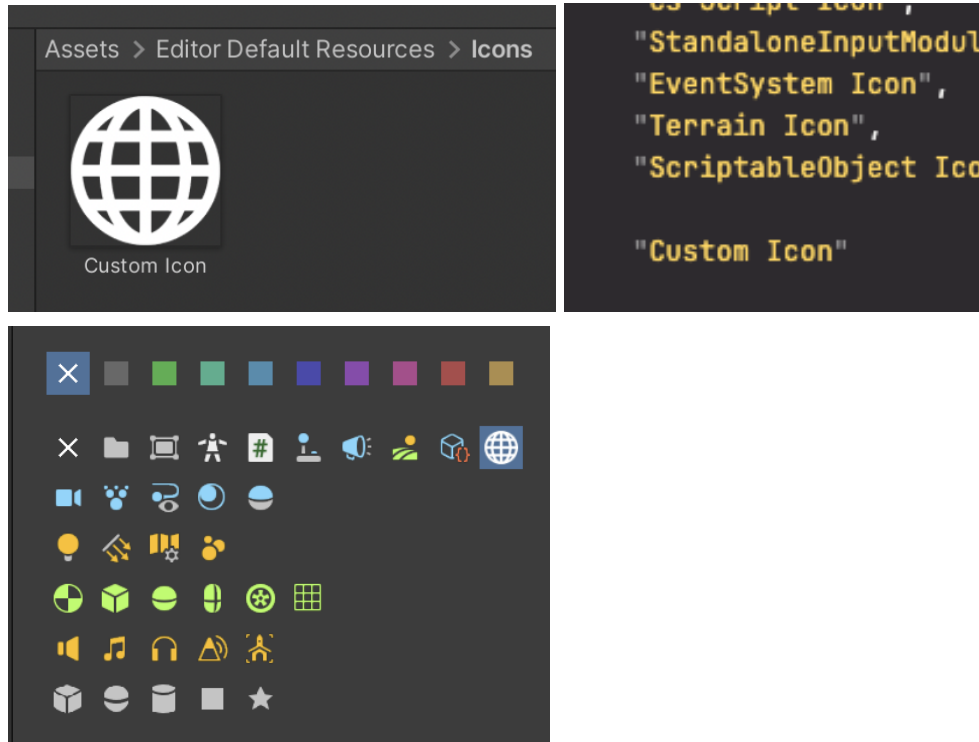
## Menu

You can disable vFolders or any of its features Tools/vFolders menu:



## Adding icons

You can add custom icons by putting them into Assets/Editor Default Resources/Icons folder and adding their names into the array in VFoldersIconEditor.cs at line 160:



If you'd like a simpler way of adding icons - consider upgrading to [vFolders 2](#), it has a simple interface for customizing icons and colors