



REFERRAL *Income*



10%
REFERRAL INCOME



10%
REFERRAL INCOME

YOU



10%
REFERRAL INCOME




10%
REFERRAL INCOME

**KUMITA NG 10% REFERRAL INCOME GALING
SA INVESTMENT O REINVESTMENT NG IYONG
DIRECT REFERRALS**

WWW.ELEVATEGLOBAL.APP

EST. SINCE 2023

NETWORK Income



KUMITA NG 1.5% PASSIVE REWARDS GALING SA INVESTMENTS AND REINVESTMENTS NG IYONG TEAM 2ND TO 4TH LEVEL AND 1% PASSIVE REWARDS GALING SA INVESTMENTS AND REINVESTMENTS NG IYONG TEAM 5TH LEVEL TO 10TH LEVEL.

W W W . E L E V A T E G L O B A L . A P P

EST. SINCE 2023



PAANO GUMAWA NG **BYBIT** ACCOUNT




STEP 1

I-INSTALL ANG BYBIT
APPLICATION SA **GOOGLE PLAY.**



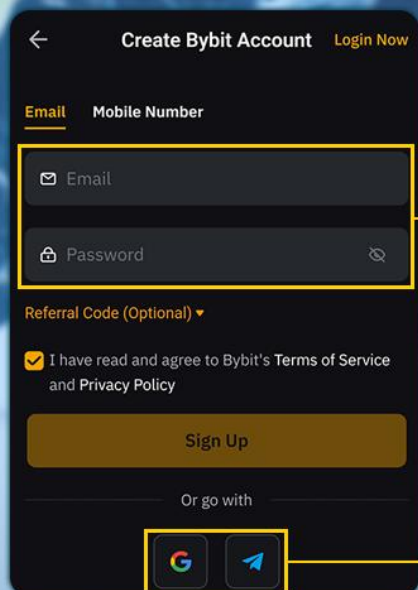
STEP 2

PAGKATAPOS I-DOWNLOAD ANG
APPLICATION I-CLICK ANG **OPEN.**



STEP 3

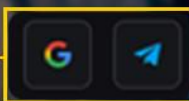
I-CLICK ANG **SIGN UP / LOG IN.**



STEP 4

SAGUTAN ANG MGA **DETALYE.**

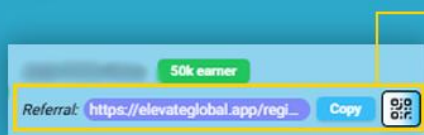
O I-CLICK ANG



PARA MAKAGAWA NG
ACCOUNT SA BYBIT.



PAANO MAG REGISTER NG **ACCOUNT**



STEP 1

Kumuha ng **REFERRAL LINK** sa Official Facebook Page or Official Members ni Elevate.

Register

First Name

Last Name

Username
 Check

Active Mobile Number

Active Email

Password

Repeat Password

Sponsor

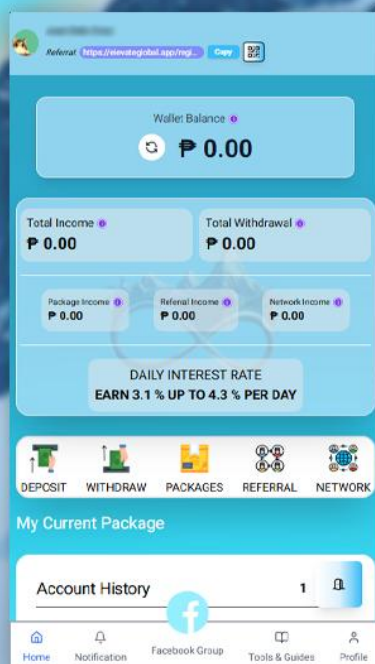
SIGN UP

STEP 2

SAGUTAN lahat ng DETALYE.

SIGURADUHING na pindutin ang **CHECK** sa username para malaman kung pwede yung username na gusto mo.

Pagkatapos sagutan lahat pwede mo na Pindutin ang **SIGN UP**.



STEP 3

Congratulations! Ito na ang iyong dashboard at pwede ka na mag deposit sa iyong account para makapagsimula ka na kumita dito sa elevate.



PAANO ICHECK ANG DASHBOARD



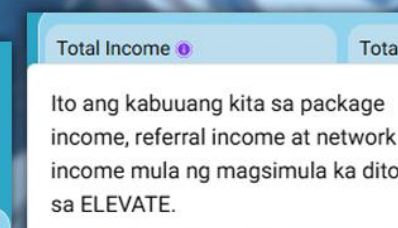
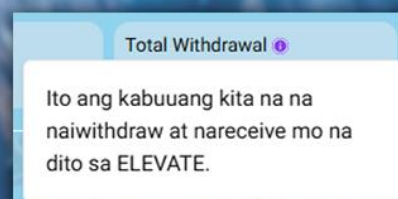
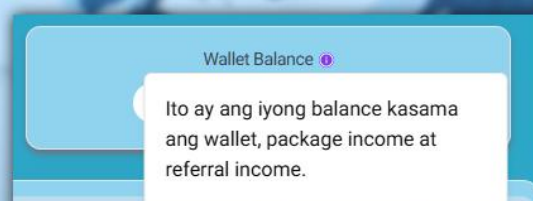
STEP 1

Pumunta sa iyong DASHBOARD.



STEP 2

Pindutin itong **ICON** para lumabas ang karagdagan na impormasyon.





PAANO MAGPASOK NG INVESTMENT CAPITAL

50k earner
Referral: <https://elevateglobal.app/regi...> Copy

Wallet Balance
₱ 0.00

Total Income
₱ 60,505.75

Total Withdrawal
₱ 9,450.00

Package Income
₱ 5,822.30

Referral Income
₱ 45,494.83

Network Income
₱ 9,188.62

DAILY INTEREST RATE
EARN 3.1 % UP TO 4.3 % PER DAY

DEPOSIT WITHDRAW PACKAGES REFERRAL NETWORK

My Current Package
PEAK PACKAGE
Date Aailed: Jan-23

Home Notification Facebook Group Tools & Guides Profile

STEP 1

Pumunta sa iyong **DASHBOARD**
at pindutin ang **DEPOSIT**.

Deposit

Select Bank Or E-Wallet
Select Bank Or E-Wallet

Account Name
Account Name

Account Number
Account Number

Amount
Ex. 300

Upload Receipt or Proof of Payment
STATUS: NO RECEIPT UPLOADED
CLICK HERE TO UPLOAD RECEIPT

SUBMIT

STEP 2

Pumili ng **MODE OF DEPOSIT** at
ilagay ang **AMOUNT** na gusto mo
i-deposit.

Siguraduhin na **I-UPLOAD** ang
RECEIPT o **PROOF OF PAYMENT**
bago pindutin and **SUBMIT**.

I-check ang **STATUS**

STATUS: NO RECEIPT UPLOADED

STATUS: RECEIPT UPLOADED SUCCESSFULLY

Pagkatapos i-upload ang
receipt pwede mo na pindutin
ang **SUBMIT**.

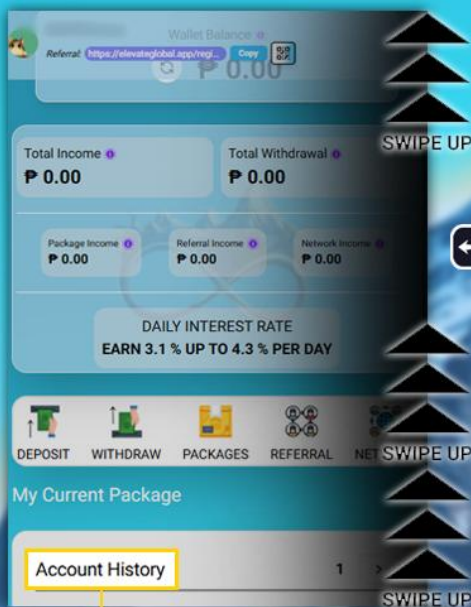


PAANO ICHECK ANG **PAY-IN**



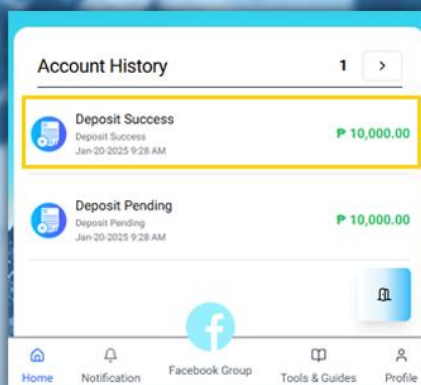
STEP 1

Pumunta sa iyang **DASHBOARD**.



STEP 2

I-swipe pataas hanggang sa makita ang **ACCOUNT HISTORY**.



STEP 3

I-check kung **PENDING** o **SUCCESS** ang nakalagay.

Once na **DEPOSIT SUCCESS** na ang nakalagay ibig sabihin ang iyang dineposit ay nasa account mo na sa **ELEVATE**.



PAANO MAG ACTIVATE NG PACKAGE

50k earner

Referral: <https://elevateglobal.app/reg...> Copy

Wallet Balance

₱ 0.00

Total Income ₱ 60,505.75

Total Withdrawal ₱ 9,450.00

Package Income ₱ 5,822.30

Referral Income ₱ 45,494.83

Network Income ₱ 9,188.62

DAILY INTEREST RATE
EARN 3.1 % UP TO 4.3 % PER DAY

DEPOSIT WITHDRAW PACKAGES REFERRAL NETWO

STEP 1

Pumunta sa iyong **DASHBOARD**
at pindutin ang **PACKAGES**.



STEP 2

Pumili sa package na ino-offer ng
ating company.

STARTER PACKAGE

- Earn 25% in just 8 Days.

PEAK PACKAGE

- Earn 65% in just 15 Days.

STARTER PACKAGE

EARN 25% IN JUST 8 DAYS

Balance: ₱ 10,000.00

Enter amount Max

Total Income after 7 days

0.00

STEP 3

Ilagay ang **AMOUNT** na iyong
dineposit sa iyong account at i-click
ang **SUBMIT**.



PAANO KUNIN ANG REFERRAL LINK



STEP 1

Pumunta sa iyong dashboard
at tingnan ang **UPPER PART**.



STEP 2

Pindutin ang **COPY** o ang **QR**
at pagkatapos ay pwede mo
na ito i-send sa mga gusto mo
tulungan kumita dito sa **ELEVATE**.



PAANO MAG WITHDRAW

50k owner
Referat: <https://elevateglobal.app/regi...> Copy

Wallet Balance
₱ 0.00

Total Income
₱ 60,505.75

Total Withdrawal
₱ 9,450.00

Package Income
₱ 5,822.30

Referral Income
₱ 45,494.83

Network Income
₱ 9,188.62

DAILY INTEREST RATE
EARN 3.1 % UP TO 4.3 % PER DAY

DEPOSIT WITHDRAW PACKAGES REFERRAL NETWORK

STEP 1

Pumunta sa iyong **DASHBOARD**
at pindutin ang **WITHDRAW**.

Withdraw

BANK

E-WALLET

STEP 2

Pumili kung **BANK** o **E-WALLET** ang
iyong **MODE OF WITHDRAWAL**.

Withdraw

Your Available Balance: ₱650.00

Select Bank

Account Name

Account Number

Active Email (Optional)

Active Email

Cellphone Number (Optional)

Cellphone Number

Amount

Enter amount

MAX

Total Net

0.00

STEP 3

Piliin ang iyong **BANK** o **E-WALLET**
na gamit at sagutan ang mga
IMPORTANTENG DETALYE.

Pagtapos sagutan
pwede mo na pindutin ang
CONFIRM WITHDRAWAL.

Total Net

0.00

10% FEE FOR EVERY WITHDRAWAL REQUEST

COMPUTATION

5% TAX
1% ADMIN FEE
2% FOR COMPANY DEVELOPMENT AND
INNOVATION
2% CHARITY AND MEDICAL ASSISTANCE

CONFIRM WITHDRAWAL

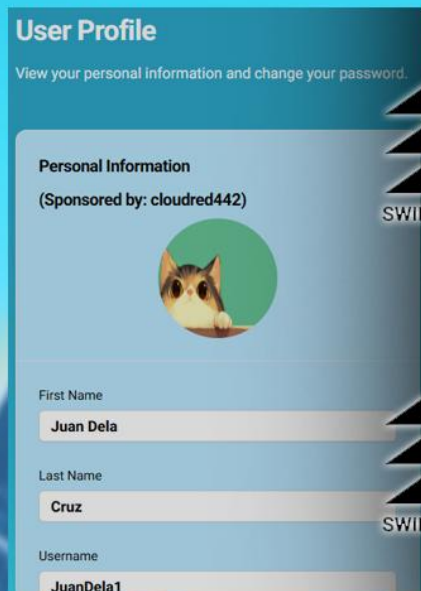


PAANO PALITAN ANG PASSWORD



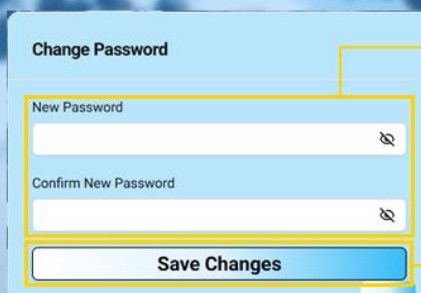
STEP 1

Pumunta sa iyong **DASHBOARD**
at pindutin ang **PROFILE**.



STEP 2

I-swipe up hanggang sa makita ang
CHANGE PASSWORD.

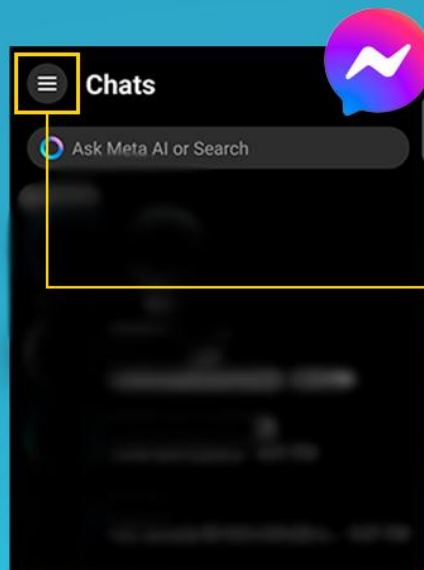


STEP 3

Sagutan ang mga **DETALYE** at
pagkatapos ay pindutin ang
SAVE CHANGES.

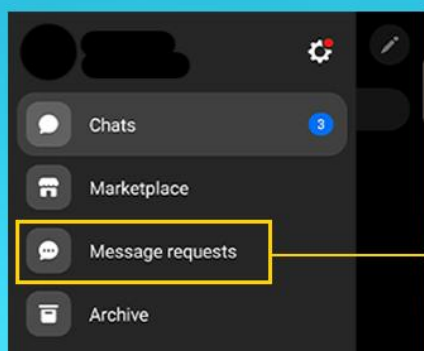


PAANO PUMUNTA SA **MESSAGE REQUEST**



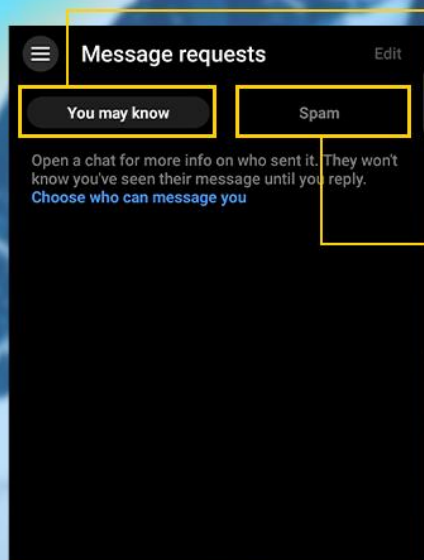
STEP 1

I-open ang iyong **MESSENGER** at
pindutin ang **3 BAR SA TOP LEFT.**



STEP 2

Pindutin ang **MESSAGE REQUEST.**



STEP 3

I-check ang **YOU MAY KNOW**
at **SPAM.**