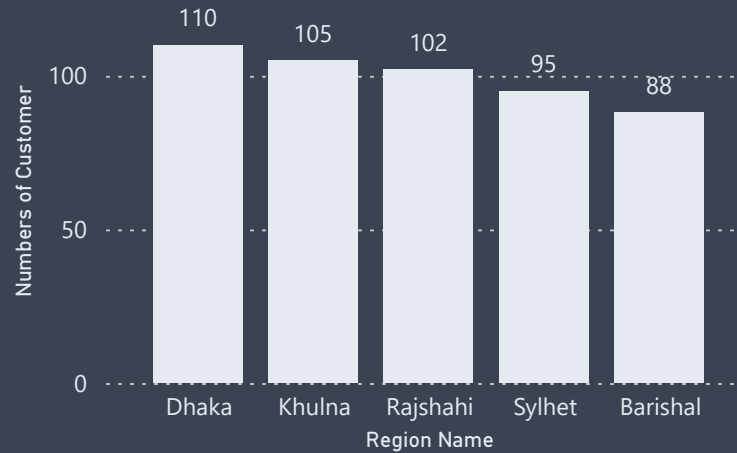


Online Banking Analysis Dashboard

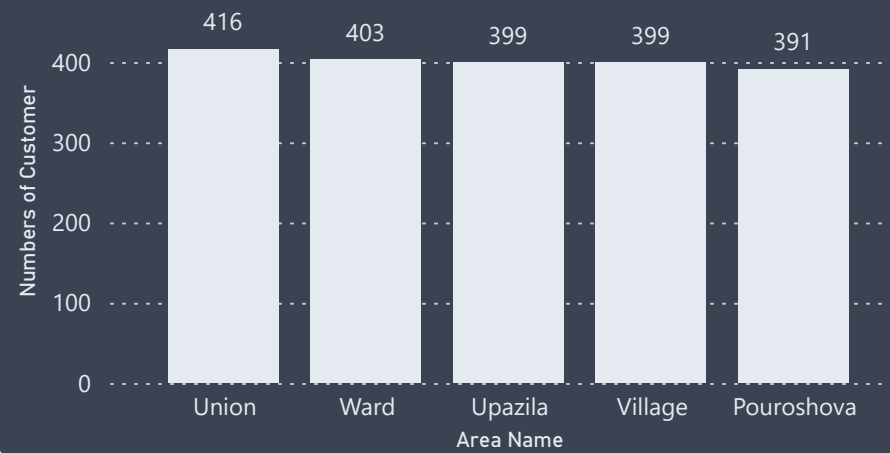
Numbers of
Unique
Customer

500
Customers

Numbers of Unique Customer from each Region



Numbers of Unique Customer from each Area



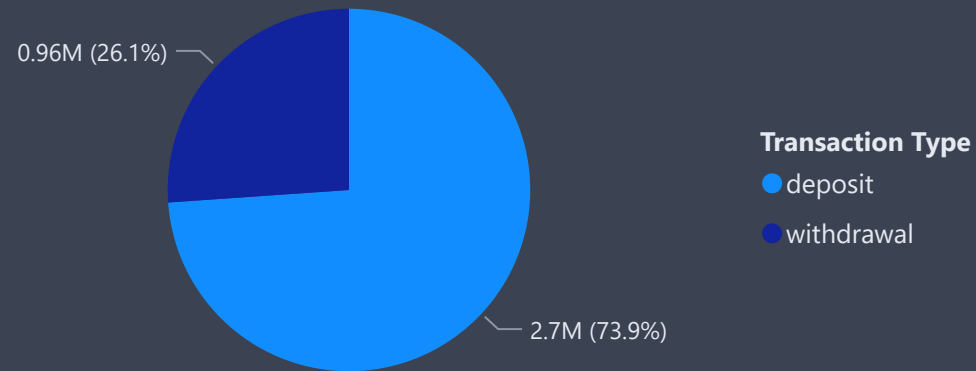
Filter Region

All

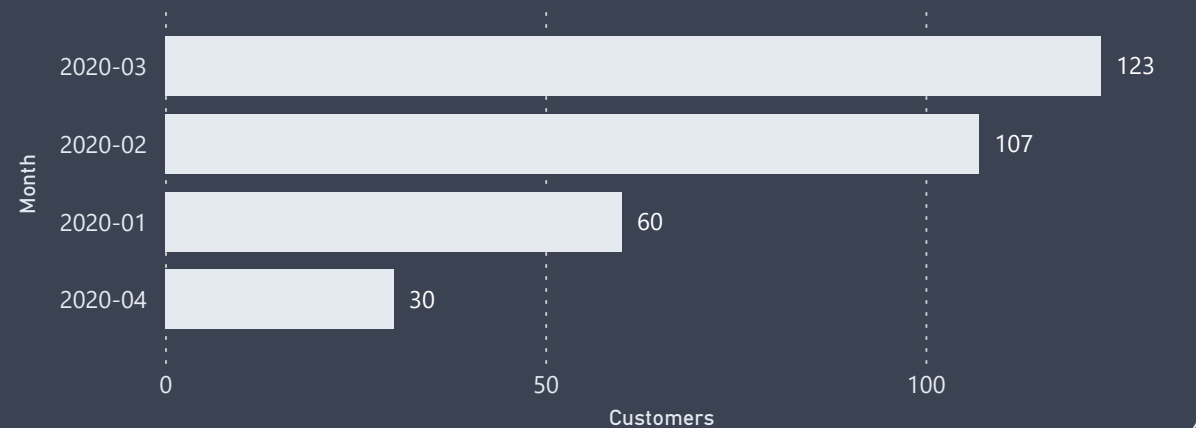
Filter Area

All

Total Amount of each Transaction

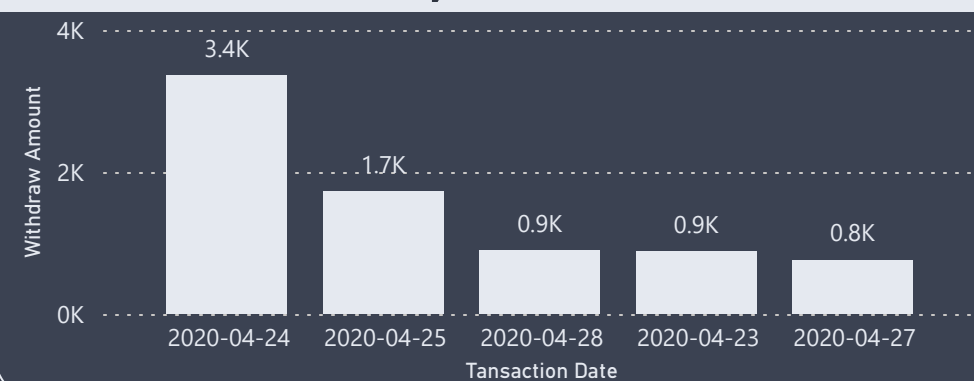


Customers - Who make more than 1 Deposit and 1 Withdraw in a Single Month



Online Banking Analysis Dashboard

Latest 5 days Withdraw Amount



Latest 5 days Total Withdraw Amount

7.62K

Total Withdraw Amount

Filter Lastest 5 Days

Tansaction Date

- ☐ Select all
- ☐ 2020-04-23
- ☐ 2020-04-24
- ☐ 2020-04-25
- ☐ 2020-04-27
- ☐ 2020-04-28

Filter All
Customer ID

Custom...

- ☐ Select all
- ☐ 1
- ☐ 2
- ☐ 3
- ☐ 4
- ☐ 5
- ☐ 6
- ☐ 7

Filter Month

Month

- ☐ Select all
- ☐ 2020-01
- ☐ 2020-02
- ☐ 2020-03
- ☐ 2020-04

Closing balance of Each Customer

Customer Id	Closing Balance
482	36.00
207	76.00
111	99.00
70	108.00
159	171.00
436	180.00
286	183.00
117	252.00
399	281.00
75	294.00
12	295.00
Total	1,748,702.00

Closing balance of Each Customer at the end of the Month

Month	Customer Id	Closing Balance
2020-02	323	-8,203.00
2020-02	346	-4,968.00
2020-02	242	-3,605.00
2020-02	458	-3,368.00
2020-04	26	-3,248.00
2020-02	207	-3,186.00
2020-02	447	-3,154.00
2020-02	71	-2,801.00
2020-03	367	-2,634.00
2020-03	447	-2,331.00
2020-03	341	-2,260.00
Total		1,748,702.00

Online Banking Analysis Dashboard

Filter Week

week, week

☐ Select all

☒ 1.00

☒ 2.00

☒ 3.00

☒ 4.00

☒ 5.00

☒ 6.00

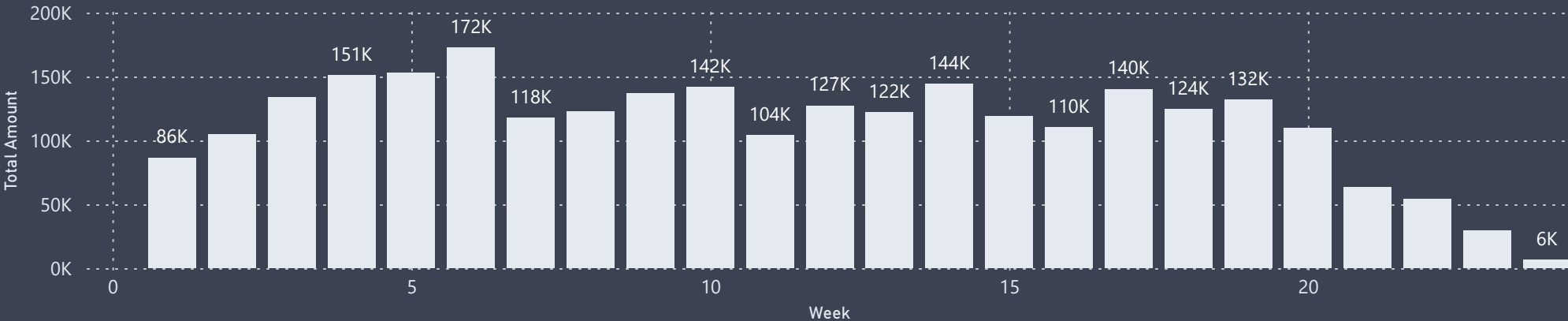
Range Of Week

week

1.00

24.00

Total Amount by Week



Difference Between Next Week

