

# Sales Dashboard

Years

2011

Countries

Australia

Categories

Accessories

Sub-categories

Bike Racks

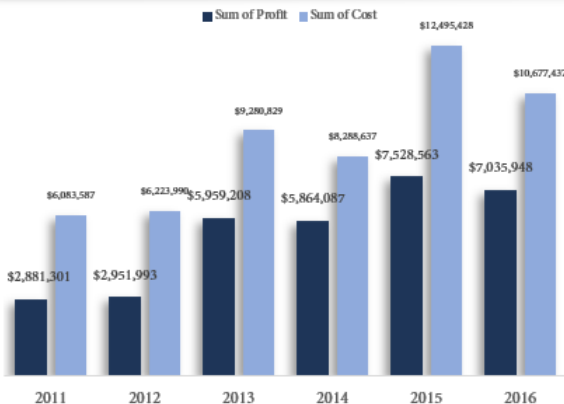
Revenue

\$85,271,008

Revenue per year



Profits and cost per year



Profit

\$32,221,100

Profit percentage by each category



Accessories



Bikes

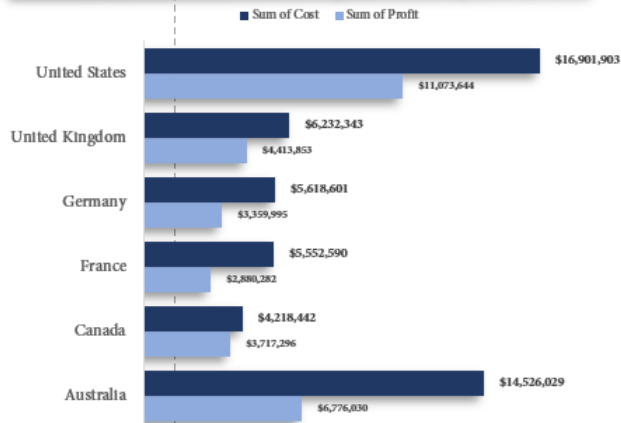


Clothing

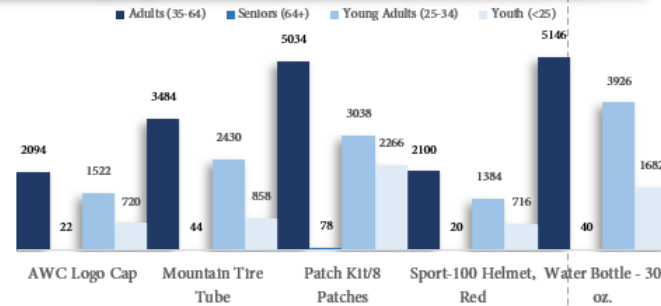
Cost

\$53,049,908

Profit and cost per country



Top 5 purchased products by customers age



Top 5 Profitable Products by year

