

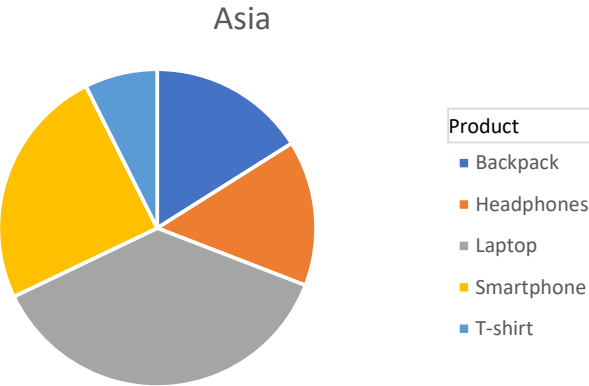
product,region and sales data

Product	Region	Sales
Laptop	North America	5000
Smartphone	Europe	3500
Headphones	Asia	1200
T-shirt	Europe	800
Backpack	North America	2500
Smartphone	North America	4000
Laptop	Europe	4500
T-shirt	Asia	600
Headphones	North America	1500
Backpack	Europe	1800
Smartphone	Asia	2000
Laptop	Asia	3000
T-shirt	Europe	900
Backpack	Asia	1300
Smartphone	Europe	2800

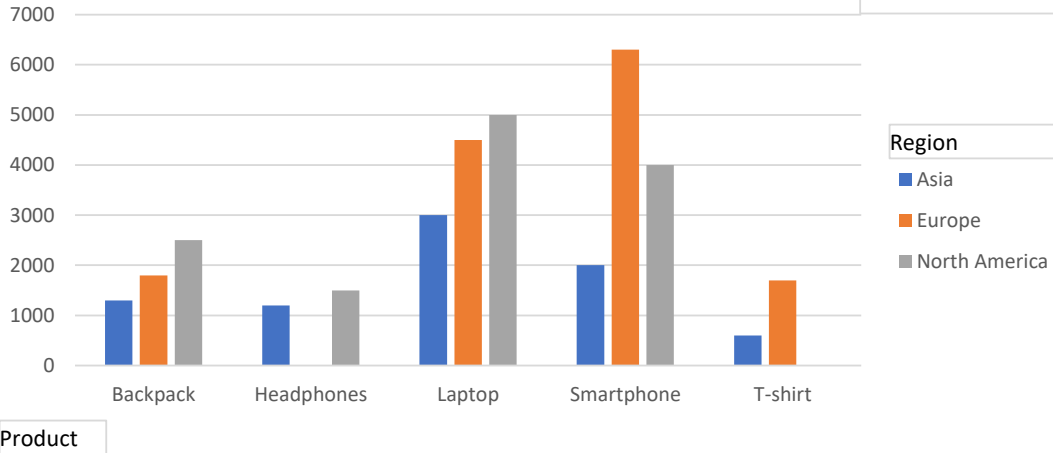
sum of sales

Sum of Sales Column Labels				
Row Label	Asia	Europe	North America	Grand Total
Backpack	1300	1800	2500	5600
Headphones	1200		1500	2700
Laptop	3000	4500	5000	12500
Smartphone	2000	6300	4000	12300
T-shirt	600	1700		2300
Grand Tot:	8100	14300	13000	35400

Sum of Sales

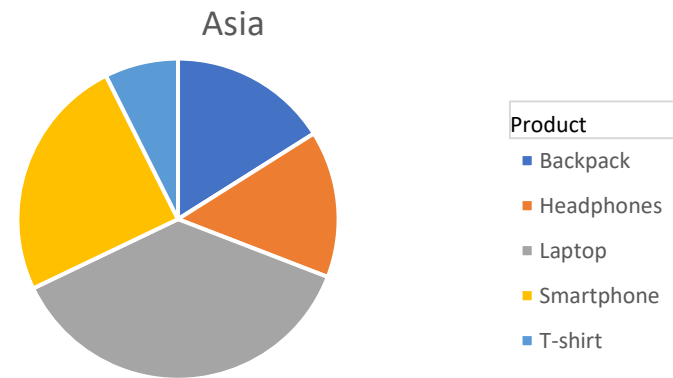


Sum of Sales



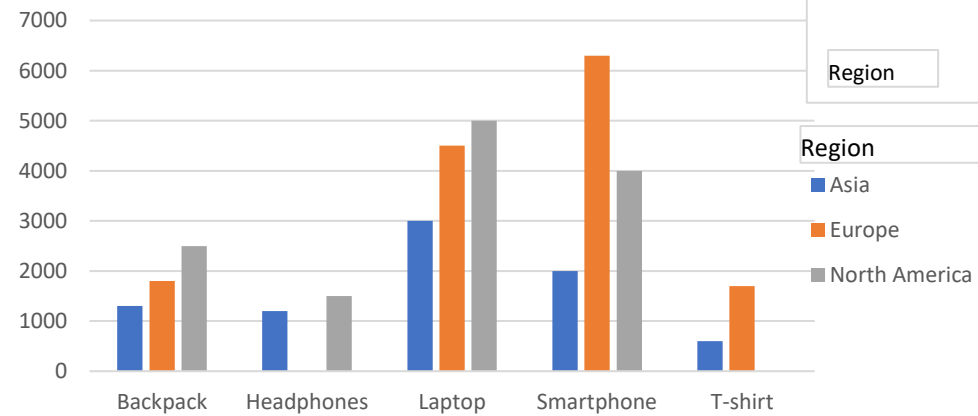
# SALES DATA ANALYSIS

Sum of Sales



Region

Sum of Sales



Product

Product

Backpack  
Headphones  
Laptop  
Smartphone  
T-shirt

Sales

600  
800  
900  
1200  
1300  
1500  
1800

Region

Asia  
Europe  
North America