

Bank Loan Report | Summary



Summary

Overview

Details

State :

All

Grade :

All

Purpose:

All

Total Loan Applications

38.6K

MTD 4.3K
MOM 6.9%

Total Funded Amount

\$435.8M

MTD \$54.0M
MOM 13.0%

Total Amount Received

\$473.1M

MTD \$58.1M
MOM 15.8%

Average Interest Rate

12.0%

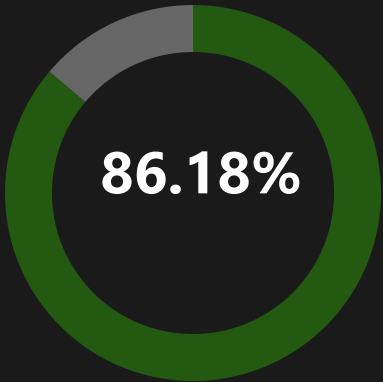
MTD 12.4%
MOM 3.5%

Average DTI

13.3%

MTD 13.7%
MOM 2.7%

GOOD LOAN ISSUED



Good Loan Application

33.24K

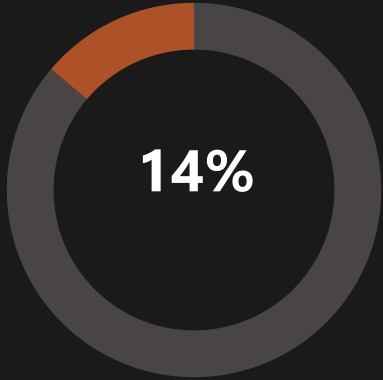
Good Loan Funded Amount

\$370.22M

Good Loan Amount Received

\$435.79M

BAD LOAN ISSUED



Bad Loan Application

5.33K

Bad Loan Funded Amount

\$65.53M

Bad Loan Amount Received

\$37.28M

LOAN STATUS

Loan Status	Total Applications	Total Funded Amount	Total Amount Received	MTD Funded Amount	MTD Amount Received	Average Int Rate	Average DTI
Fully Paid	32145	\$351,358,350	\$411,586,256	\$41,302,025	\$47,815,851	11.6%	13.17%
Charged Off	5333	\$65,532,225	\$37,284,763	\$8,732,775	\$5,324,211	13.9%	14.00%
Current	1098	\$18,866,500	\$24,199,914	\$3,946,625	\$4,934,318	15.1%	14.72%
Grand Total	38576	\$435,757,075	\$473,070,933	\$53,981,425	\$58,074,380	12.0%	13.33%

Bank Loan Report | Overview



Summary

Overview

Details

Select Measure:

Total Applications

State :

All

Grade :

All

Purpose:

All

Total Loan Applications

38.6K

MTD 4.3K
MOM 6.9%

Total Funded Amount

\$435.8M

MTD \$54.0M
MOM 13.0%

Total Amount Received

\$473.1M

MTD \$58.1M
MOM 15.8%

Average Interest Rate

12.0%

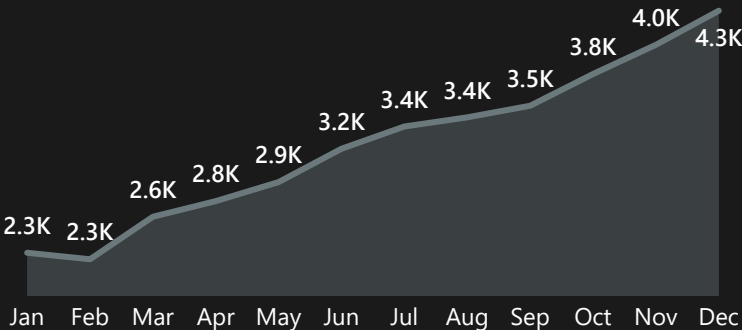
MTD 12.4%
MOM 3.5%

Average DTI

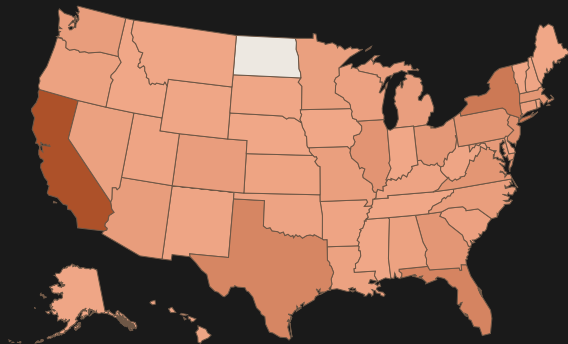
13.3%

MTD 13.7%
MOM 2.7%

Total Applications by Month

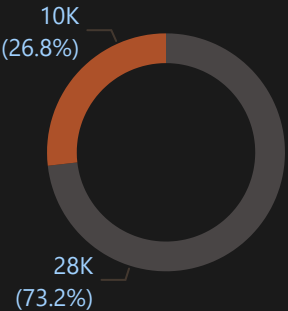


Total Applications by State

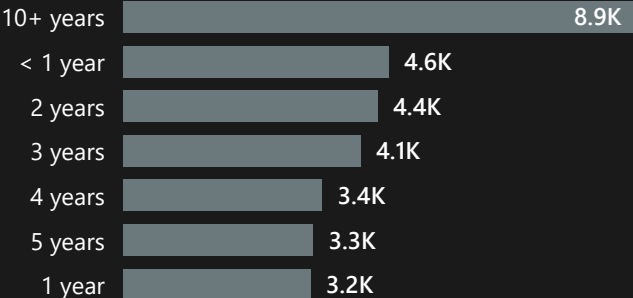


Total Applications by Term

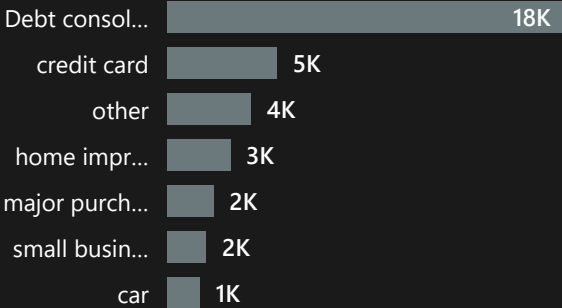
36 months 60 months




Total Applications by Employee Length



Total Applications by Purpose



Total Applications by Home ownership



Bank Loan Report | Details



Summary

Overview

Details

Good Loan vs Bad Loan :

All

Grade :

All

Purpose:

All

Total Loan Applications

38.6K

MTD 4.3K
MOM 6.9%

Total Funded Amount

\$435.8M

MTD \$54.0M
MOM 13.0%

Total Amount Received

\$473.1M

MTD \$58.1M
MOM 15.8%

Average Interest Rate

12.0%

MTD 12.4%
MOM 3.5%

Average DTI

13.3%

MTD 13.7%
MOM 2.7%

id	Purpose	State	Home Ownership	Grade	Issue date	Funded Amount	Int Rate	installment	Amount Received
565172	major purchase	New Jersey	OWN	A	10 Aug 2021	\$3,250	0.07	100	\$3,353
577254	moving	New York	MORTGAGE	A	10 Sep 2021	\$3,250	0.07	100	\$3,600
1003720	other	Florida	RENT	D	11 Nov 2021	\$4,000	0.17	100	\$827
1047143	Debt consolidation	Nevada	MORTGAGE	D	11 Dec 2021	\$3,975	0.18	100.04	\$5,281
292850	credit card	California	RENT	C	8 Mar 2021	\$3,000	0.12	100.06	\$3,602
350554	major purchase	Florida	RENT	C	8 Jul 2021	\$3,000	0.12	100.06	\$1,569
743029	major purchase	Ohio	MORTGAGE	B	11 May 2021	\$4,500	0.12	100.08	\$6,005
827814	car	New Jersey	RENT	B	11 Jul 2021	\$3,075	0.11	100.08	\$3,337
478345	credit card	Texas	MORTGAGE	A	10 Feb 2021	\$3,200	0.08	100.1	\$3,604
495685	credit card	Virginia	MORTGAGE	A	10 Mar 2021	\$3,200	0.08	100.1	\$3,604
500663	major purchase	California	RENT	A	10 Apr 2021	\$3,200	0.08	100.1	\$3,602
577437	other	Virginia	OWN	A	10 Sep 2021	\$3,200	0.08	100.1	\$3,604
592608	major purchase	Kentucky	RENT	A	10 Oct 2021	\$3,200	0.08	100.1	\$3,604
840643	car	Kentucky	MORTGAGE	A	11 Aug 2021	\$5,000	0.07	100.17	\$5,987
515929	car	Washington	MORTGAGE	A	10 May 2021	\$5,000	0.08	100.22	\$5,692
601926	other	California	RENT	A	10 Oct 2021	\$3,250	0.07	100.22	\$3,608
879378	other	Michigan	MORTGAGE	B	11 Sep 2021	\$3,000	0.12	100.25	\$3,301
960493	credit card	New York	RENT	B	11 Oct 2021	\$3,000	0.12	100.25	\$3,477