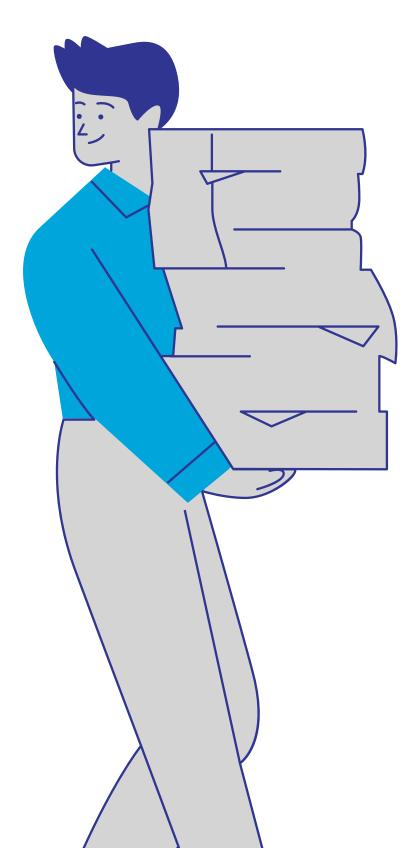


Project Update

Let's talk about where we are in the TDRS/TDP

Project at OFA!







- 1 What Is The Goal
- 2 Where We've Been
- 3 Where We're Going
- 4 How You Can Help
- 5 Q & A




Who we are

Jennifer, Miles, and Dmitri make up the research and design team working with OFA.

The goal here is to keep you updated on the project to help ensure your input and feedback continue to impact it and make this new data portal the best that it it can be.



Jennifer



Miles



Dmitri



Thank you!

We at Raft consider it a privilege to collaborate with you on the upgrade of the current TANF Data Reporting System (TDRS) to the new TANF Data Portal (TDP).

You are heroes to us and we love helping you!



OFA will build a new, secure, web-based data reporting system to improve the federal reporting experience for TANF grantees and federal staff. The new system will allow grantees to easily submit accurate data and be confident that they have fulfilled their reporting requirements. This will reduce the burden on all users, improve data quality, better inform policy and programs, and ultimately help low-income families.



The project has recently received its Authority
To Operate (ATO) from ACF's Chief Information
Officer, which allows us to continue the process
of delivering this new system to you.

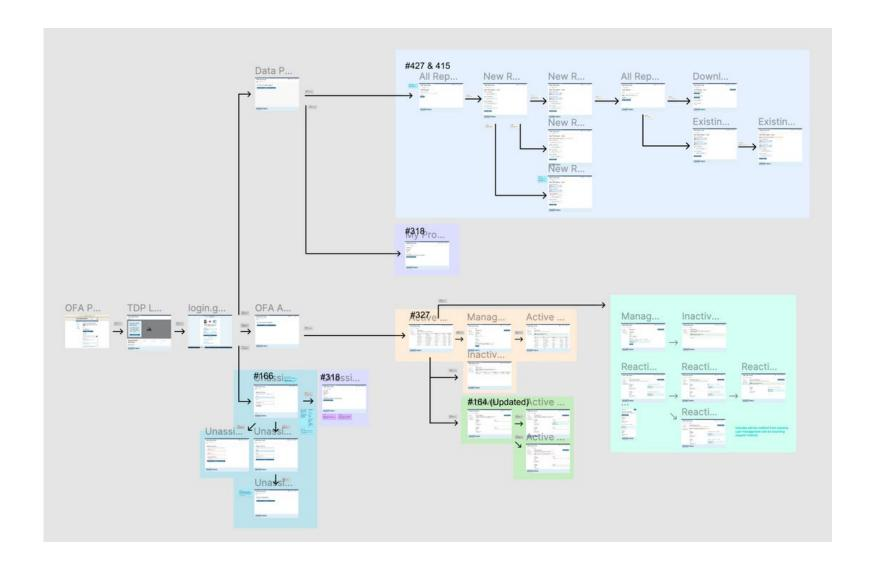


We've gotten the opportunity to talk to some of you over the past few months and it has been invaluable to our design process and broadly ensuring that this new portal works well for you!





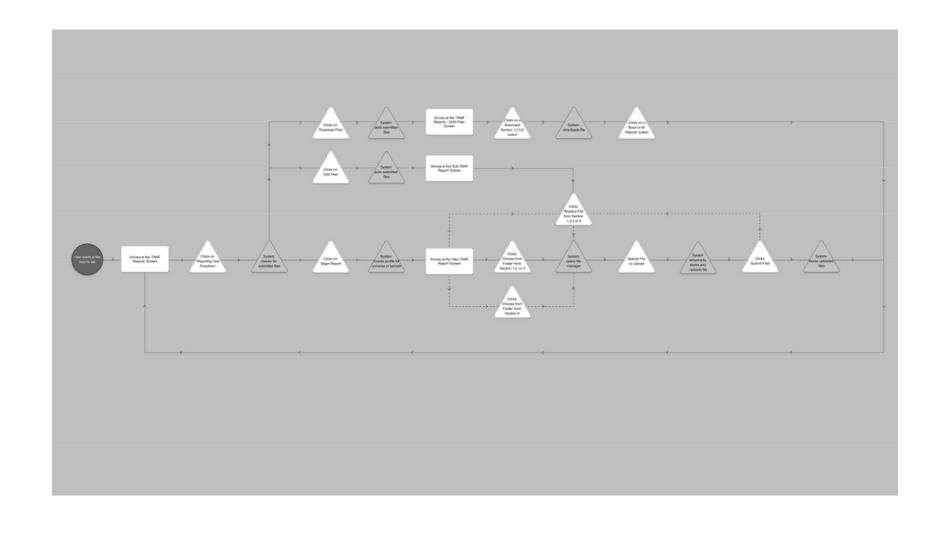
Your feedback has a direct impact on the design of the new system and our iterations of designs that will build up to the first release of TDP.






2 Where We've Been

The first step in our design process is to identify a user's need and map how we might address it using user flow diagrams which display the paths a user might take when using the system.





Each flow gives us something we can bring to you to validate or refine. Once validated, they also act as an outline for illustrating what each step of the process could look like in the system.





From there we can create interactive prototypes that simulate what the new system will be like to interact with. We use these both to further evaluate ideas to make sure they work for you and to hand off to developers to be built.

	All Reports - Base			New Report - Uploa			New Report - Secti			New Report - Secti	
Total Control	National Section 1	S Levi Sagar Sagaran Sagar Sag	SPECIFF NOTES	TAN Cola Files	Therefore the same of the same		TANG Data Princi	Section for	The second secon	Taxe floar from	1000 m
	COLUMN COLUMN STATE OF THE STAT			Name - Marine Management - Marine - Management - Manageme			Marin State of the Control of the Co	2000 maar		The second secon	2000
	The management received in the state of the common or control below to the common or control below to the common of the control below to the control below t			COLUMN CONTRACTOR COLUMN COLUMN CONTRACTOR COLUMN COLUMN CONTRACTOR COLUMN			The second secon				
	for Test STT users										
variation	101 1031 011 03013			testant							
	All Reports - Base	D		New Report - Uploa	•						
	GENERAL THREES			Transmission Co.							



In the coming weeks, we will be exploring how we can ensure the early releases of TDP will be impactful and helpful in your work when it comes to receiving prompt and helpful feedback about the data you submit.





We'll be reaching out about opportunities for you to test out elements of the new system and for us to gather your feedback.

4 How You Can Help



We'd love to hear from you about:

- Any questions you might have
- Your thoughts on how TDP could best help you
- Interest in being a part of upcoming research sessions



Please feel free to reach out to Miles at:

mreiter@goraft.tech