

Sales

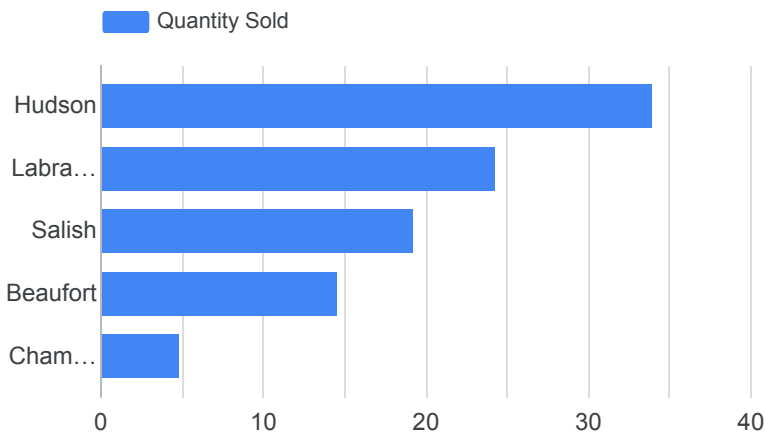
Profit

Profit
\$78.4M

Quantity Sold

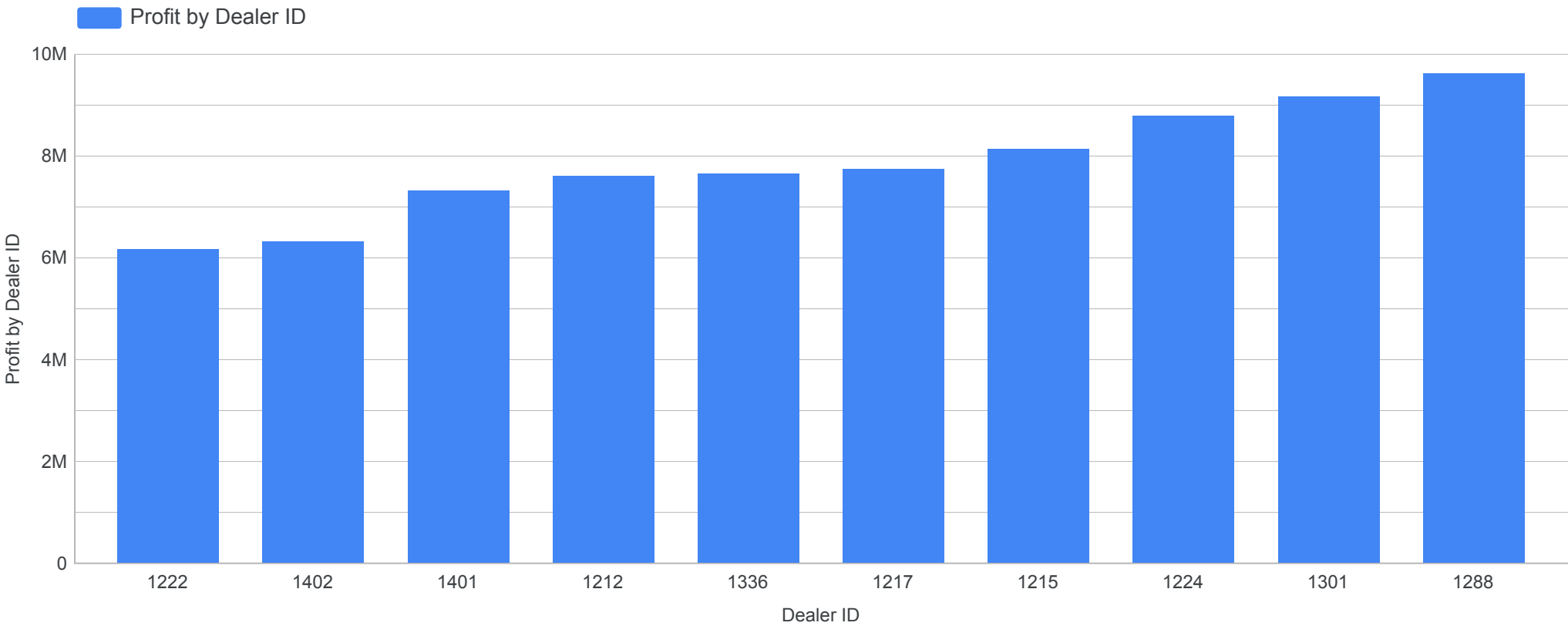
Quantity Sold
58,118

Quantity Sold by Model



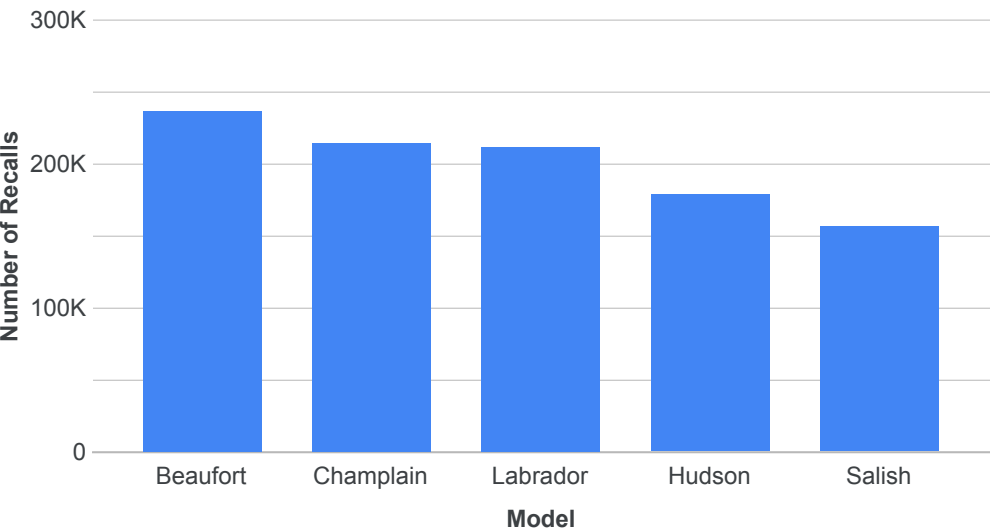
Average Quantity Sold
19.37

Profit by Dealer ID by Dealer ID




Service

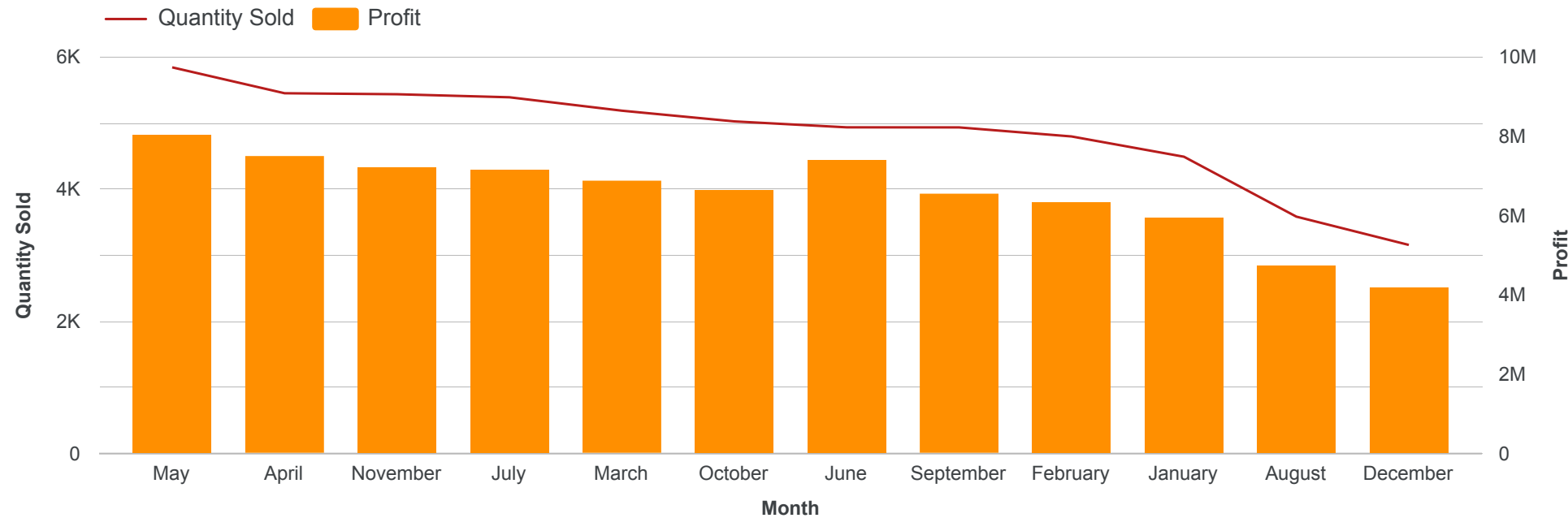
Number of Recalls by Model



Customer Sentiment



Quantity Sold and Profit by Month



Number of Recalls by Model and Affected System

Model / Recalls					
System_Affected	Beaufort	Champlain	Labrador	Hudson	Salish
Airbag	52,495	9,866	32,204	33,051	21,230
Suspension	31,375	60,940	15,529	4,476	
Seats And Restraints	3,396	44,398	13,190	20,881	14,208
Engine	20,780	7,672	30,106	26,755	3,300
Tires		20,863	30,257	11,213	17,339
Other	24,394	14,346		34,708	3,583
Powertrain	16,244	21,385		14,973	20,835
Visual System	18,407	18,078	16,793	17,118	
Lights And Instruments	23,892		5,610		27,446
Structure			24,957		29,007
Steering		12,482	13,846	3,666	19,066
Fuel Supply	11,593	4,048	18,356	8,577	
Electrical	13,874		10,457	2,932	
Brakes	19,875				