

JEB - Functional Specification

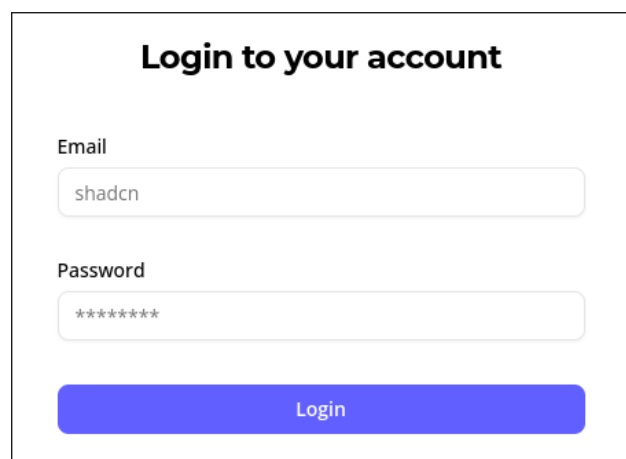
As as startup

A startup will need to register or log in on our website in order to access its customizable account.

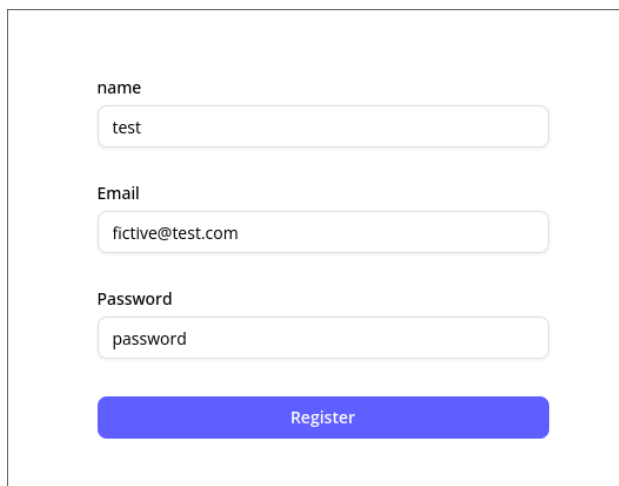


A rectangular container with a thin black border. Inside, on the left, is the text "Sign in". To its right is a rounded rectangular button with a purple border and the text "Get Started" in purple.

For **login**, by clicking on “**Sign in**” only the email and password will be required. If the credentials are recognized and validated by our database, the user will be redirected to the startup’s profile.



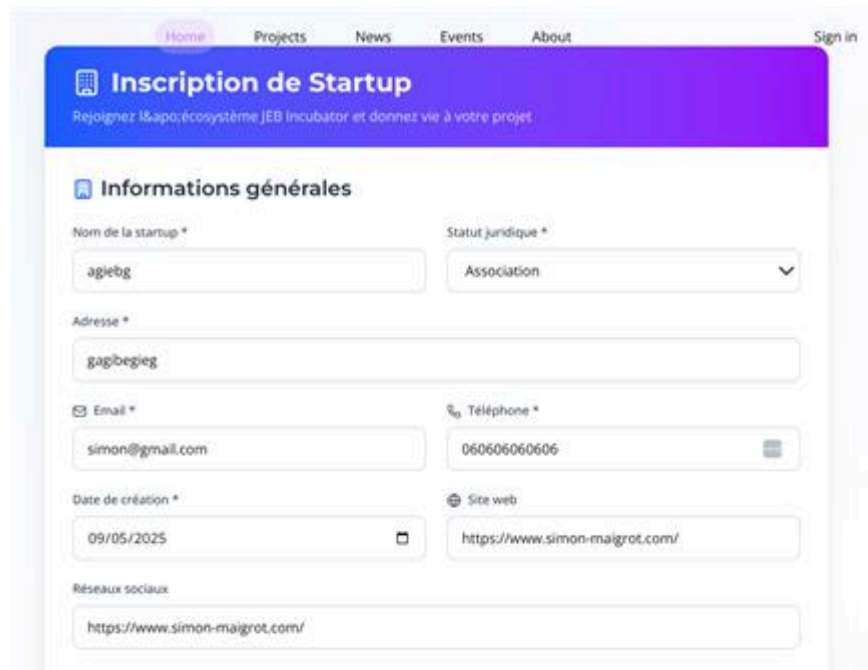
A rectangular form with a thin black border. At the top, centered, is the title "Login to your account". Below it are two input fields: "Email" with the value "shadcn" and "Password" with masked characters "*****". At the bottom is a solid blue button with the text "Login".



A rectangular form with a thin black border. It contains three input fields: "name" with the value "test", "Email" with the value "fictive@test.com", and "Password" with the value "password". At the bottom is a solid blue button with the text "Register".

For **registration** (by clicking on “**Get Started**”), a name, an email, and a password will be requested before being redirected to the startup profile setup. On this page, the user will be able to provide the startup’s legal status, address, email, phone number, date of creation, description, website URL, social media URLs, needs, sector, stage of maturity, as well as the founders. Founders will receive an invitation to enter their email address in order to be added as part of the startup’s leadership in our database.

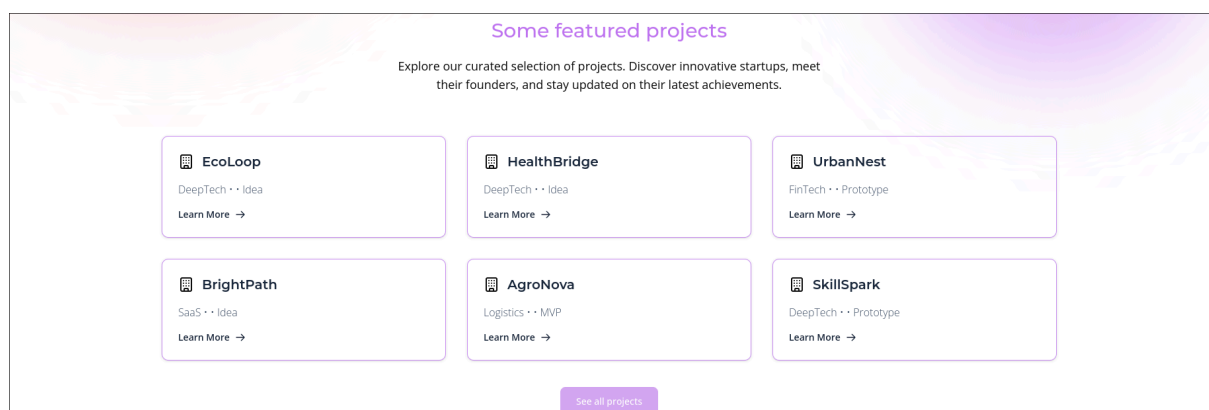
For **profile customization**, the user must access the profile before making any modifications. By clicking the “**Edit Profile**” button, the user can update all of their information.

A screenshot of a web form titled "Inscription de Startup" (Startup Registration). The form is part of a website with a navigation bar containing "Home", "Projects", "News", "Events", "About", and "Sign in". The form itself has a purple header with the title and a subtitle: "Rejoignez l'écosystème JEB Incubator et donnez vie à votre projet". Below the header, the form is divided into sections. The first section, "Informations générales", contains several input fields: "Nom de la startup *" (filled with "agiebg"), "Statut juridique *" (a dropdown menu showing "Association"), "Adresse *" (filled with "gagibegieg"), "Email *" (filled with "simon@gmail.com"), "Téléphone *" (filled with "0606060606"), "Date de création *" (filled with "09/05/2025"), "Site web" (filled with "https://www.simon-maigrot.com/"), and "Réseaux sociaux" (filled with "https://www.simon-maigrot.com/").

A messaging system is also available through the **chat bubble**. Initially minimized, it can be expanded when clicked, displaying all conversations.

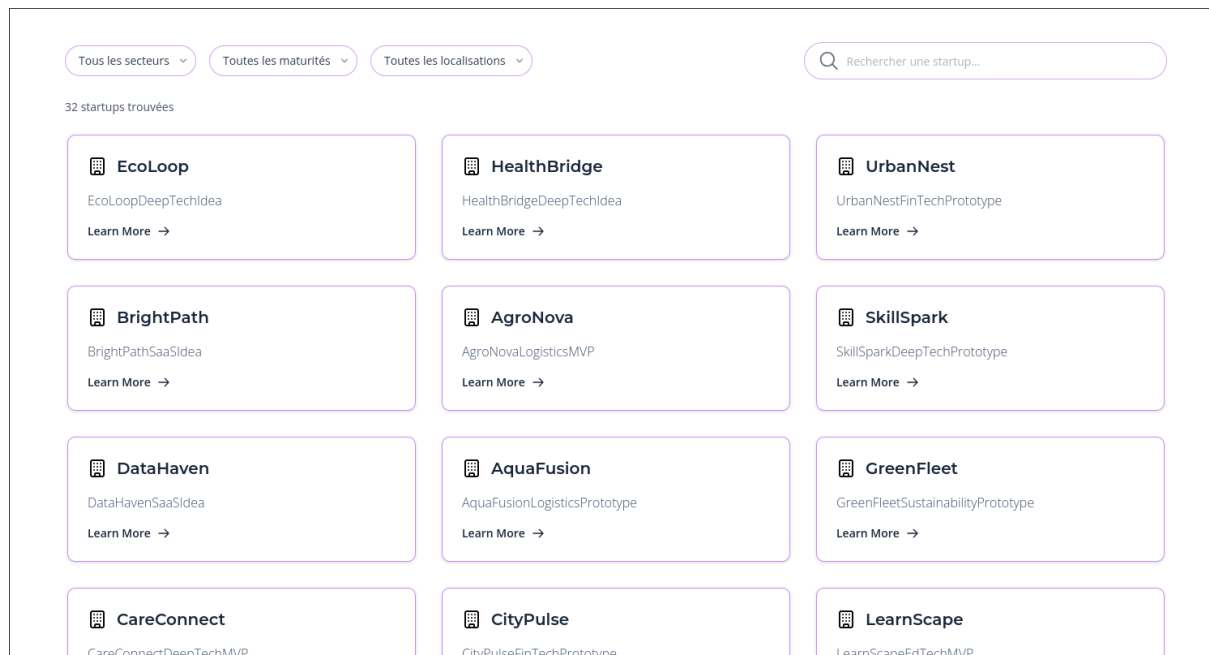
As an investor

In our view, an investor deserves to find the startup that best aligns with their **philosophy**. Therefore, they need a **precise** search tool, with **customizable** and **varied filters**, as well as access to the **contacts** of the startup in question. From the homepage, we offer a curated **catalog** of startups featuring those with the most interactions.



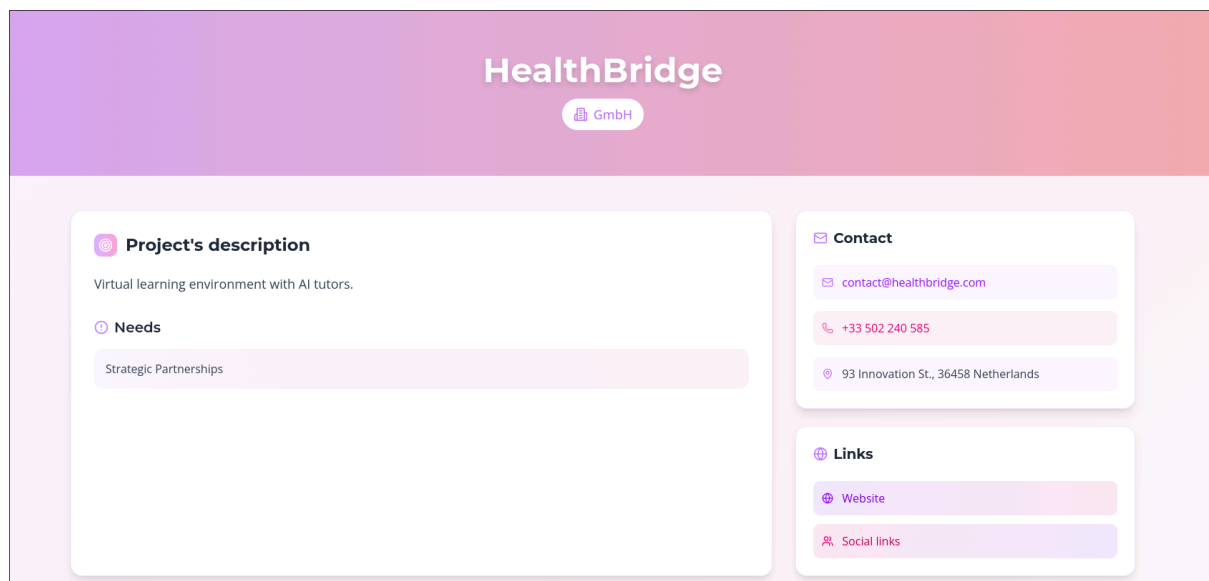
Curated catalog

But we also provide the same catalog in its most comprehensive version, accompanied by a **search bar**. This catalog can be filtered by **sector**, **maturity**, or **location**.



Full catalog with filters

By clicking on the **startup cards**, they will access a personalized page containing a description, contact information, social media links, and other relevant data.



Startup's page

As an admin

Finally, regarding the administration section. An administrator will necessarily be implemented manually. The administrator will have access to the admin platform, where they will find the list of users, with the ability to delete them if needed. They will also be able to add projects or be able to access the messagery of users.