

Financial Expense Optimization

Problem Statement

A mid-size enterprise tracks expenses across departments such as HR, IT, Finance, and Operations. Despite stable revenue, operational costs are rising, causing profit margins to shrink.

Finance leadership wants better visibility into:

- Department-wise expense distribution
- Monthly spending patterns
- Expense categories contributing to overspending

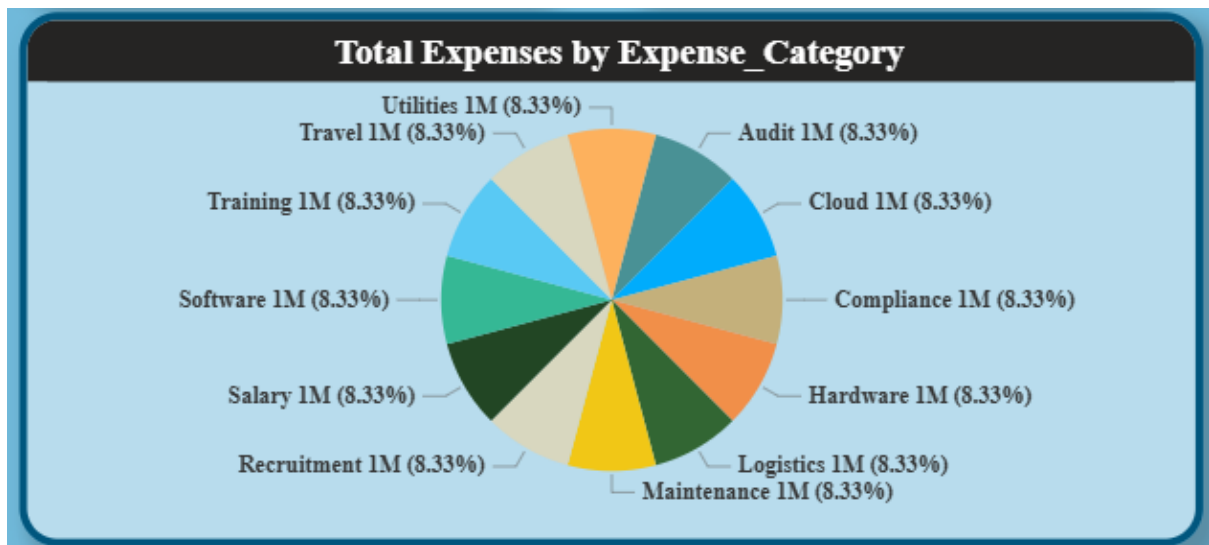
Your role is to prepare a financial monitoring dashboard that helps management:

- Control unnecessary expenses
- Detect cost overruns early
- Support budgeting decisions

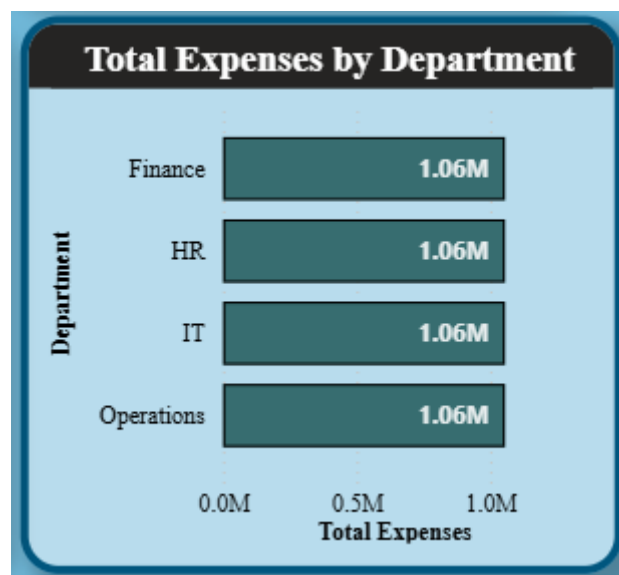
Questions:

- Identify missing or inconsistent expense data.
- Which departments incur the highest total expenses?
- Analyze expense distribution across expense types.
- How do monthly expenses trend over time?
- Create DAX measures for Total Expenses and Monthly Average Expense.
- Compare actual expenses against budget using visuals.
- Identify departments exceeding budget limits.
- Design a financial monitoring dashboard.
- What cost-control actions can be recommended?

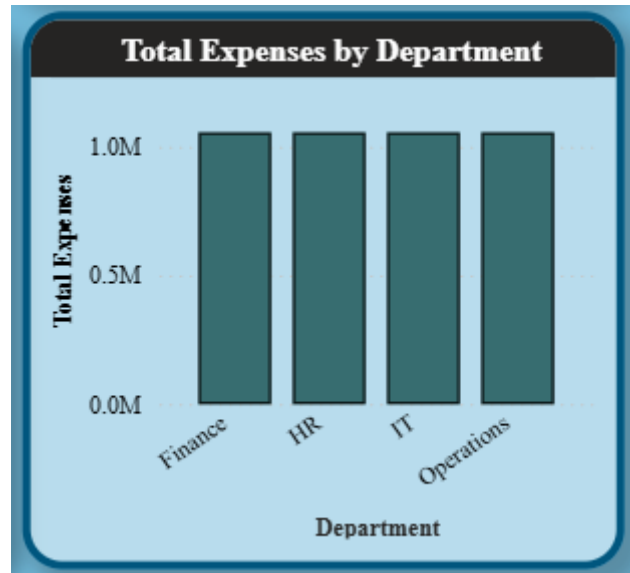
Total Expenses by Expense Category



Total Expense by Department



Total Expense by Department



Expense Table

Total Expenses	Total Budget	Budget Variance	Budget Utilization %	Department
1055000	1035000	20000	101.93	Finance
1055000	1035000	20000	101.93	HR
1055000	1035000	20000	101.93	IT
1055000	1035000	20000	101.93	Operations
1055000	1035000	20000	101.93	

Final Project

